

Card Visualization

Total Units Sold

1.13M

Sum of Units Sold

Total Sales Price

118.73M

Sum of Sales

Profit Margin

19.53K

Sum of Profit Margin



Table Visualization

| Month | Sum of Sales |
|-----------|----------------|
| January | 6,607,761.68 |
| February | 7,297,531.39 |
| March | 5,586,859.87 |
| April | 6,964,775.07 |
| May | 6,210,211.06 |
| June | 9,518,893.82 |
| July | 8,102,920.18 |
| August | 5,864,622.42 |
| September | 10,882,697.27 |
| October | 21,671,431.02 |
| November | 12,651,417.50 |
| Total | 118,726,350.26 |

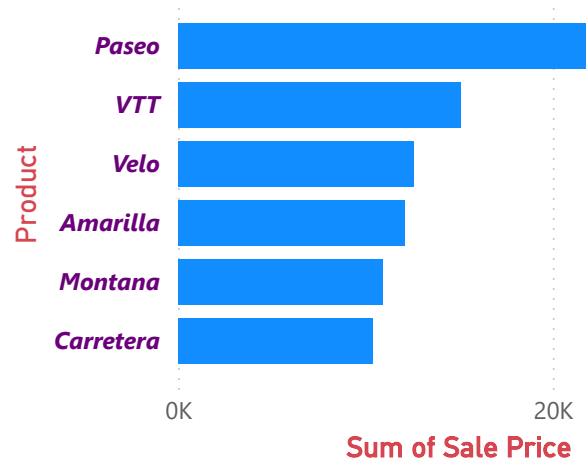
| Country | Product | Sum of Units Sold | Sum of Gross Sales | Sum of Sale Price | Sum of Profit |
|--------------------------|-----------|-------------------|--------------------|-------------------|---------------|
| Canada | Paseo | 78,191.50 | 8,172,612.00 | 4780 | 1,265,017.99 |
| France | Paseo | 71,606.00 | 5,984,767.00 | 3691 | 838,748.56 |
| United States of America | Paseo | 69,466.50 | 7,466,239.00 | 4141 | 1,020,603.27 |
| Mexico | Paseo | 63,282.00 | 8,432,206.00 | 4963 | 928,651.39 |
| Germany | Paseo | 55,693.50 | 5,555,838.00 | 4277 | 744,416.74 |
| Canada | VTT | 41,248.50 | 5,126,513.00 | 3148 | 488,808.81 |
| France | Velo | 36,609.50 | 4,244,434.50 | 3143 | 707,930.24 |
| France | VTT | 35,774.50 | 4,002,763.50 | 3062 | 716,371.09 |
| United States of America | Velo | 35,761.00 | 4,773,671.00 | 2818 | 265,401.00 |
| United States of America | Amarilla | 35,469.50 | 3,127,531.50 | 2074 | 388,626.41 |
| Canada | Carretera | 34,894.00 | 3,825,853.50 | 1726 | 426,105.34 |
| Total | | 1,125,806.00 | 127,931,598.50 | 82900 | 16,893,702.26 |

| Product | Segment | Sum of Sales |
|-----------|------------------|----------------|
| Amarilla | Channel Partners | 317,643.00 |
| Amarilla | Enterprise | 2,643,607.50 |
| Amarilla | Government | 9,942,899.11 |
| Amarilla | Midmarket | 248,685.45 |
| Amarilla | Small Business | 4,594,281.00 |
| Carretera | Channel Partners | 282,838.68 |
| Carretera | Enterprise | 3,203,708.13 |
| Carretera | Government | 6,080,944.08 |
| Carretera | Midmarket | 337,305.00 |
| Carretera | Small Business | 3,910,512.00 |
| Montana | Channel Partners | 261,844.56 |
| Total | | 118,726,350.26 |

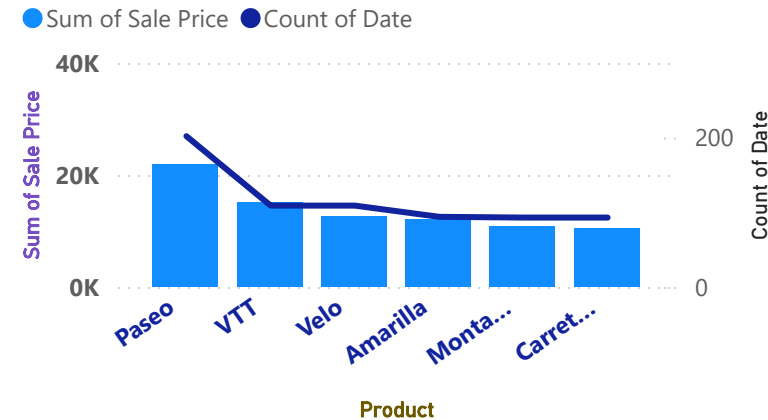


Insights Dashboard

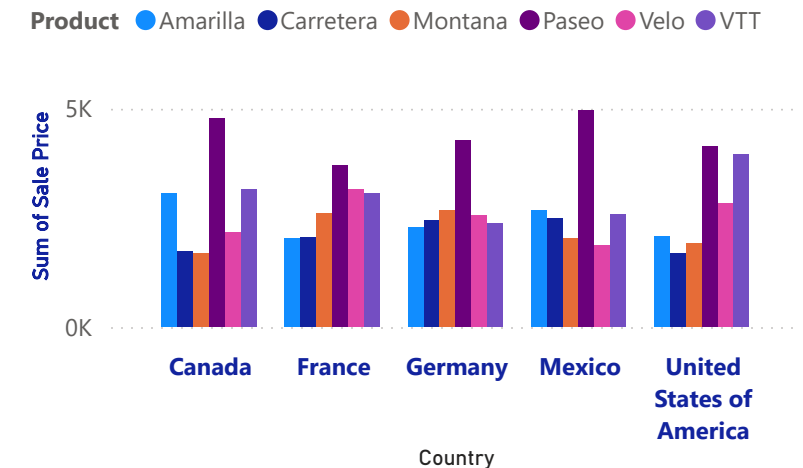
Sum of Sale Price by Product



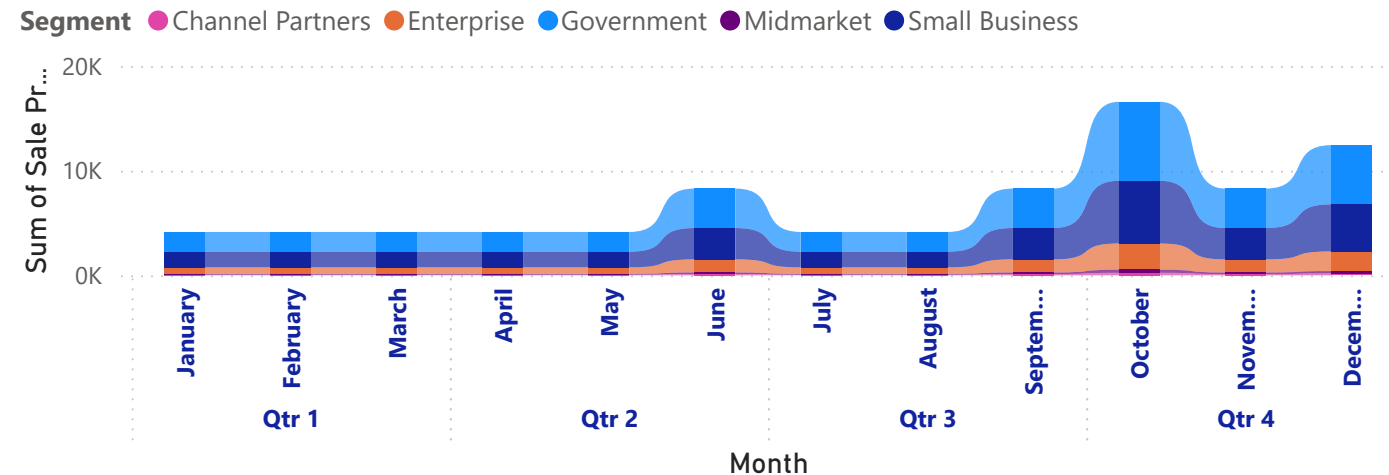
Sum of Sale Price and Count of Date by Product



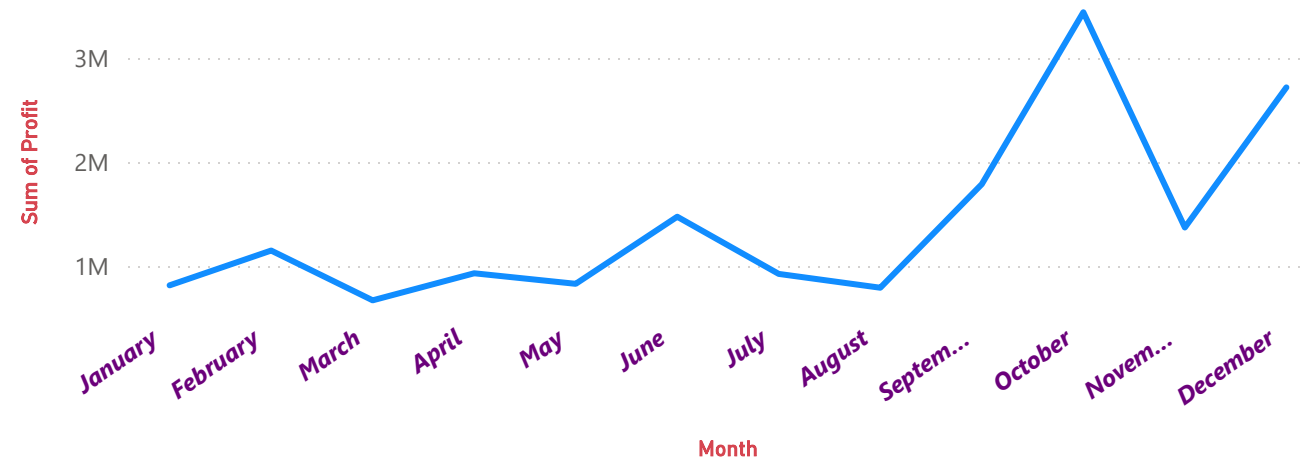
Sum of Sale Price by Country and Product



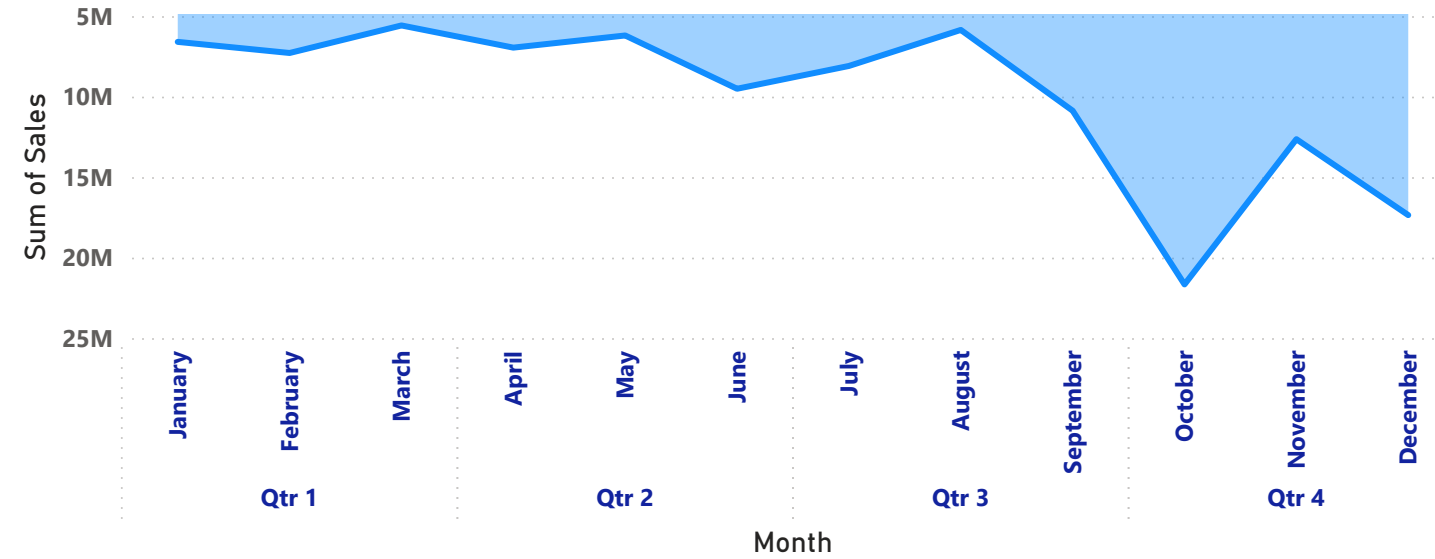
Sum of Sale Price by Quarter, Month and Segment



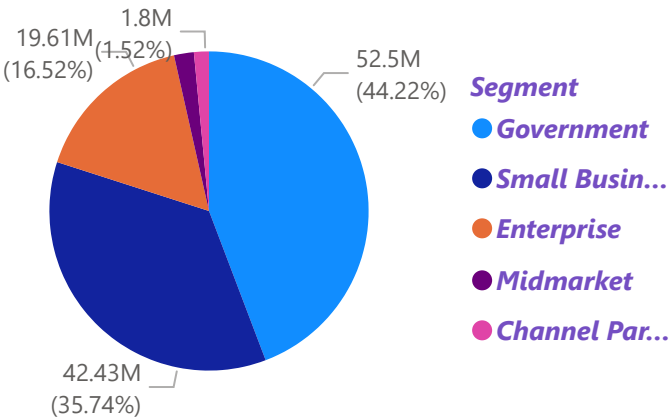
Sum of Profit by Month



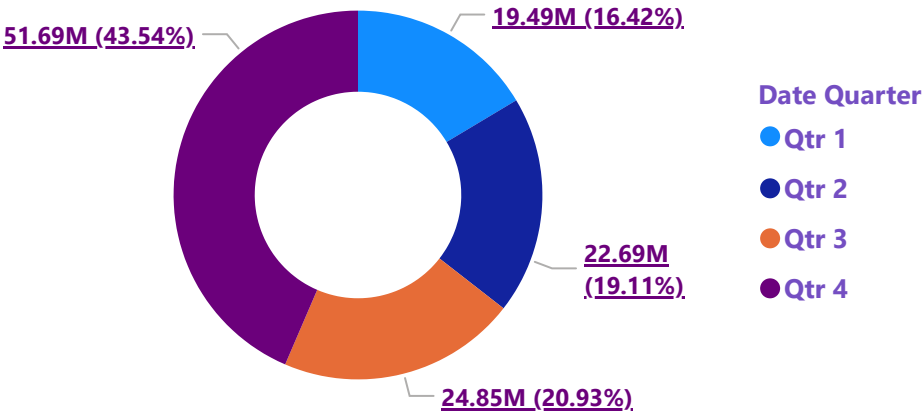
Sum of Sales by Quarter and Month



Sum of Sales by Segment



Sum of Sales by Quarter



Sum of Gross Sales

