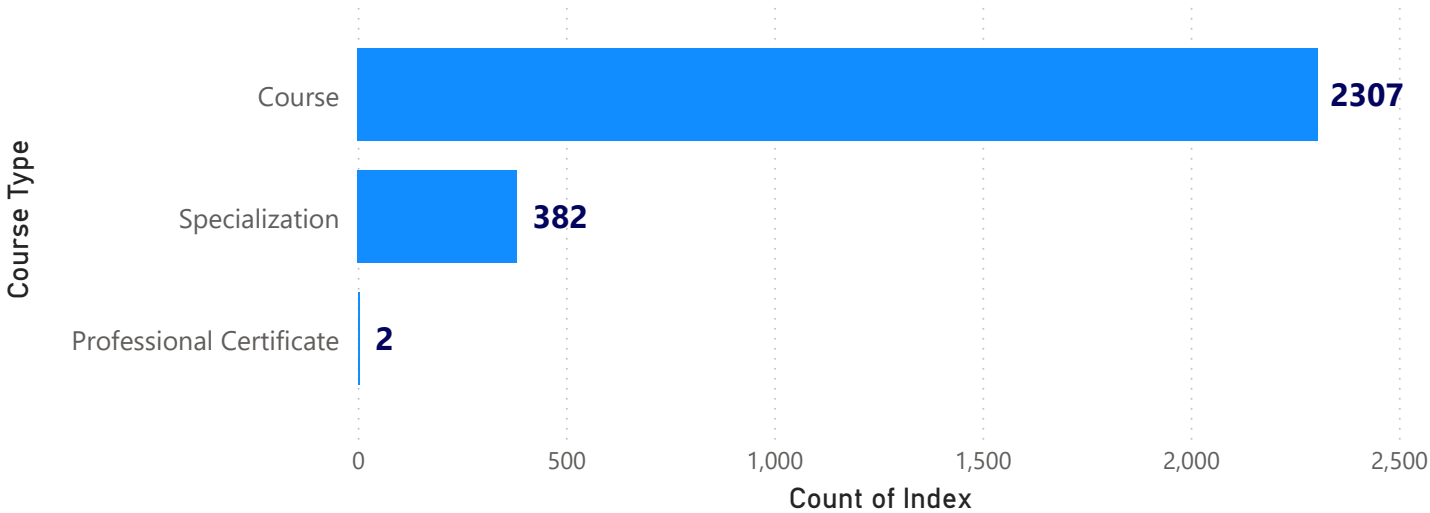


ONLINE COURSE ANALYSIS

Category

| Arts and Humanities | Business | Computer Science | Data Science | Health | Information Technology | Language Learning | Math and Logic | Personal Development | Physical Science and Engineering | Social Sciences |
|---------------------|----------|------------------|--------------|--------|------------------------|-------------------|----------------|----------------------|----------------------------------|-----------------|
|---------------------|----------|------------------|--------------|--------|------------------------|-------------------|----------------|----------------------|----------------------------------|-----------------|

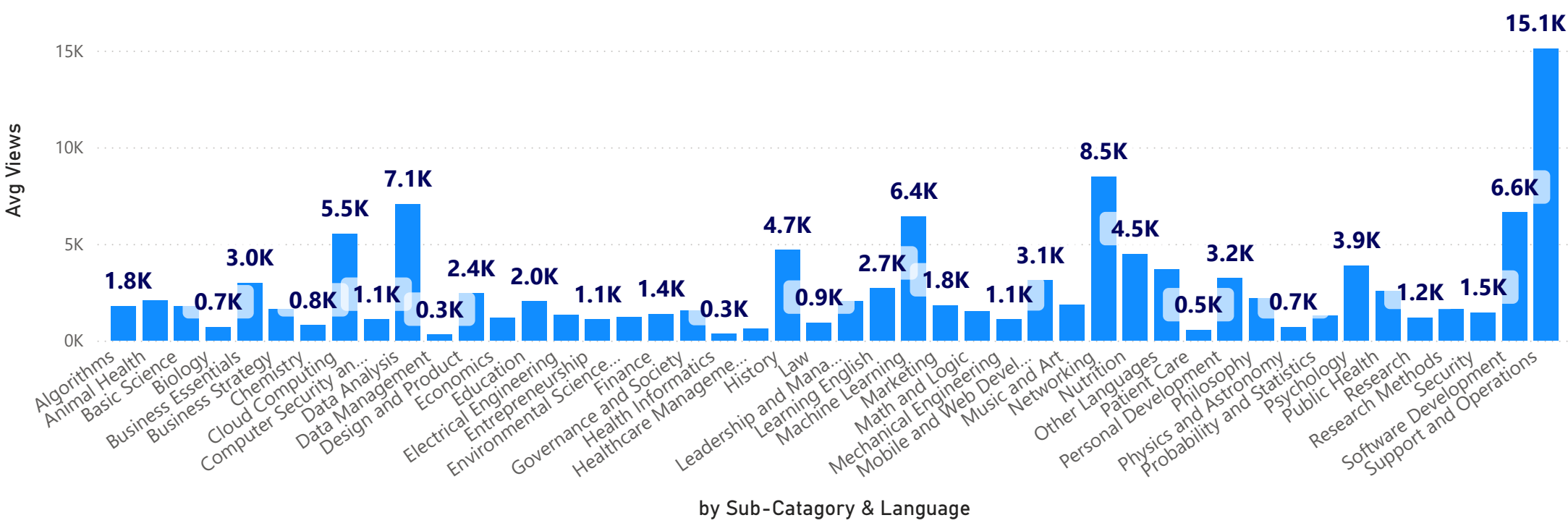
Course Type Distribution



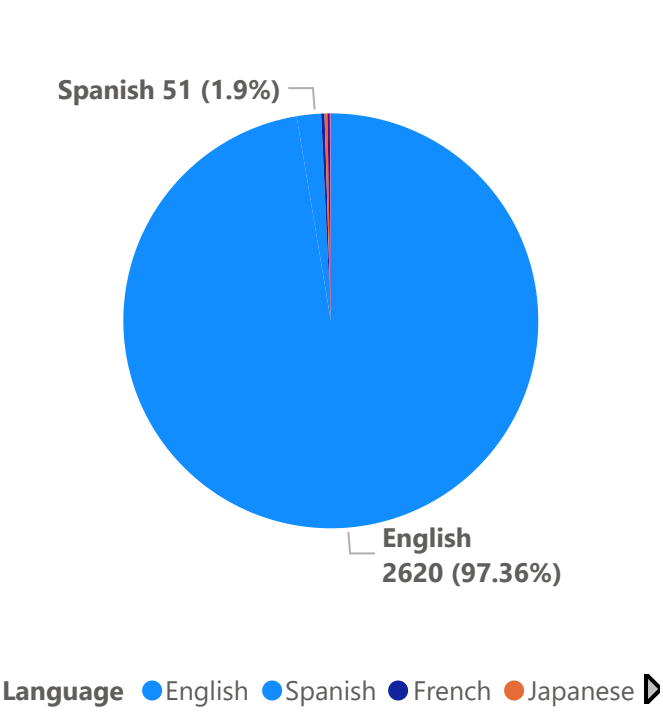
Commonly Taught Skills



Avg Views



Count of Index by Language



| | | | | | | | | | | |
|---------------------|----------|------------------|--------------|--------|------------------------|-------------------|----------------|----------------------|----------------------------------|-----------------|
| Arts and Humanities | Business | Computer Science | Data Science | Health | Information Technology | Language Learning | Math and Logic | Personal Development | Physical Science and Engineering | Social Sciences |
|---------------------|----------|------------------|--------------|--------|------------------------|-------------------|----------------|----------------------|----------------------------------|-----------------|

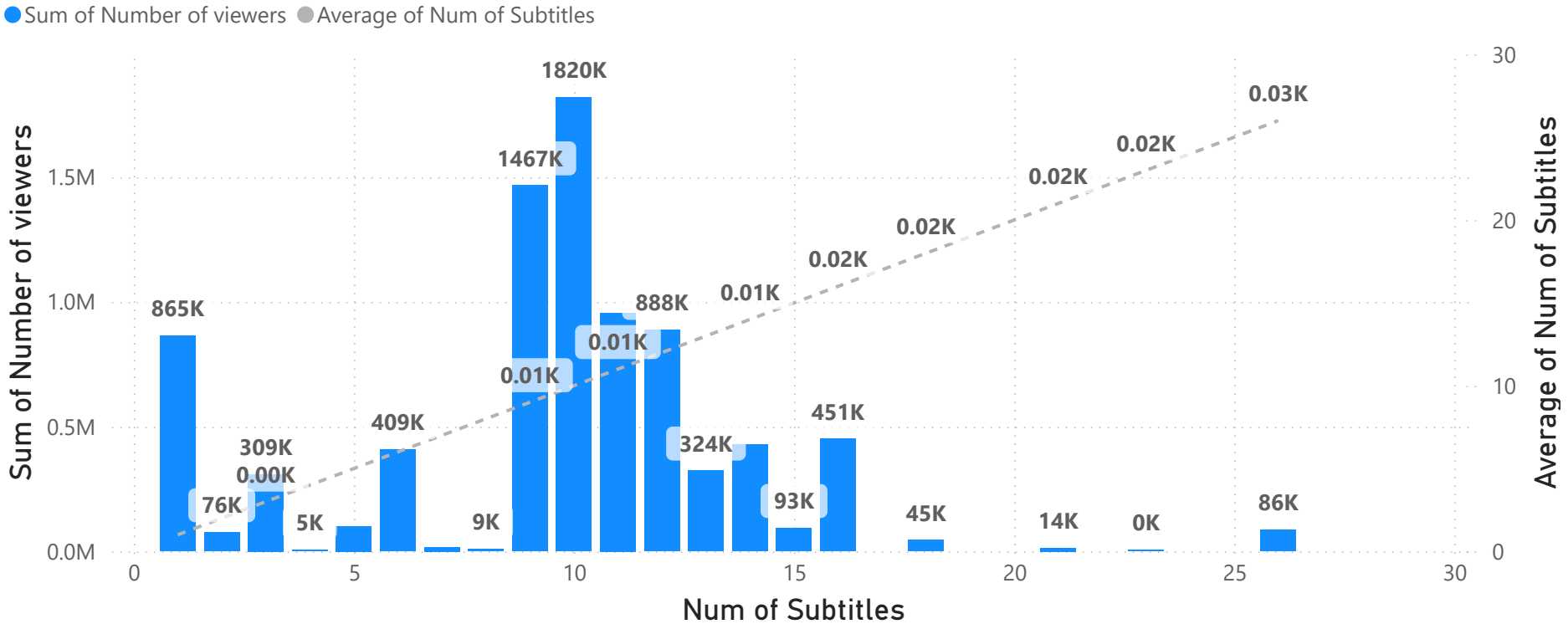
Top 5 Avg Number Of Views By Category & Language

| Category | Average of Number of viewers |
|--------------------------|------------------------------|
| + Data Science | 6382.60 |
| + Information Technology | 4647.74 |
| + Computer Science | 4403.80 |
| + Personal Development | 3220.66 |
| + Language Learning | 2925.13 |
| Total | 5008.57 |

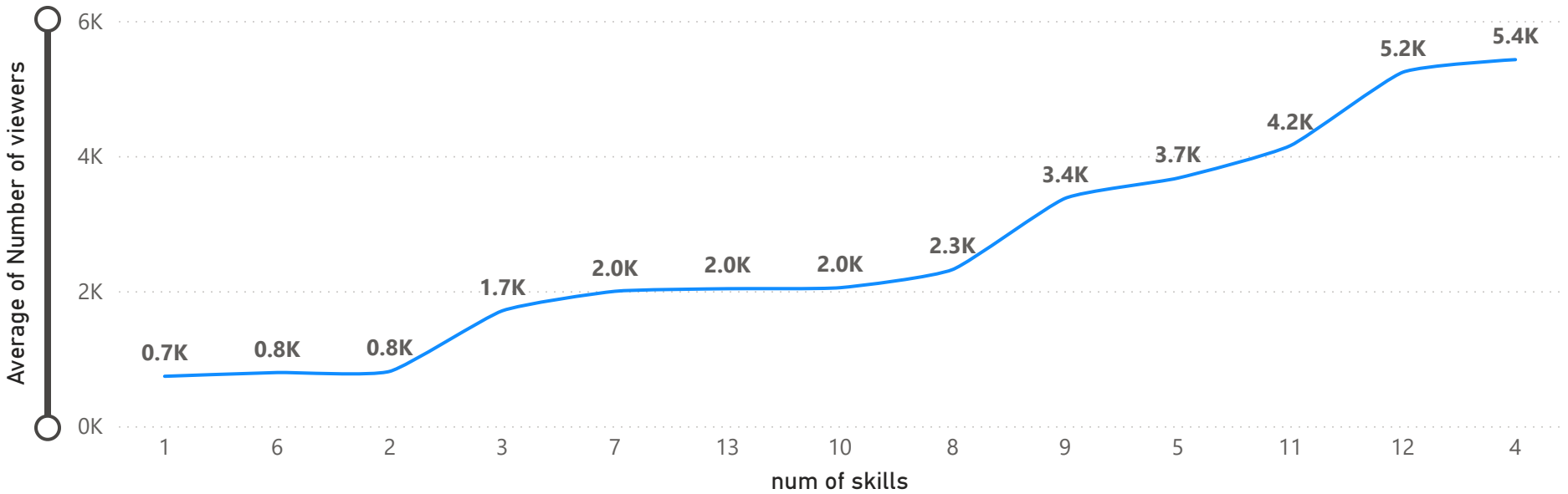
Top 3 Instructors With Ratings In Cat. & Sub. Cat

| Sub-Category | instructor | Average of Rating |
|--------------|----------------|-------------------|
| Education | Barbara Oakley | 5.00 |
| Education | Beth Rogowsky | 5.00 |
| Education | David Joyner | 5.00 |
| Total | | 5.00 |

Total Number Of Views Based On Number Of Subtitles



Average Number Of Viewers By Num Of Skills



Category



Arts and
Humanities

Business

Computer
Science

Data Science

Health

Information
Technology

Language
Learning

Math and
Logic

Personal
Developme...

Physical
Science an...

Social
Sciences

Average of Number of viewers by duration in hours

