

# Sales Dashboard

12.64M

Total Sales

178K

Total Quantity

1.47M

Total Profit

51.29K

Transactions

## Ship Mode

- ☐ Select all
- ☐ First Class
- ☐ Same Day
- ☐ Second Class
- ☐ Standard Class

## Top 5 Sales -Sub Category wise

Sub-Category	Sum of Sales
Phones	17,06,824.14
Copiers	15,09,436.27
Chairs	15,01,681.76
Bookcases	14,66,572.24
Storage	11,27,085.86
Total	73,11,600.28

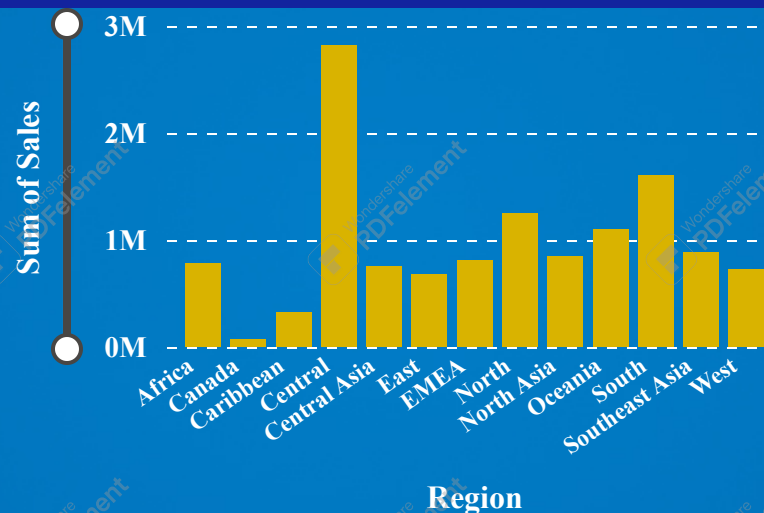
2011

2012

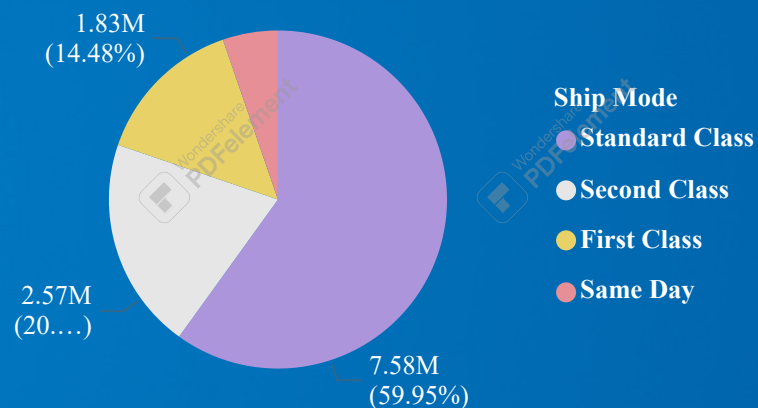
2013

2014

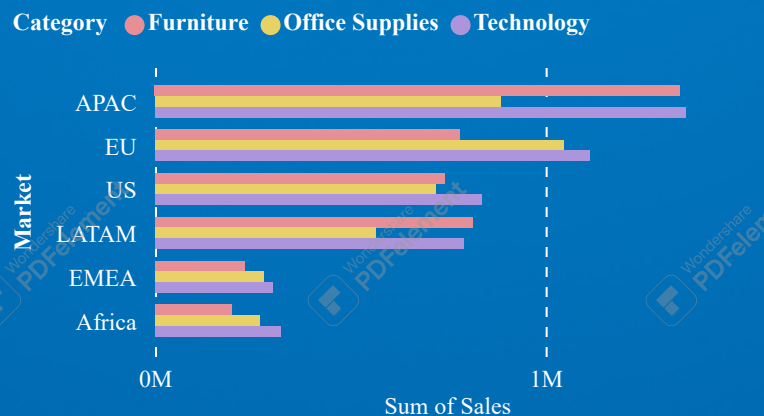
## Total Sales by Region Hierarchy



## Percentage of Ship Mode



## Total Sales by Market- Category wise



## Total Sales by Quarter- Category wise

