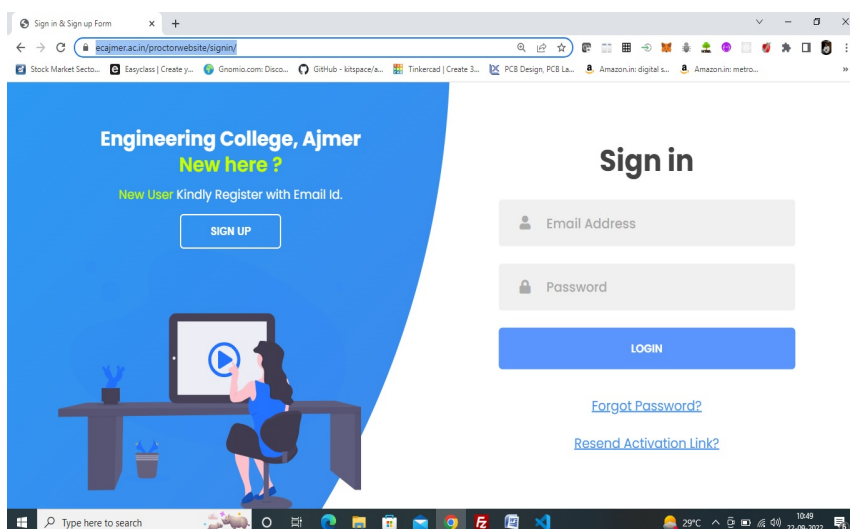


General Instructions

For B.Tech admission in Engineering College Ajmer Every student must follow the following steps:

1. Every student must arrange the documents in following order and prepare two self attested photocopies of below mentioned original documents.:
 1. REAP-2022 Allotment Letter and REAP-2022 Application Form.
 2. JEE (Mains) -2022 / NTA- 2022 Score Card.
 3. Secondary Marksheet and Certificate.
 4. Senior Secondary Marksheet.
 5. Diploma Marksheet (If Any).
 6. Migration / Transfer Certificate.
 7. Domicile certificate. (if applicable).
 8. Income Certificate prescribed by REAP-22 (if applicable).
 9. Certificate of category (SC / ST/ OBC /MBC/ EWS), issued by the competent authority (if applicable).
 10. Medical Certificate prescribed by REAP-22.
 11. Aadhar Card copy / Aadhar Acknowledgement Receipt if available.
 12. Two passport size photo.
 13. Certificate for Persons with Disabilities (PWD), (if applicable).
 14. Certificate for Ex-Service men, (if applicable).
 15. Fee according to Branch (as per Fee Structure).
2. Every student has to fill an online form link is given on the college website:
www.ecajmer.ac.in or click on the link www.ecajmer.ac.in/proctorwebsite/signin following are the steps for filling online form.
 - a. by clicking above link a signin page will open screenshot given below:



b. register yourself with the signup button given on left side the page will be open and screen will be open as below:

Sign up

Full Name

Email Address

Password

Confirm Password

SIGN UP

Engineering College, Ajmer

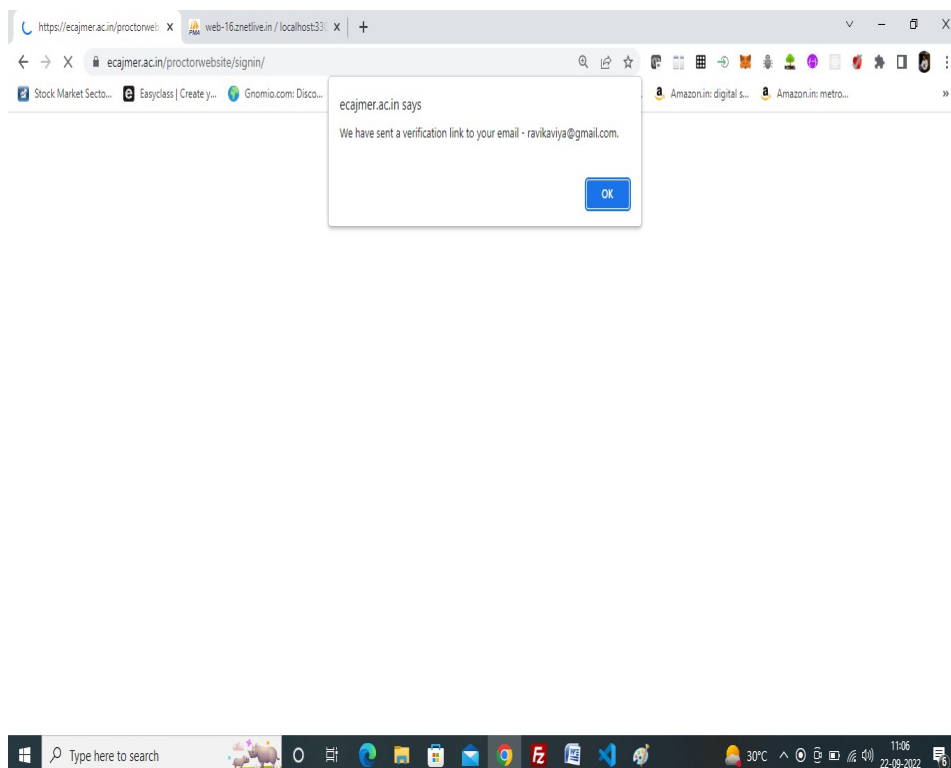
Existing User?

Existing User Kindly Login with Your Registered Email Id.

SIGN IN

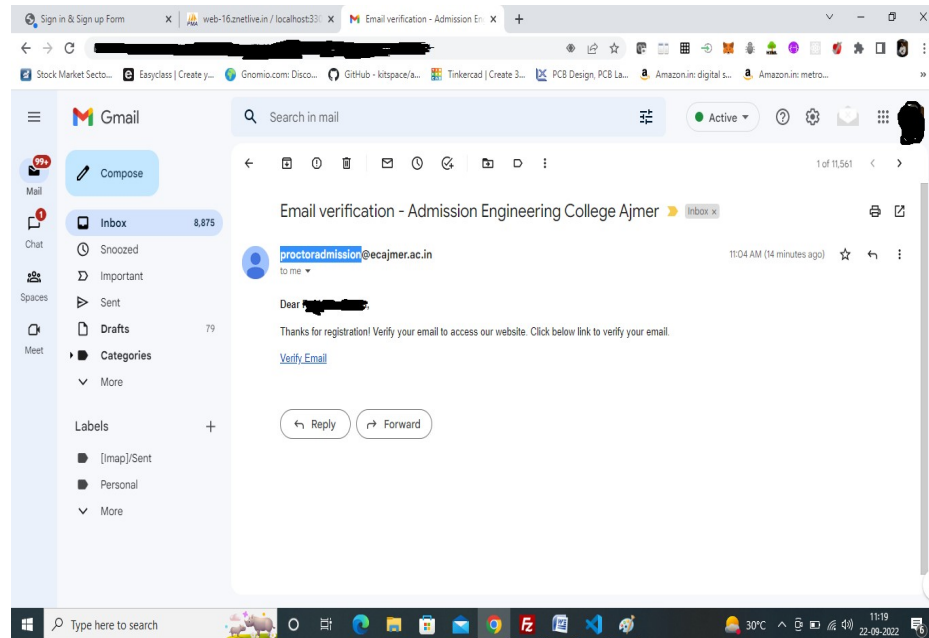
fill your full name, Email Address, Password and confirm your password kindly remember your email id and password.

c. As you click the signup button below message will be pop up which



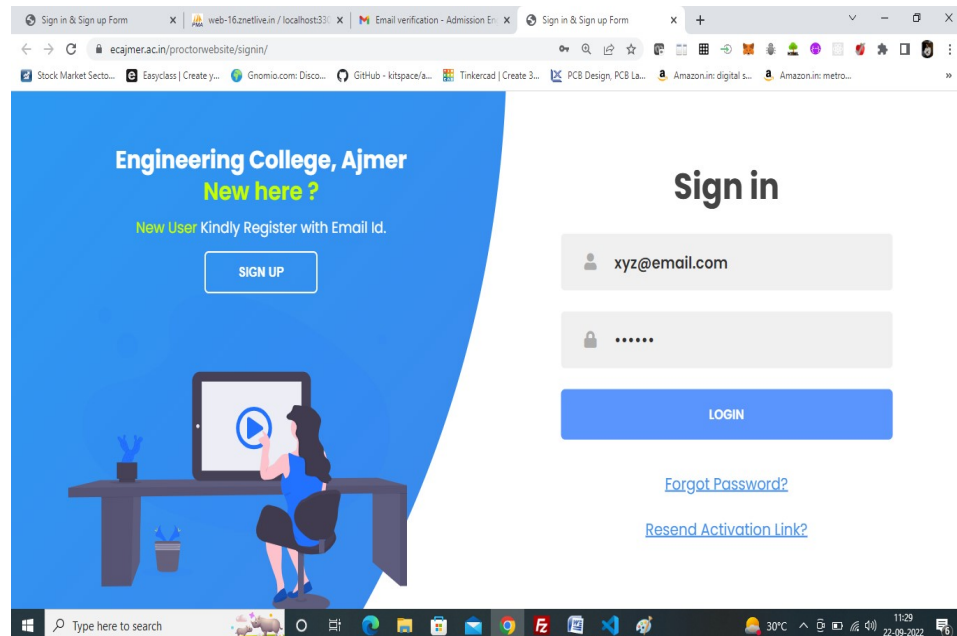
is “We have sent a verification link to your email – xyz@email.com” click ok.

d. go to your email and check inbox or spam for an verification email from proctoradmission@ecajmer.ac.in and click the link [verify email](#) snapshot given below:

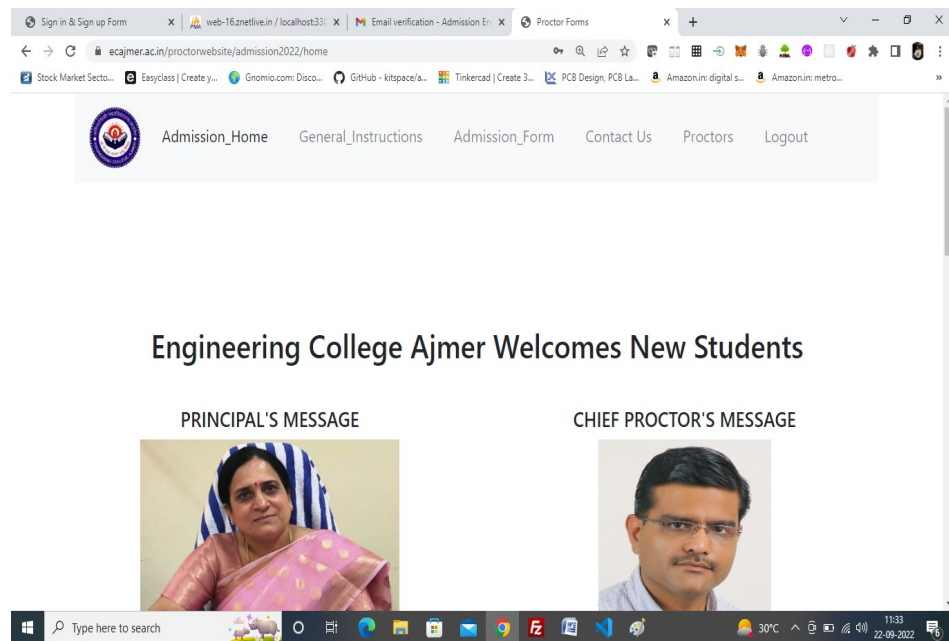


be sure that you are opening latest link. It will redirect you signin page

e. Kindly fill your email address and password under sign in at the right side of the page. Now onwards user can login with the sign in button. Snapshot given as below:



f. It will direct you to the Admission_Home page which has General_Instructions, Admission_Form Contact Us and Logout tabs for the students. Click on the General_Instructions. Snapshot for home page is given below :



g. Read the general instructions care fully then click on the Admission_Form

A screenshot of the 'Admission_Form' page for Engineering College Ajmer. The page has a navigation bar with links: Admission_Home, General_Instructions, Admission_Form, Contact Us, Proctors, and Logout. The main heading is 'Engineering College Ajmer B.Tech Admission form (Session: 2022-23)'. Below the heading, there are several input fields for student information: 'First & Middle Name*' (containing 'RAVI'), 'Last Name' (containing 'SINGH'), 'Date of Birth*' (containing '07-09-2022'), 'Gender*' (a dropdown menu with 'Male' selected), 'Student Email *', and 'Student Mobile Number*'. The browser's address bar shows the URL 'ecajmer.ac.in/proctorwebsite/admission2022/sbstrapform'. The Windows taskbar at the bottom shows the date as 22-09-2022 and the time as 11:40.

h. fill all the relevant filled in the admission form and save with the help save button.

The screenshot shows a web browser window with the URL `ecajmer.ac.in/proctorwebsite/admission2022/sbstrapform`. The form contains the following fields:

Diploma Maximum Marks	Diploma Marks Obtained
<input type="text" value="0"/>	<input type="text" value="0"/>
(Diploma / Other) Subjects	(Diploma / Other) Percentage
<input type="text"/>	<input type="text" value="0"/>
Entry Through JEE-Mains / 12Th*	JEE Mains 2022 Roll No (If Applicable)
<input type="text" value="12th"/>	<input type="text"/>
JEE Mains 2022 Genral Rank(If Applicable)	JEE Mains 2022 Category Rank(If Applicable)
<input type="text"/>	<input type="text"/>


At the bottom of the form, there are four buttons: **Save**, **Preview**, **Final Submit**, and **Download**. The **Save** button is circled in black.

i after that click the button preview for the preview.

This screenshot is identical to the previous one, showing the same admission form. In this instance, the **Preview** button at the bottom is circled in black.

j. will show all the student details on the separate tab.

[Go Back](#)



Govt. Engineering College, Ajmer

Admission Form

Academic Session 2022-2023 (To be filled by student only)

Affix Your Recent
Passport Size Photo
Here

STUDENT'S NAME [REDACTED]

STUDENT'S CONTACTNO [REDACTED]

STUDENT'S EMAIL [REDACTED]

STUDENT'S BRANCH [REDACTED]

FATHER'S NAME [REDACTED]

FATHER'S CONTACTNO [REDACTED]

FATHER'S EMAIL [REDACTED]

ALLOTTED CATEGORY for ADMISSION

STUDENT'S NAME(HINDI)

j. check all the details in preview and click go back to again reaching at admission form if their is changes then you can do it by reaching at that filled and change it and click save button student can save and check preview as many times until he will not press Final Submit button.

k. If student want to submit form then he has to press the Final Button by click that button student form get finally submitted and **after clicking the final button student will not be able to change the information. It is mandatory to click Final Submit for the submission of the form otherwise form will not auto submitted.**

Diploma Maximum Marks

0

(Diploma / Other) Subjects

Entry Through JEE-Mains / 12Th*

12th

JEE Mains 2022 Genral Rank(If Applicable)

Diploma Marks Obtained

0

(Diploma / Other) Percentage

0

JEE Mains 2022 Roll No (If Applicable)

JEE Mains 2022 Category Rank(If Applicable)

Save
Preview
Final Submit
Download

l. After clicking the final submit Download button get activated and student can download the form by clicking it. Download button will open a new tab and student details will be shown.

Sign in & Sign up Form | web-16.znetlive.in / localhost331 | Email verification - Admission En... | Proctor Forms

ecajmer.ac.in/proctorwebsite/admission2022/sbstrapform

Stock Market Secto... | Easyclass | Create y... | Gnomio.com: Disco... | GitHub - kitspace/a... | Tinkercad | Create 3... | PCB Design, PCB La... | Amazon.in: digital s... | Amazon.in: metro...

Diploma Maximum Marks
0

Diploma Marks Obtained
0

(Diploma / Other) Subjects
0

(Diploma / Other) Percentage
0

Entry Through JEE-Mains / 12Th*
12th

JEE Mains 2022 Roll No (If Applicable)

JEE Mains 2022 Genral Rank(if Applicable)

JEE Mains 2022 Category Rank(if Applicable)

Save Preview Final Submit Download

Type here to search | 31°C | 12:11 | 22-09-2022

m. by clicking Print button student can save the admission form in their device.

Sign in & Sign up Form | web-16.znetlive.in / localhost331 | Email verification - Admission En... | Proctor Forms | Preview Student Form

ecajmer.ac.in/proctorwebsite/admission2022/downloadpdf.php

Stock Market Secto... | Easyclass | Create y... | Gnomio.com: Disco... | GitHub - kitspace/a... | Tinkercad | Create 3... | PCB Design, PCB La... | Amazon.in: digital s... | Amazon.in: metro...

Go Back

Print

Govt. Engineering College, Ajmer

Student Admission Form

Academic Session 2022-2023 (To be filled by student only)

Affix Your Recent Passport Size Photo

STUDENT'S NAME [REDACTED]

STUDENT'S CONTACTNO [REDACTED]

STUDENT'S EMAIL [REDACTED]

STUDENT'S BRANCH [REDACTED]

FATHER'S NAME [REDACTED]

FATHER'S CONTACTNO [REDACTED]

FATHER'S EMAIL [REDACTED]

Type here to search | 31°C | 12:13 | 22-09-2022

n. student required to take the print of the form and affix the photographs at the Admission form and Identity card.

3. Student after downloading the form, affixing the photographs along with the documents mentioned in step 1 will bring the form and all relevant documents and requisite fee at the institute during reporting.

Important Note: Online form filling is not itself reserves the right to admission. Online form is only to facilitate the students from rush and inconvenience. Final admission will be done after proper checking of documents and fee submission. In any case student not able to fill the form at home he may fill the form at the institute at the time of reporting.