



MENU

Summary

Overview

Details

Purpose

All

Grade

All

State

All

BANK LOAN REPORT | SUMMARY

Total Loan
Applications

38.6K

MTD

4.3K

MoM

6.9%

Total Funded
Amount

\$435.8M

MTD

\$54.0M

MoM

13.0%

Total Amount
Received

\$473.1M

MTD

\$58.1M

MoM

15.8%

Average Interest
Rate

12.05%

MTD

12.4%

MoM

3.5%

Average DTI

13.33%

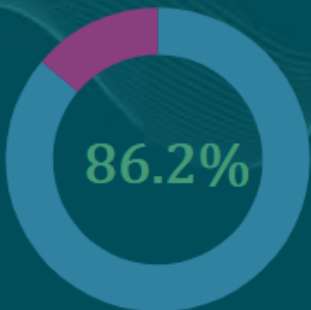
MTD

13.7%

MoM

2.7%

Good Loan Issued



Good Loan Application

33.2K

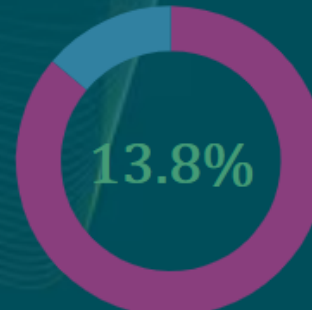
Good Loan Funded Amount

\$370.2M

Good Loan Total Received

\$435.8M

Bad Loan Issued



Bad Loan Application

5.3K

Bad Loan Funded Amount

\$65.5M

Bad Loan Total Received

\$37.3M

LOAN STATUS

Loan Status	Total Loan Applications	Total Funded Amount	Total Amount Received	MTD Funded Amount	MTD Amount Received	Average Interest Rate	Average DTI
Fully Paid	32145.0	\$35,13,58,350.0	\$41,15,86,256.0	\$4,13,02,025.0	\$4,78,15,851.0	11.64%	13.17%
Current	1098.0	\$1,88,66,500.0	\$2,41,99,914.0	\$39,46,625.0	\$49,34,318.0	15.10%	14.72%
Charged Off	5333.0	\$6,55,32,225.0	\$3,72,84,763.0	\$87,32,775.0	\$53,24,211.0	13.88%	14.00%
Total	38576.0	\$43,57,57,075.0	\$47,30,70,933.0	\$5,39,81,425.0	\$5,80,74,380.0	12.05%	13.33%



MENU

Summary

Overview

Details

Parameter

Total_loan_app

Good v Bad ...

All

Grade

All

State

All

BANK LOAN REPORT | OVERVIEW

Total Loan
Applications

38.6K

MTD

4.3K

MoM

6.9%

Total Funded
Amount

\$435.8M

MTD

\$54.0M

MoM

13.0%

Total Amount
Received

\$473.1M

MTD

\$58.1M

MoM

15.8%

Average Interest
Rate

12.05%

MTD

12.4%

MoM

3.5%

Average DTI

13.33%

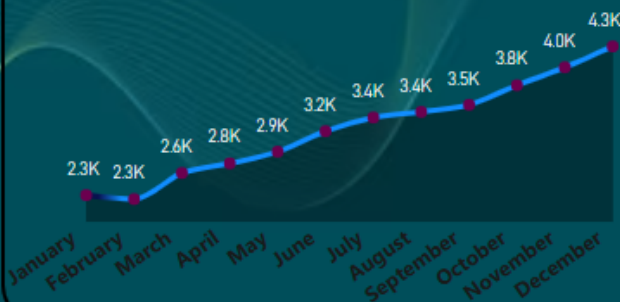
MTD

13.7%

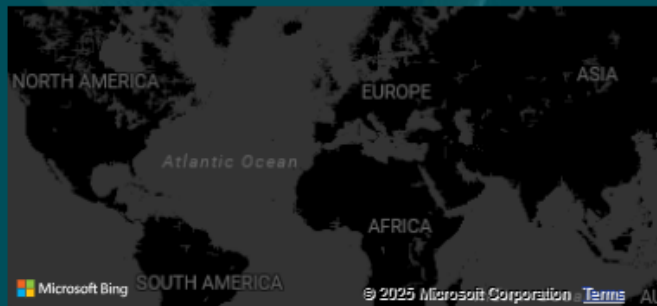
MoM

2.7%

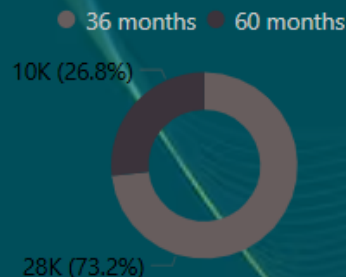
Total Loan Applications by Month



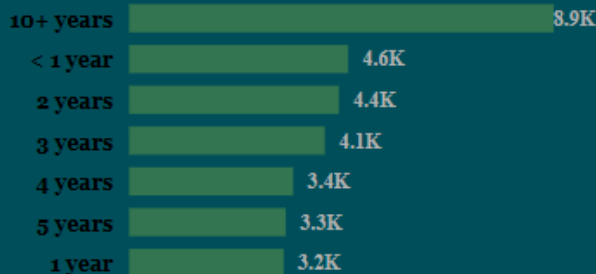
Total Loan Applications by State



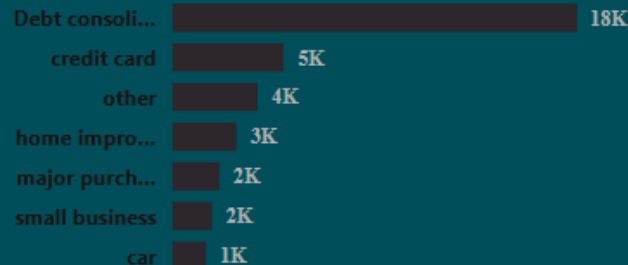
Total Loan Applications by
Term




Total Loan Applications by
Employee Length



Total Loan Applications by Purpose



Total Loan Applications by
Home Ownership





MENU

Summary

Overview

Details

Good Vs Bad

All

Grade

All

State

All

BANK LOAN REPORT | DETAILS

Total Loan
Applications

38.6K

MTD

4.3K

MoM

6.9%

Total Funded
Amount

\$435.8M

MTD

\$54.0M

MoM

13.0%

Total Amount
Received

\$473.1M

MTD

\$58.1M

MoM

15.8%

Average Interest
Rate

12.05%

MTD

12.4%

MoM

3.5%

Average DTI

13.33%

MTD

13.7%

MoM

2.7%

ID	Purpose	Home Ownership	Grade	Sub Grade	Issue Date	Funded Amount	Interest Rate	Sum of installment	Amount Collection
54734	Debt consolidation	RENT	B	B4	09 August 2021	\$25,000	0.12	829.10	\$29,330
55742	credit card	RENT	B	B5	08 May 2021	\$7,000	0.11	228.22	\$8,216
57245	Debt consolidation	OWN	C	C2	10 March 2021	\$1,200	0.13	40.50	\$1,458
57416	Debt consolidation	RENT	C	C3	09 November 2021	\$10,800	0.14	366.86	\$13,208
58915	Debt consolidation	RENT	B	B3	08 April 2021	\$7,500	0.10	162.34	\$5,844
59006	credit card	MORTGAGE	C	C5	09 September 2021	\$3,000	0.14	102.92	\$3,705
61390	credit card	MORTGAGE	A	A5	10 February 2021	\$4,000	0.08	125.13	\$4,452
61419	Debt consolidation	RENT	D	D2	10 February 2021	\$5,600	0.15	194.02	\$6,475
62102	Debt consolidation	RENT	B	B1	10 April 2021	\$3,200	0.10	103.08	\$3,414
65426	car	MORTGAGE	B	B1	09 August 2021	\$4,000	0.11	131.22	\$2,755
65640	home improvement	MORTGAGE	C	C2	08 May 2021	\$5,000	0.11	87.19	\$3,154
66431	Debt consolidation	RENT	B	B5	09 February 2021	\$2,525	0.12	84.12	\$3,028
66749	Debt consolidation	MORTGAGE	C	C4	08 December 2021	\$10,625	0.13	360.43	\$12,975
66943	Debt consolidation	RENT	B	B4	10 August 2021	\$2,800	0.11	61.57	\$3,144
66964	Debt consolidation	MORTGAGE	D	D3	08 June 2021	\$7,500	0.13	253.58	\$9,129
67503	Debt consolidation	MORTGAGE	A	A4	09 October 2021	\$10,000	0.09	316.11	\$11,280
68163	small business	MORTGAGE	A	A3	10 February 2021	\$3,000	0.07	92.82	\$3,342
68381	Debt consolidation	RENT	A	A5	08 March 2021	\$6,625	0.09	209.54	\$7,542
68817	major purchase	MORTGAGE	C	C1	08 March 2021	\$10,000	0.11	327.53	\$11,709
68926	moving	RENT	D	D2	08 August 2021	\$2,300	0.13	77.69	\$2,797
69001	credit card	MORTGAGE	A	A5	09 September 2021	\$15,000	0.09	476.58	\$17,136