



Credit Card Transaction Report

Q4

Q3

Q2

Q1

Gold

Silver

Blue

Platinum

week_start_date

All

Revenue

57M

Total Interest

8M

Amount

46M

Count

667K

F

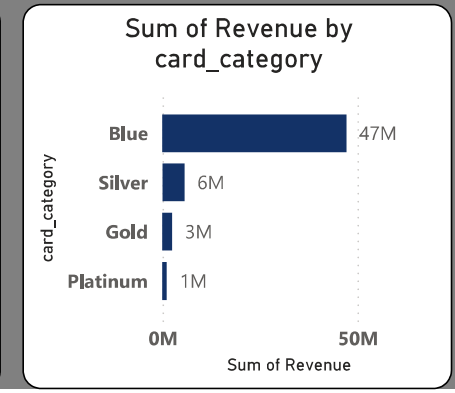
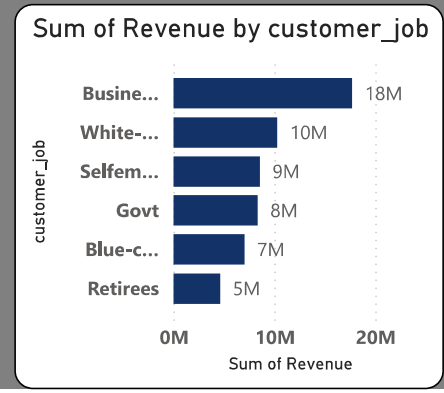
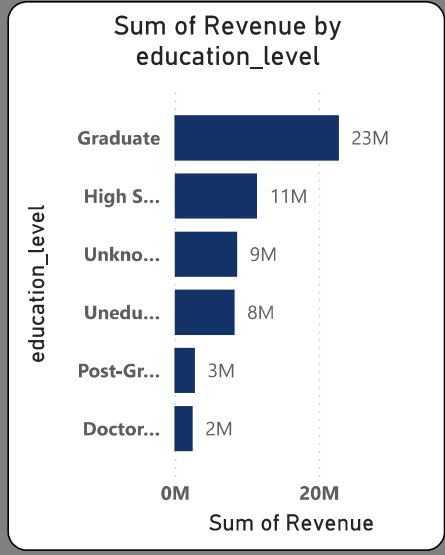
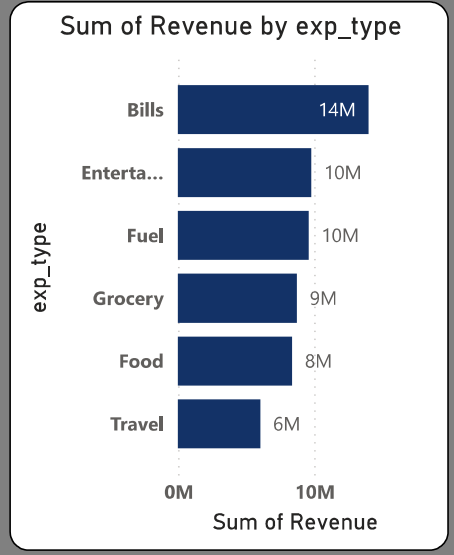
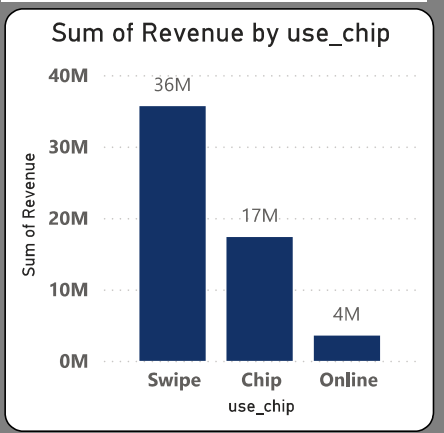
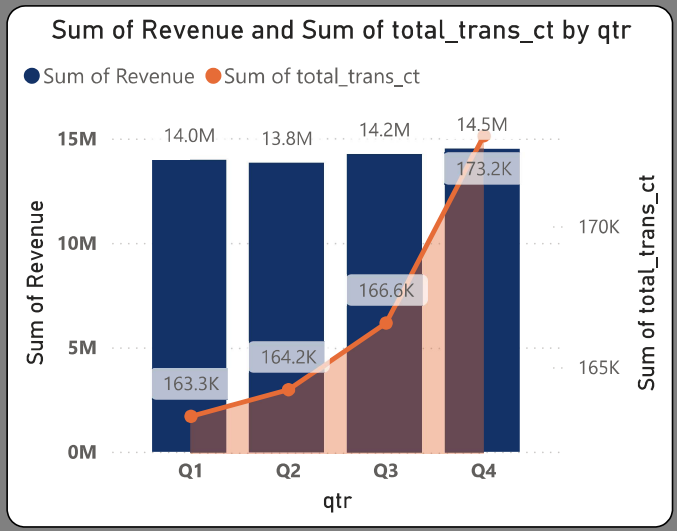
M

card_category	Sum of Revenue	Sum of total_trans_amt	Sum of interest_earned
Blue	4,71,88,611.62	37840749	66,14,172.62
Gold	25,33,682.16	2091362	3,84,755.16
Platinum	11,35,608.05	953314	1,61,629.05
Silver	56,59,108.98	4647596	8,21,922.98
Total	5,65,17,010.81	45533021	79,82,479.81

Low Income

Medium In...

High Income



Credit Card Customer Report

Revenue

57M

Total Interest

8M

Total Income

588M

CSS

3.19

Q4

Q3

Q2

Q1

week_start_date

All

M

30.93M

F

25.59M

Swipe

Online

Chip

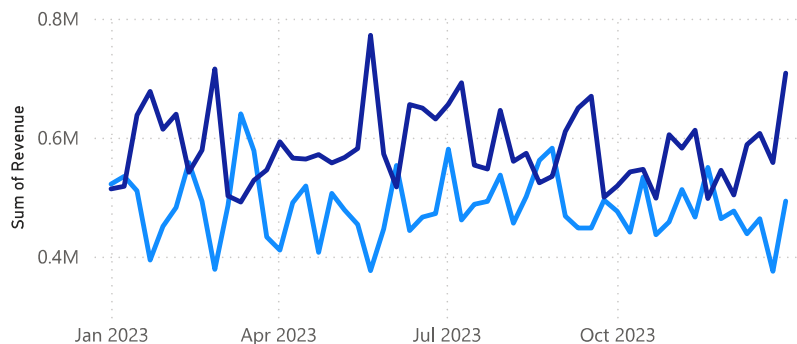
Gold

Silver

Blue

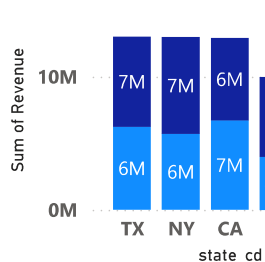
Platinum

Revenue By Week



Sum of Revenue by state_cd and gender

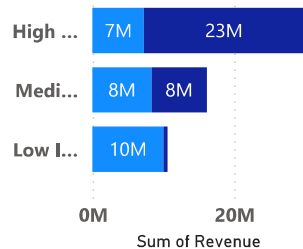
gender ● F ● M



customer_job	Sum of Revenue	Sum of interest_earned	Sum of income
Blue-collar	70,40,606.42	9,67,751.42	73516911
Businessman	1,76,97,472.01	25,84,604.01	190350431
Govt	83,35,533.84	11,82,230.84	90834727
Retirees	46,17,448.22	6,41,692.22	49619308
Selfemployed	85,42,826.40	11,41,510.40	77659931
Total	5,65,17,010.81	79,82,479.81	587599783

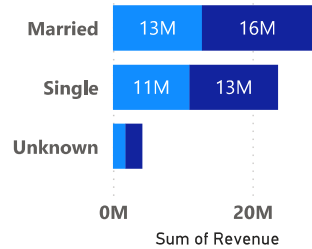
Sum of Revenue by IncomeGroup and gender

gend... ● F ● M

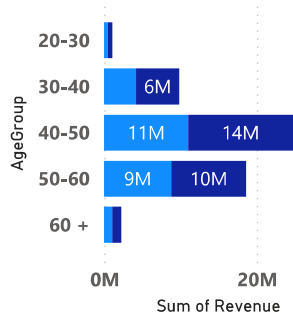


Sum of Revenue by marital_status and gender

gend... ● F ● M

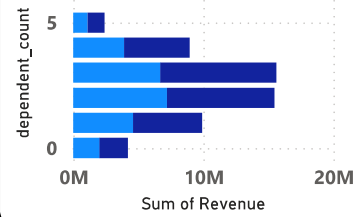


Sum of Revenue by AgeGroup and gender



Sum of Revenue by dependent_count and gender

gend... ● F ● M



Sum of Revenue by education_level and gender

gender ● F ● M

