

Years

2019

2020

Quarter

QTR 1

QTR 2

QTR 3

QTR 4

Stores

Store 1

Store 2

Store 3

Store 4

# Store Analysis

Total Revenue

127.41M

Average Revenue

39.04K

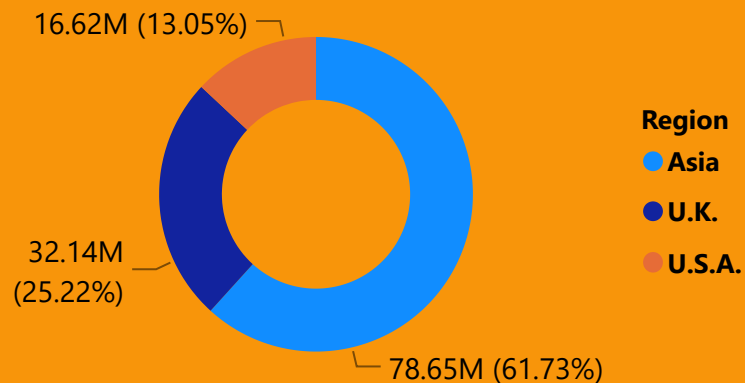
Total Country

3264

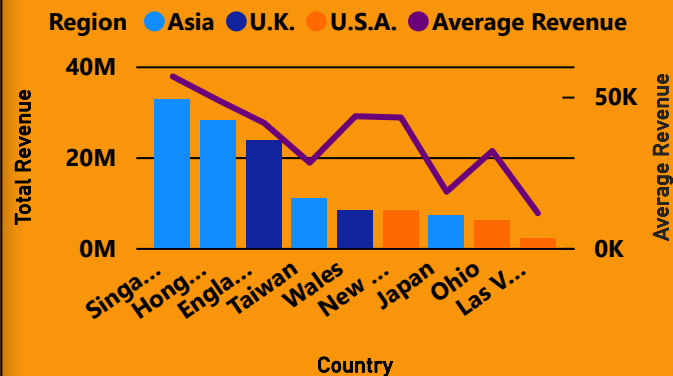
Total Transaction

3264

Total Revenue by Region



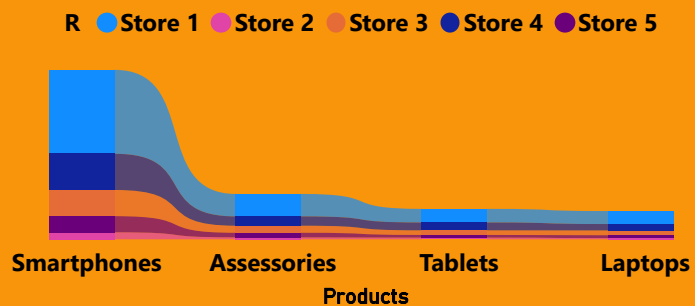
Total Revenue and Average Revenue by Country and Region



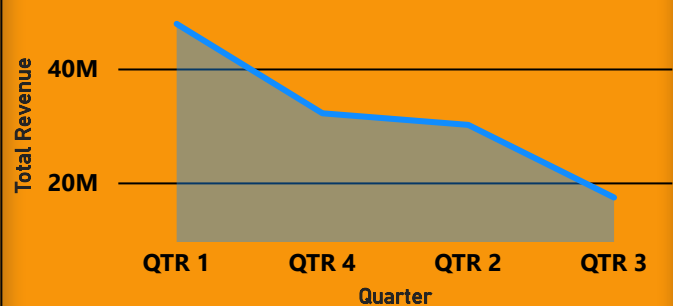
Total Revenue by Region



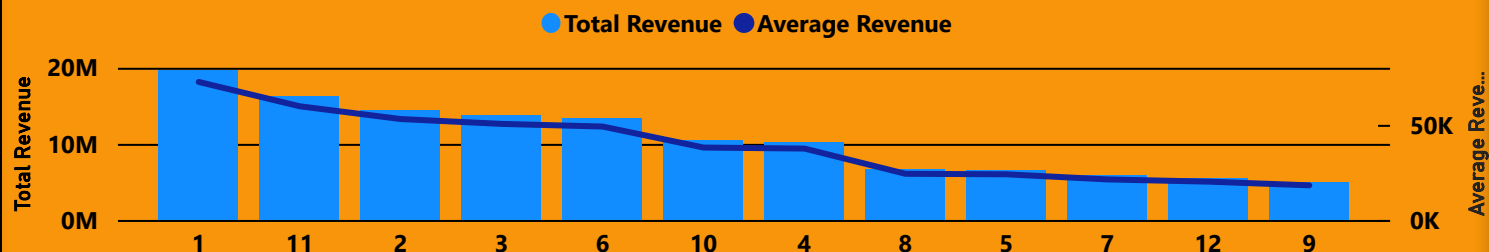
Total Revenue by Products and Rank



Total Revenue by Quarter



Total Revenue and Average Revenue by Month



Sales Reps	Total Transaction	Total Revenue
Aaron C.	192	21,63,330.71
Andrew T.	192	2,09,20,686.97
Bryan K.	192	82,73,187.89
Claire P.	192	69,30,946.28
Dennis C.	192	86,49,488.06
Edson L.	192	34,53,300.71
Emma J.	192	22,00,990.77
George C.	192	61,47,842.04
Jansen B.	192	1,37,43,773.06
Jason W.	192	83,13,976.45
Louis N.	192	1,90,08,610.84
Michelle L.	192	33,84,749.78
Simon W.	192	31,12,132.04
Toshiro T.	192	39,19,573.19
Trevor P.	192	83,52,822.38
Winnie C.	192	56,32,002.98
Total	3264	12,74,14,058.93