


PEOPLE ANALYTICS PROJECTS



NIKHIL GURUPRSAD ACHARYA

CONTENTS



People Analytics Dashboard
(Tableau)



Workforce Analysis: City of
San Francisco (Tableau)



HR analytics – Attrition
Dashboard (Tableau)

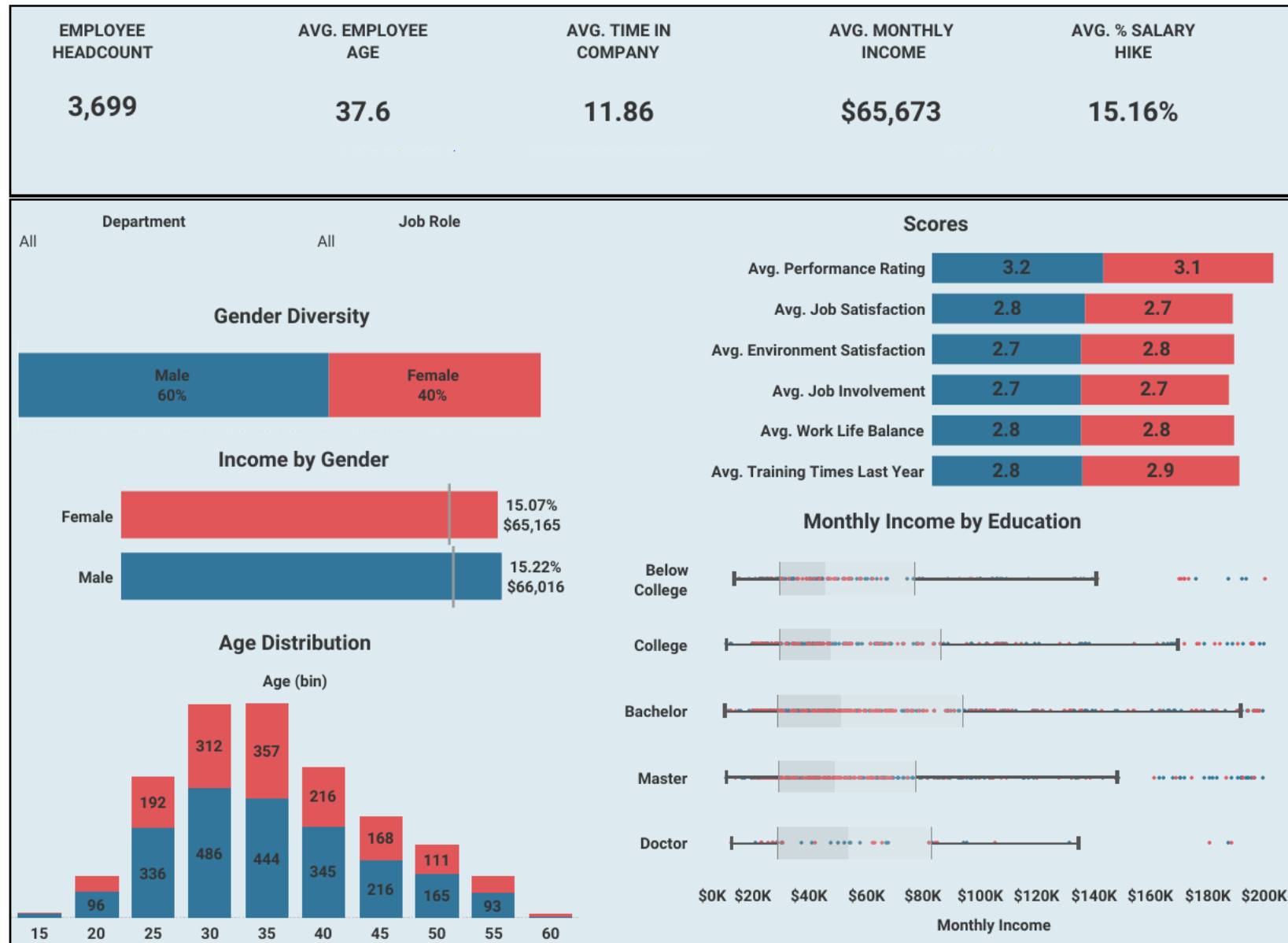


Workforce diversity
Scorecard (AWS QuickSight)

People Analytics Dashboard

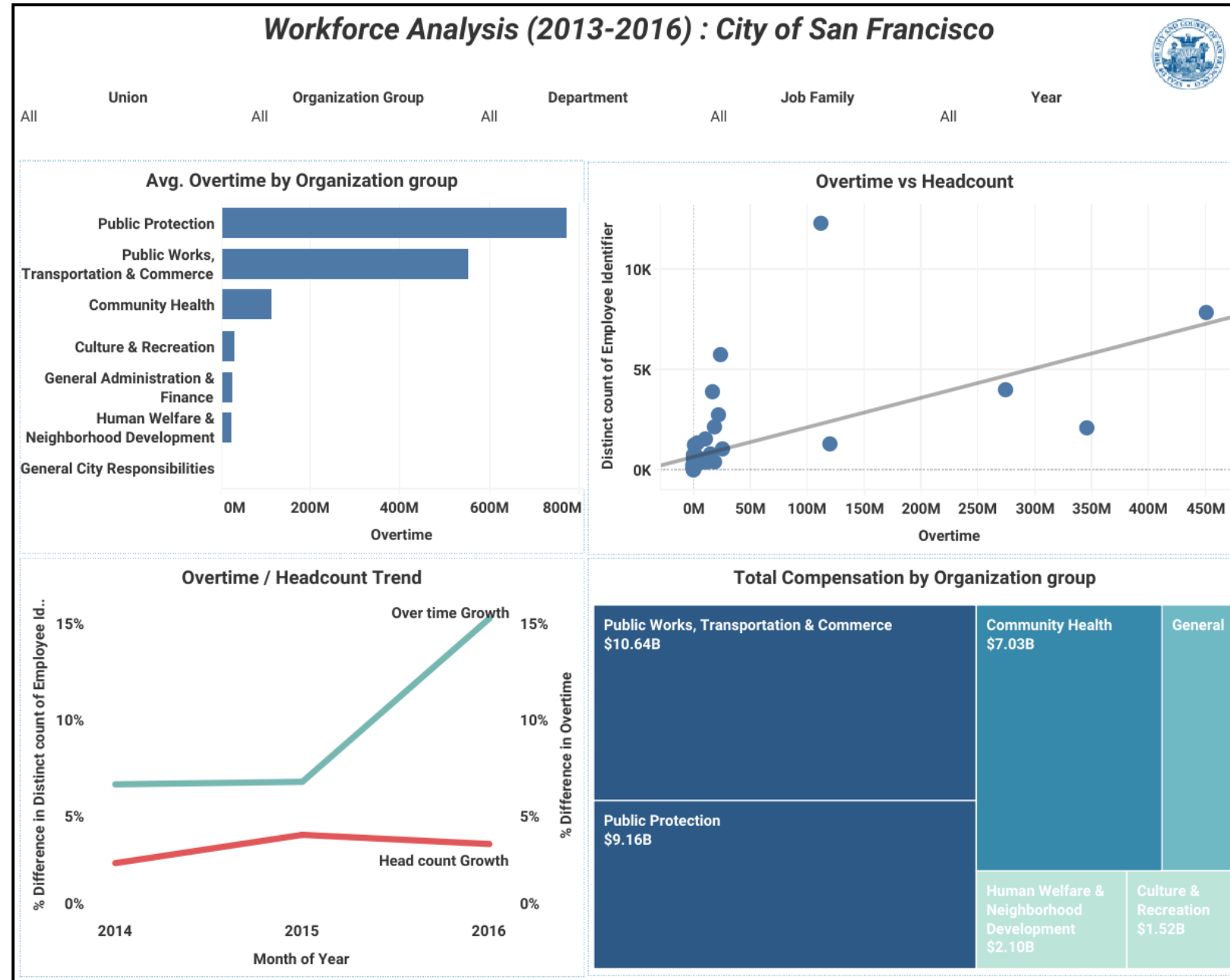
PEOPLE ANALYTICS DASHBOARD

- This people analytics tableau scorecard helps to statistically visualize HR metrics such as **employee headcount**, **diversity**, **average scores** (performance, job satisfaction etc.), age distribution, income v/s education for multiple departments and job roles
- [Link](#) to view the dynamic dashboard



Workforce Analysis: City of San Francisco

- This Workforce Analysis dashboard is designed to track employees **overtime hours** for city of San Francisco across organization group, department, compensation and job family, between 2013 – 2016
- [Link](#) to view the dynamic dashboard



HR Analytics: Employee Attrition

HR Analytics - Attrition Dashboard



- This tableau dashboard helps in visually analyzing **Attrition** for various features such as Job role, years since last promotion, age etc. across departments and job roles
- [Link](#) to view the dynamic dashboard

Workforce Diversity Scorecard (AWS QuickSight)

- This **AWS QuickSight dashboard** is built to visualize workforce and gender diversity across metrics like job level, average tenure and performance KPIs
- GitHub [Link](#)

