



Total Employee

1470

Attrition Rate

16%

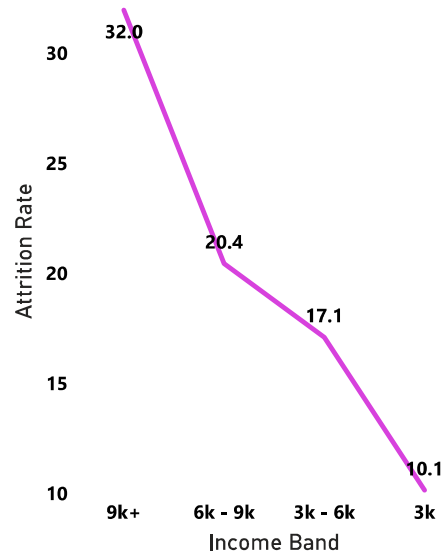
Monthly Income

10M

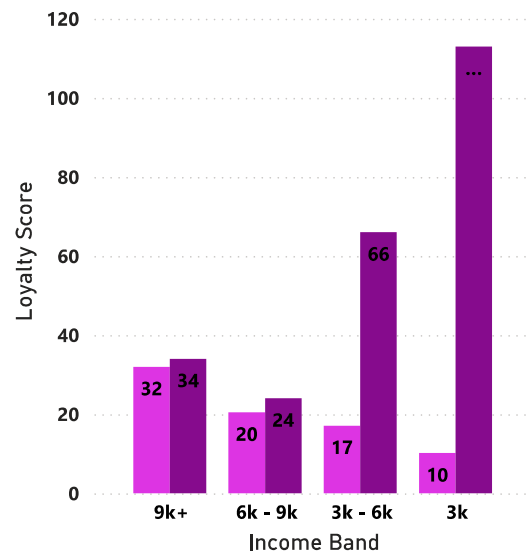
Loyalty Score

19.10

Monthly Income



Attrition Rate



department	Avg job Satifaction	Avg Loyalty Score	Attrition Rate (%)
HR	2.60	18.54	19%
R&D	2.73	18.66	14%
Sales	2.75	20.12	21%
Total	2.73	19.10	16%

department	Attrition Rate (%)	Income Band	Avg Loyalty Score
HR	19%	9k+	18.54
R&D	14%	9k+	18.66
Sales	21%	9k+	20.12
Total	16%	9k+	19.10

HR Analytics

Total Employee

1470

Attrition Rate

16%

Monthly Income

10M

Loyalty Score

19.10

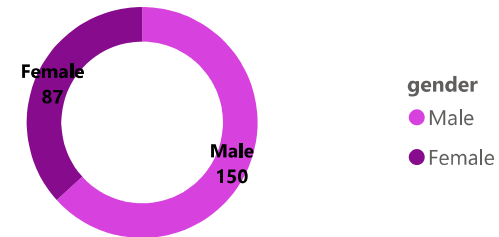
Department

- ☐ HR
- ☐ R&D
- ☐ Sales

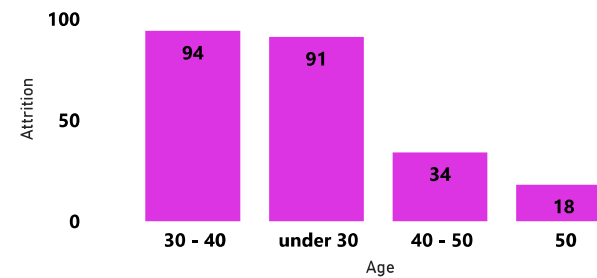
Department



Gender



Age Group



HR Analytics

Total Employee

1470

Attrition Rate

16%

Monthly Income

10M

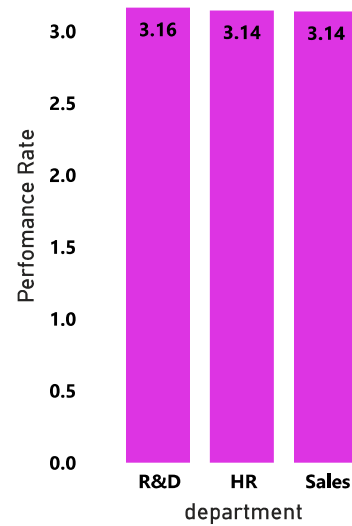
Loyalty Score

19.10

Department

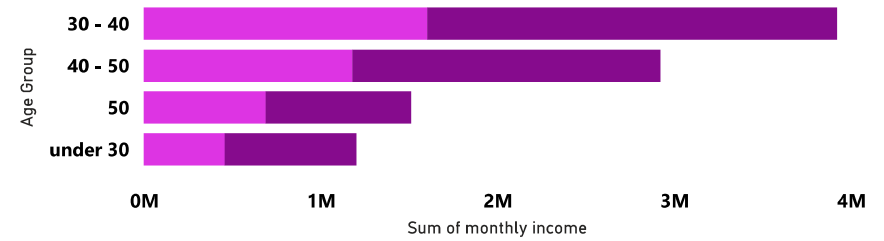
- ☐ HR
- ☐ R&D
- ☐ Sales

Department



Monthly Income

gender Female Male



Performance

