

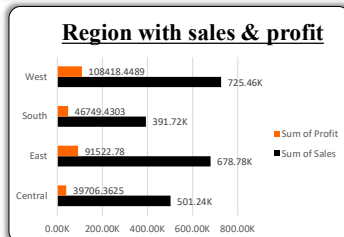
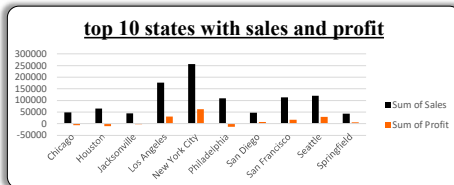
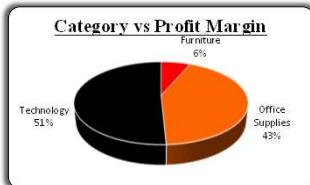
Total Revenue
\$ 2297.20K

Total Profit Earned
\$ 286.40K

Total No. Of Orders
9994

Total Quantity Soled
37.87K

\$ ECOMMERCE SALES ANALYSIS



Year

2011
2012
2013
2014

Ship ...

First Class
Same Day
Second ...
Standar...

Seg...

Consu...
Corpo...
Home ...

Brief - This is Sales analysis project of a United States Company which invlude the sales , profit , and other statistics product as well as the sales. in this presentation i have included the sales and profit distribution on the basis of the months , according to staties of US , Categories , Sub categories , and this is categorised by the years , segement and ship mode as well . This dashboard will help the company onwer to increase his /her sales profit and quantity of