

LIFE EXPECTANCY



Year

2000	2001	2002	2003	2004	2005	2006	2007	2008	2009	2010	2011	2012	2013	2014	2015
------	------	------	------	------	------	------	------	------	------	------	------	------	------	------	------

193

Count of Country

27.70

Max of thinness 1-19 years

0.00

Min of thinness 1-19 years

4.78

Average of thinness 1-19 years

89.00

Max of Life expectancy

0.00

Min of Life expectancy

68.99

Average of Life expectancy

87.30

Max of BMI

1.00

Min of BMI

38.32

Average of BMI

Adult Mortality by Status

400K

300K

200K

100K

0K

442K

41K

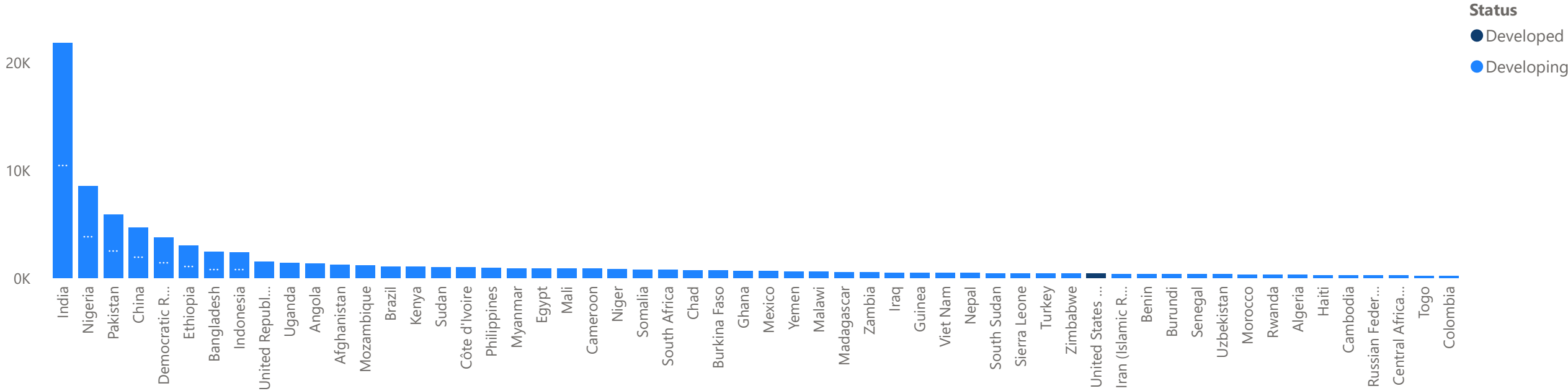
Developing

Developed

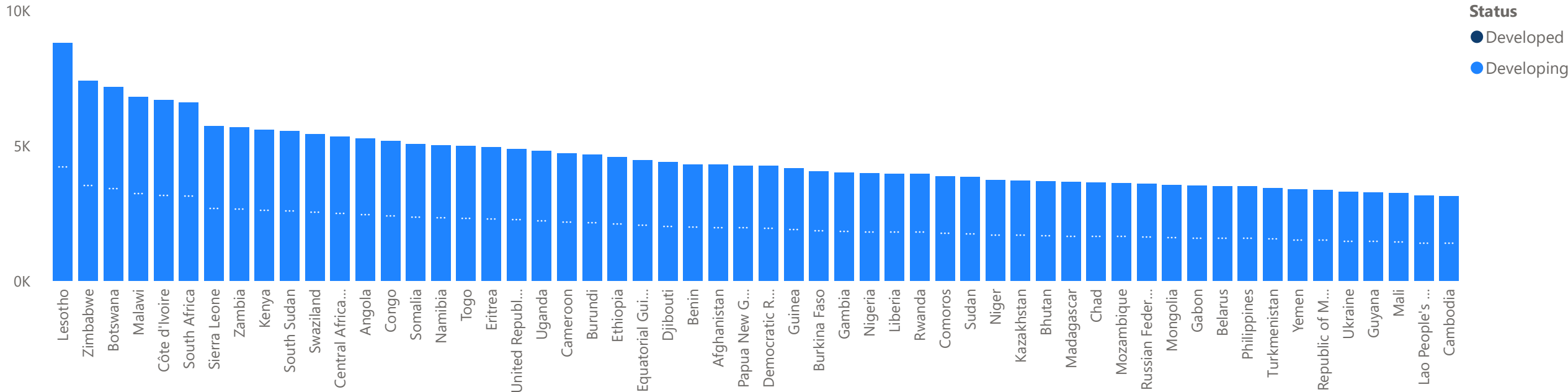
Life expectancy by Country



Infant deaths by Country and Status

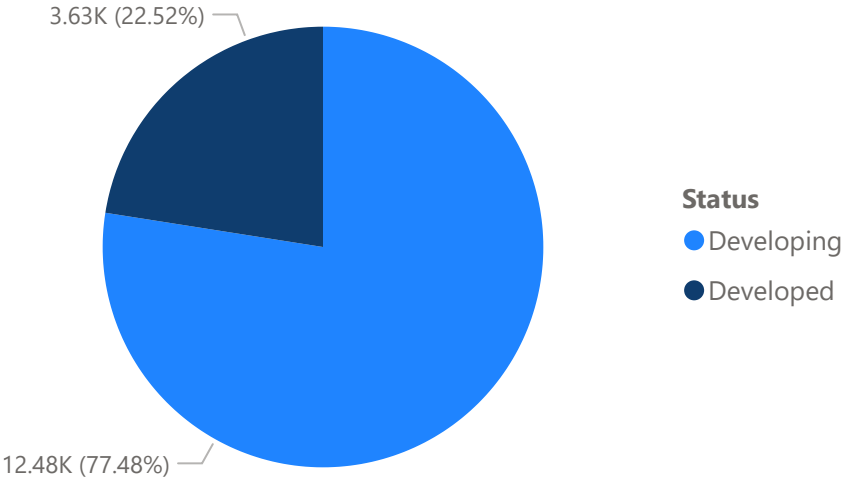


Adult Mortality by Country and Status

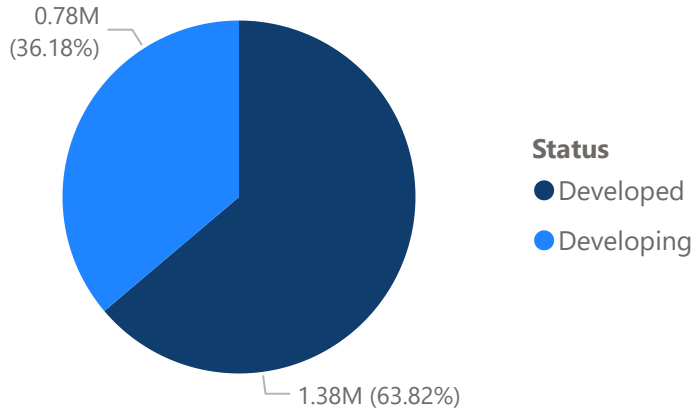


Country	Hepatitis B	Measles	Polio	under-five deaths	infant deaths	HIV/AIDS	Diphtheria	Alcohol
India	420.00	743267	1114	29000	21867	4.10	1073	29.13
Nigeria	472.00	826463	661	13633	8571	77.30	629	129.70
Pakistan	875.00	61477	1027	7376	5887	1.60	1134	0.39
China	1,287.00	1053727	1499	5600	4718	1.60	1493	62.73
Democratic Republic of the Congo	462.00	782763	890	5176	3752	29.10	670	21.36
Ethiopia	577.00	63174	818	4616	3004	43.60	739	16.12
Bangladesh	1,009.00	74399	1400	3225	2458	1.60	1484	0.15
Indonesia	1,177.00	259919	995	2986	2419	3.20	1158	1.03
United Republic of Tanzania	1,029.00	53577	1334	2291	1524	116.40	1195	53.74
Uganda	888.00	198314	1047	2222	1435	122.40	1038	120.76
Angola	632.00	56981	738	2122	1340	37.90	763	86.11
Afghanistan	1,033.00	37796	774	1721	1252	1.60	837	0.23
Mozambique	1,018.00	75760	1104	1716	1193	182.20	1025	18.99
Niger	424.00	247474	847	1691	845	18.60	837	1.37
Kenya	1,044.00	42302	1123	1578	1054	140.20	1128	24.03
Sudan	796.00	49728	1156	1546	1034	4.00	1158	21.87
Mali	873.00	13173	1000	1544	895	29.20	1072	6.57
Côte d'Ivoire	959.00	27332	1055	1389	984	75.00	1103	42.56
Total	193,043.00	7108762	240964	123501	89033	5,118.30	240304	12,630.25

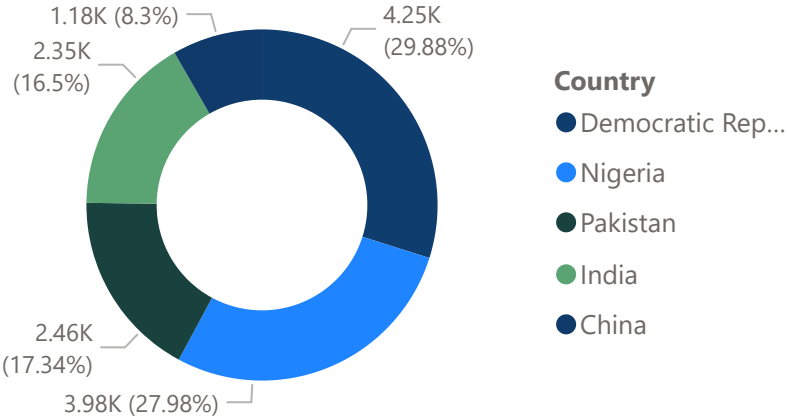
Total expenditure by Status



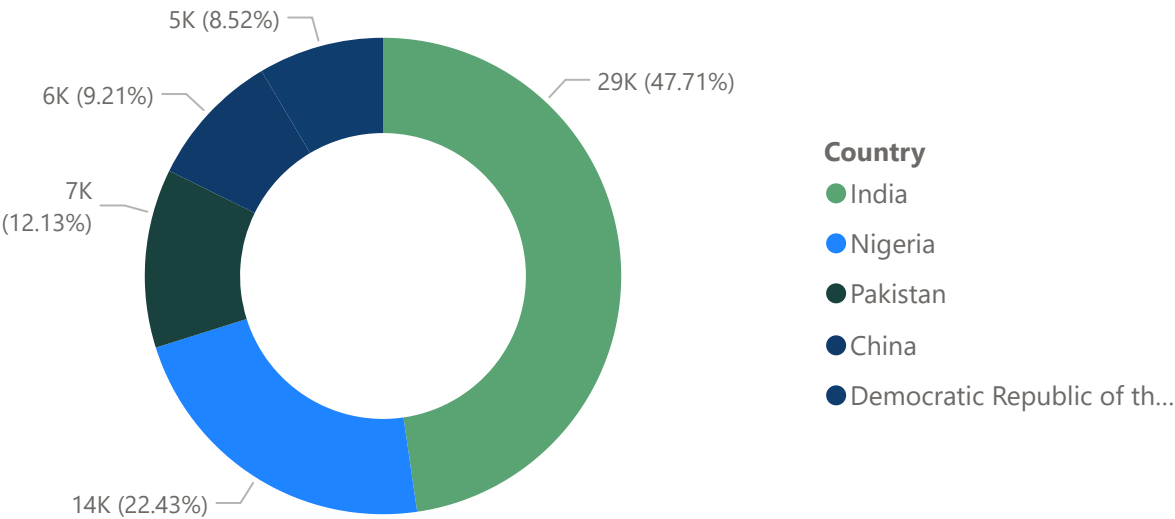
Percentage expenditure by Status



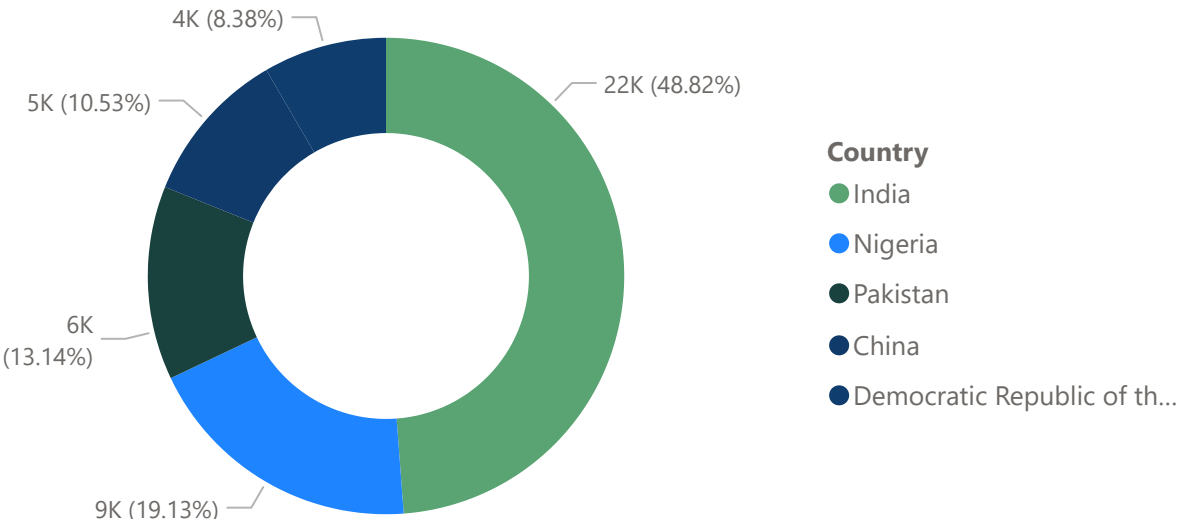
Adult Mortality by Country



Under-five deaths by Country



Infant deaths by Country



Status ● Developed ● Developing ● Sum of GDP

