

# Credit card Transaction Report

Interest earned

Total Transaction

Revenue

Total Transaction

7.84M

45M

55M

12K

IncomeGro...

All

Qtr

All

week\_num2

All

Agegroup

All

Card\_Category

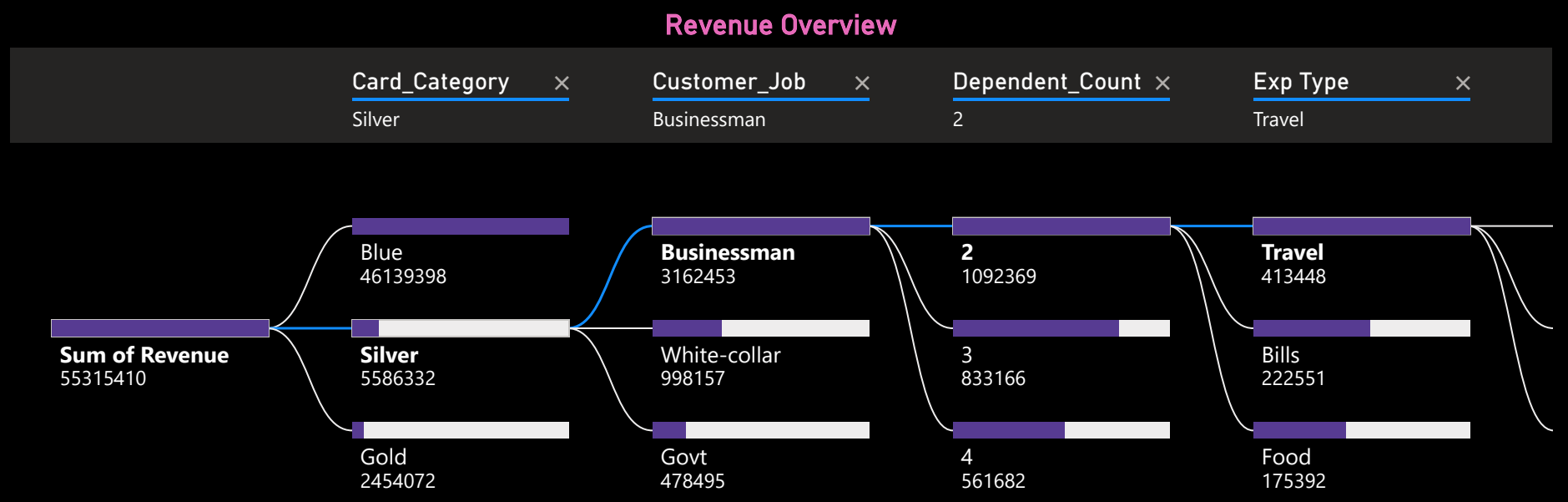
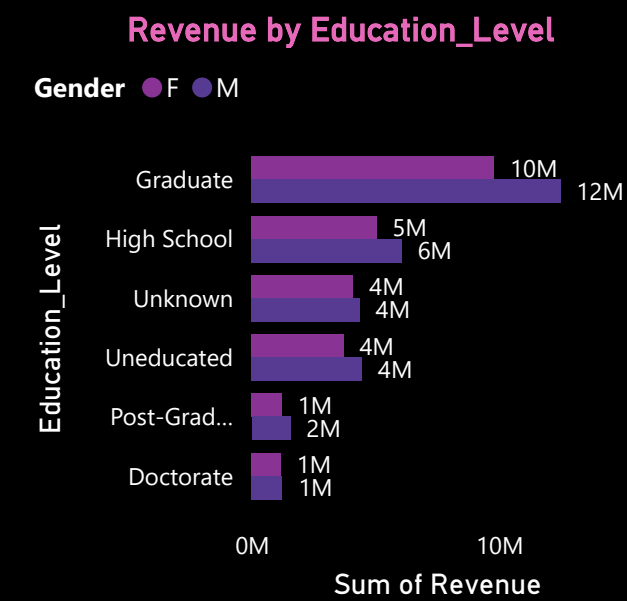
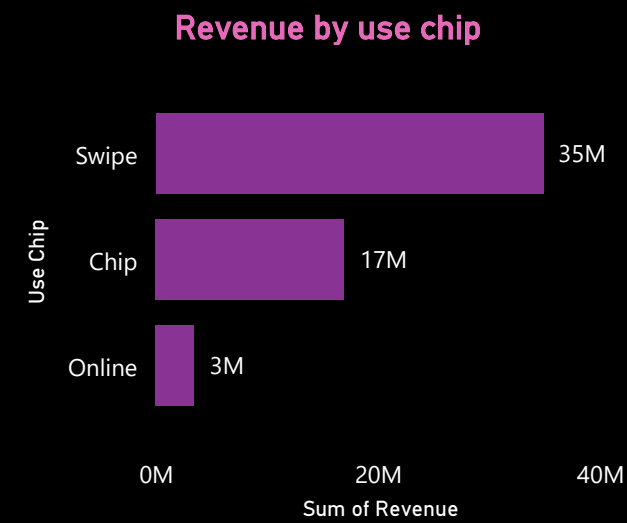
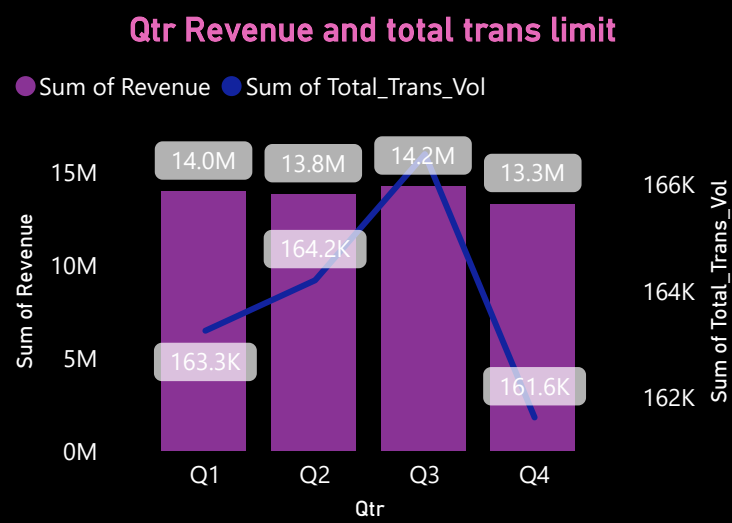
All

Gender

All

Transactions on each card

Card_Category	Sum of Revenue	Sum of Total_Trans_Amt	Sum of Interest_Earned
Blue	46139398	36957875	6,495,887.74
Silver	5586332	4586746	812,081.28
Gold	2454072	2024078	373,784.16
Platinum	1135608	953314	161,629.05
Total	55315410	44522013	7,843,382.23



# Credit card Customer Report

IncomeGro...

All

Qtr

All

week\_num2

All

Agegroup

All

Card\_Category

All

CSS

Income

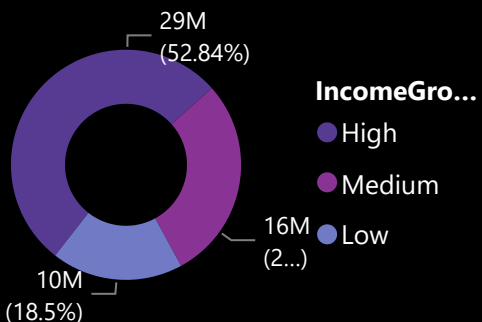
customers

Gender

All

3.19 576M 10.11K

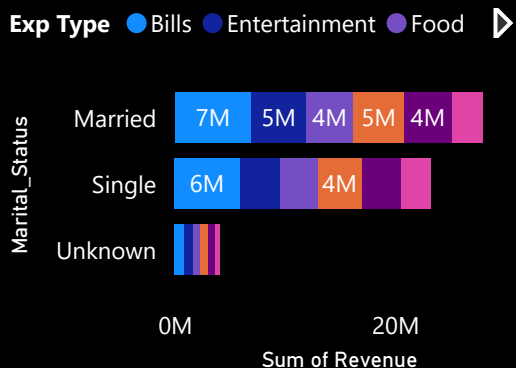
Sum of Revenue by IncomeGroup



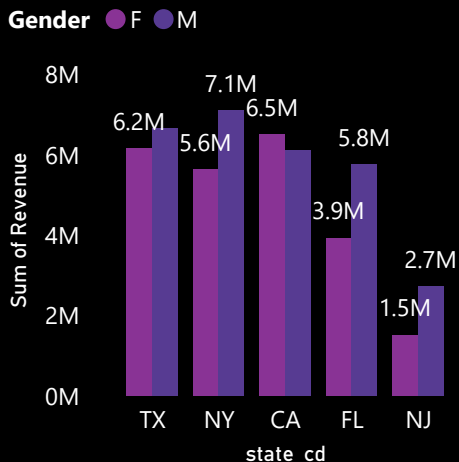
Transactions by cus. job profile

Customer_Job	Sum of Total_Trans_Amt	Sum of Income	Count of Dependent_Count
Businessman	14285412	186959919	1901
White-collar	8221742	103930055	1542
Govt	6507875	88773989	1525
Selfemployeed	6395026	75313288	2575
Blue-collar	5488838	72262158	1579
Retirees	3623120	48675030	986
Total	44522013	575914439	10108

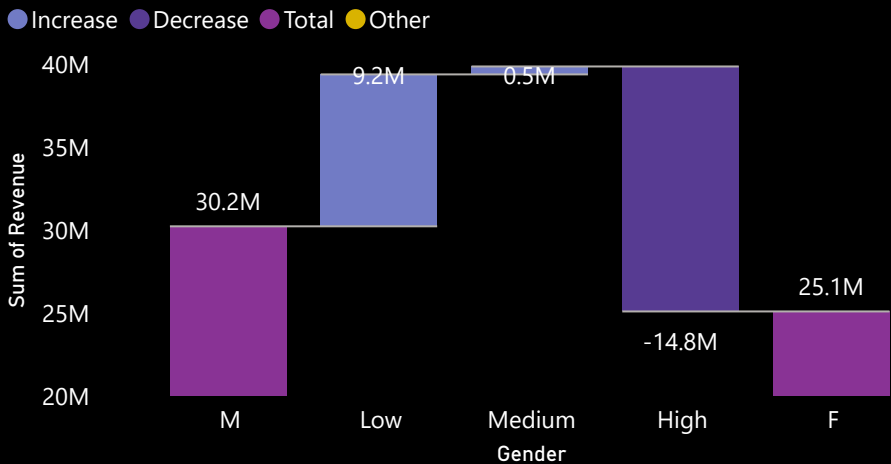
Revenue by Marital\_Status



Revenue by state



Sum of Revenue by Gender and IncomeGroup



Revenue Analysis

