

# NIKITA ECOMMERCE SALES DASHBOARD

438K

Sum of Amount

5615

Sum of Quantitv

37K

Sum of Profit

121K

Sum of AOV

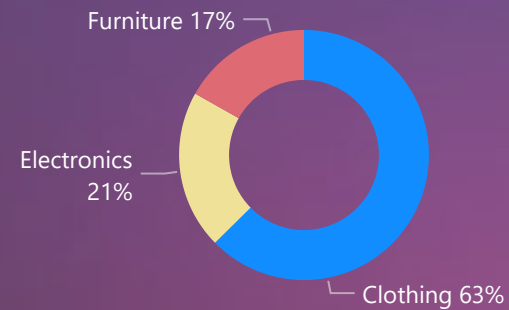
## Sum of Amount by State

Sum of Profit 1.96K 7.38K



0.0M 0.1M

## Sum of Quantity by Category



Quarter

Qtr 1

Qtr 2

Qtr 3

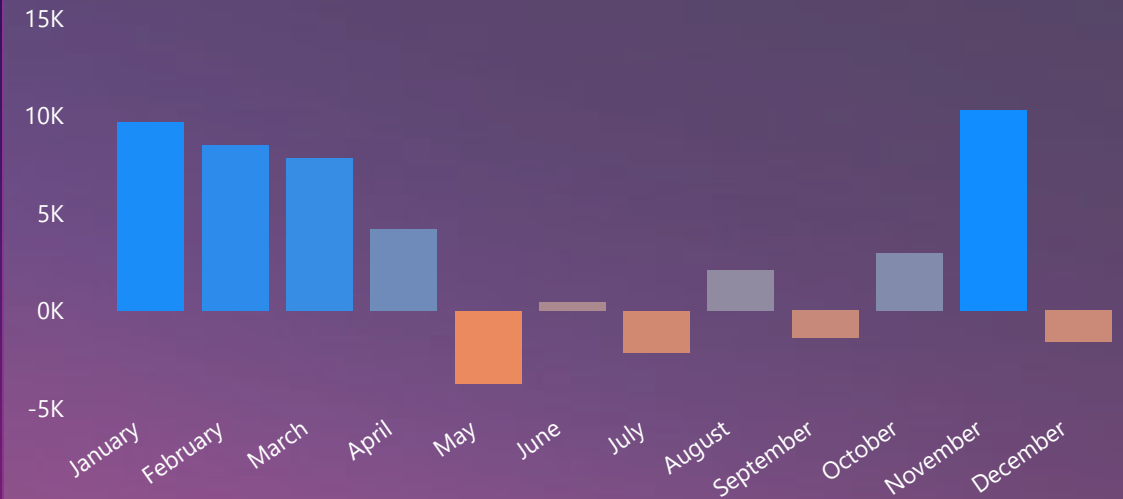
Qtr 4

State

All

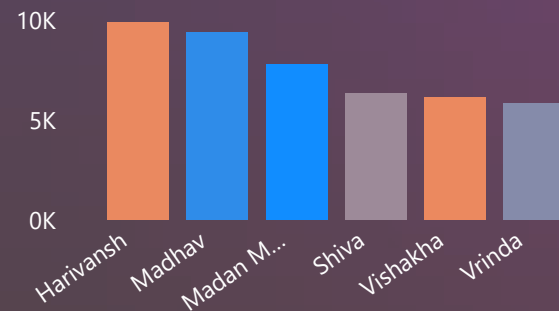
## Sum of Profit by Month

Sum of Profit -3.73K 10.25K

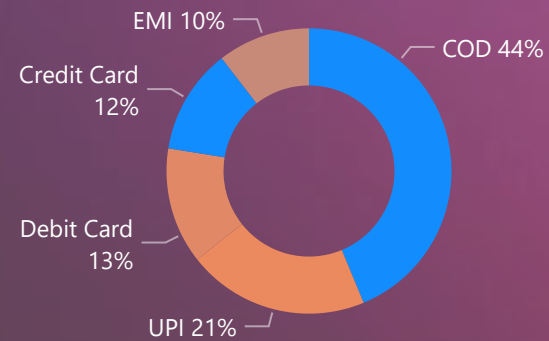


## Sum of Amount by CustomerName

Sum of Profit -0.17K 2.17K




## Sum of Quantity by PaymentMode



## Sum of Profit by Sub-Category

Sum of Profit 3.14K 8.61K



0K

5K

...