

# ORDERS REPORT

Region



# of Orders  
9,994



#of Customers  
793

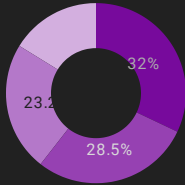


#of States  
49

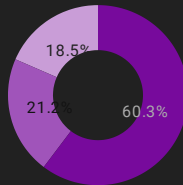


#of Segments  
3

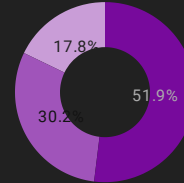
# OF ORDERS BY REGION



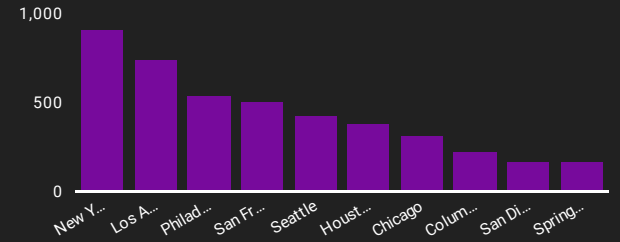
# OF ORDERS BY CATEGORY



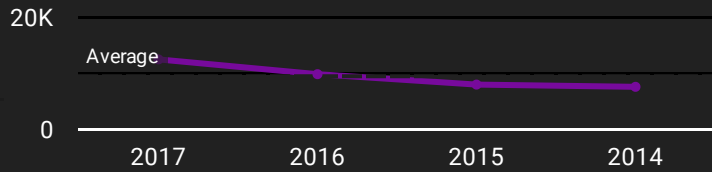
# OF ORDERS BY SEGMENT



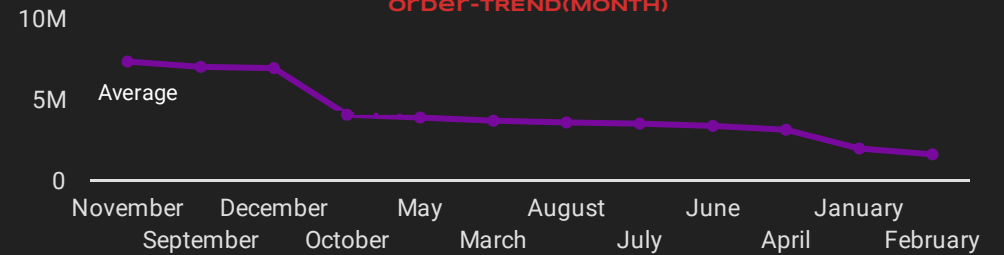
# OF ORDERS BY CITY



ORDERS-TREND (YEAR)



order-TREND(MONTH)



Order Date	Order ...	Quantity ▾	State	Region	Quantity ▾	Customer ID	Quantity ▾
1. Sep 20, 2017	CA-201...	52	1. California	West	7,667	1. JD-15895	150
2. Sep 13, 2016	CA-201...	46	2. New York	East	4,224	2. WB-21850	146
3. Dec 8, 2017	CA-201...	46	3. Texas	Central	3,724	3. JL-15835	143
4. Oct 31, 2014	CA-201...	45	4. Pennsylvania	East	2,153	4. PP-18955	138
5. Dec 11, 2016	CA-201...	43	5. Washington	West	1,883	5. SC-20725	133