

TO CREATE, UPDATE, OR DELETE A VACATION:

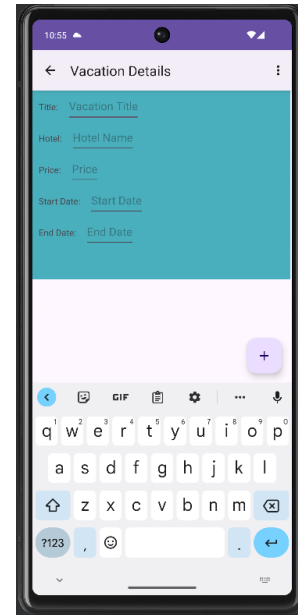


Click Button

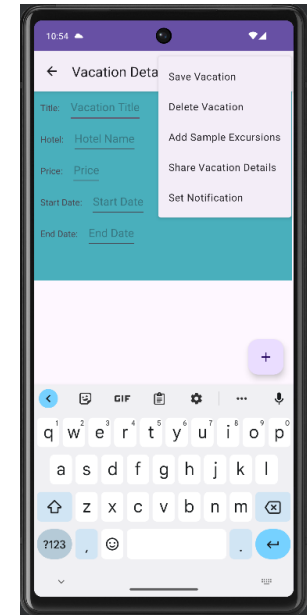
Click on Vacation
to Update an
EXISTING
Vacation



To add NEW
Vacation,
Click Button

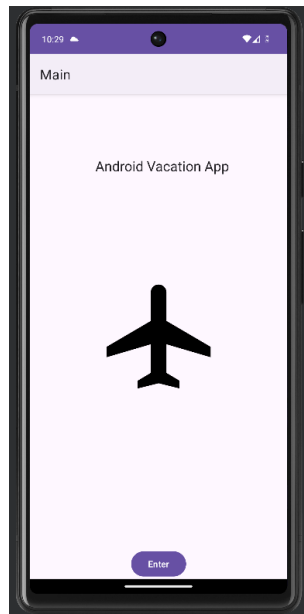


Enter Vacation Details
or Update them if
Vacation already Exists



Use Menu to Save,
Update, Share, Notify, or
Delete Vacation

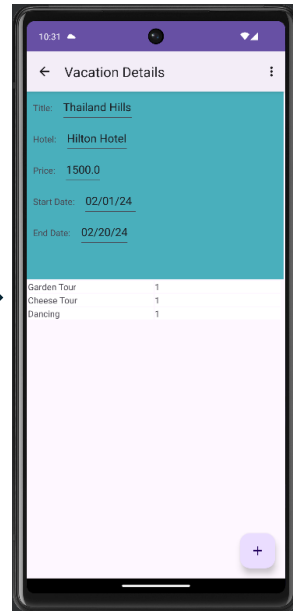
TO CREATE, UPDATE, OR DELETE AN EXCURSION:




Click Button

To Create NEW
Excursion, first
enter Vacation
Details

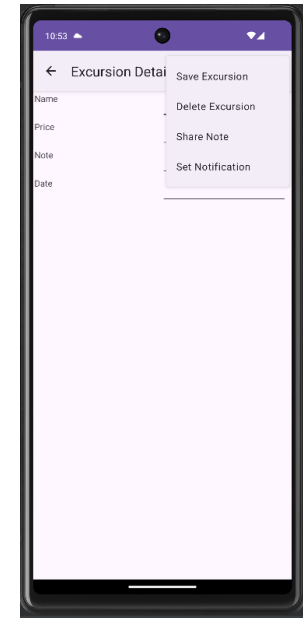
OR to
UPDATE
Excursion,
Click on
Excursion



After Vacation
Details have been
entered, Click
Button to Create
NEW Excursion



Enter Excursion Details
or Update them if
Excursion already Exists



Use Menu to Save,
Update, Share, Notify, or
Delete Excursion