

A JAVA FULL STACK DEVELOPMENTCAPSTONE
PROJECT



FoodBox

FoodBox

- **Version History:**

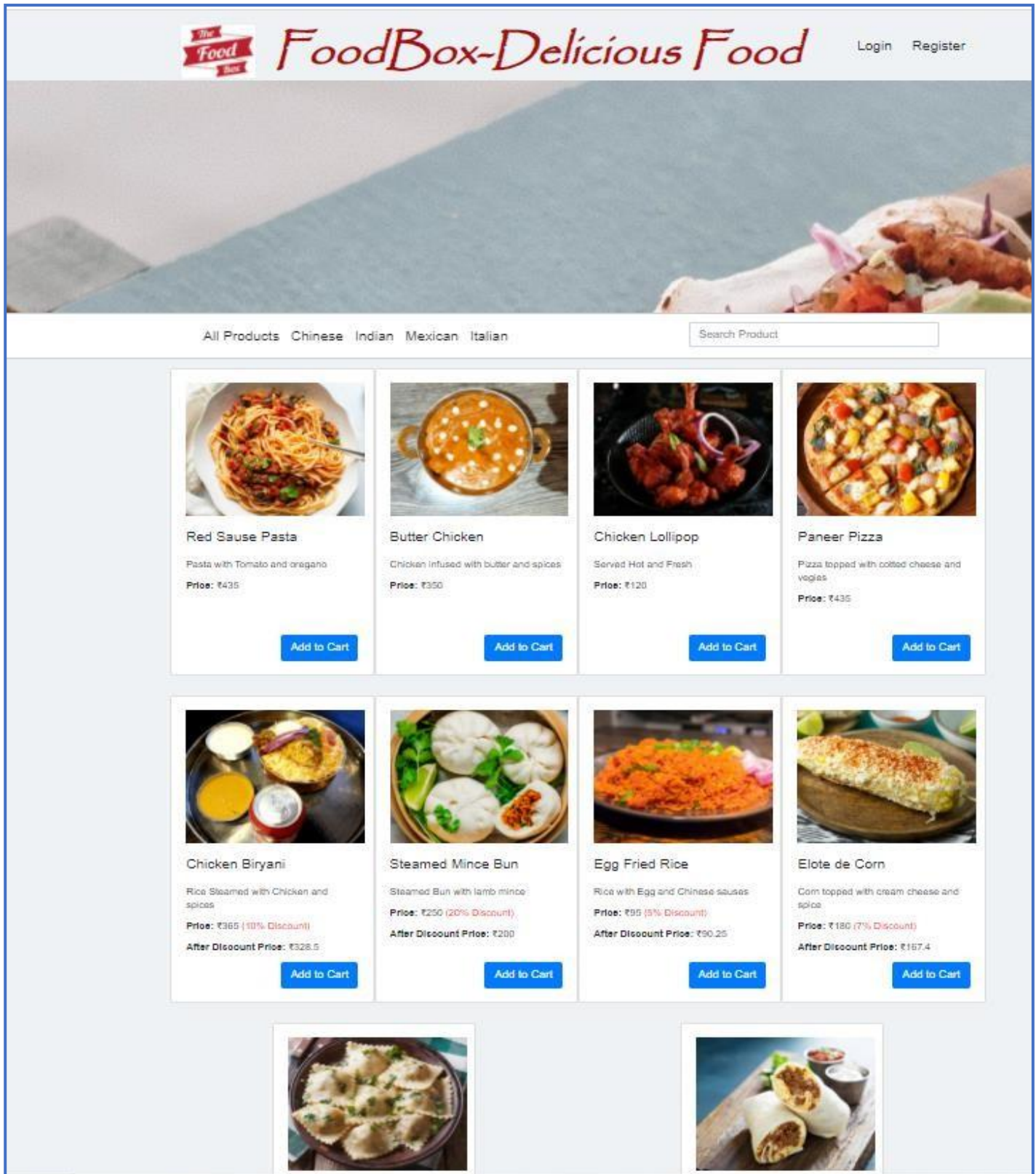
1.	Author Name	Niladri Chowdhury.
2.	Purpose	Screenshots of Application.
3.	Date	2nd June 2022.
4.	Project	Foodbox (Capstone Project)
5.	Contact	niladrichowdhury87@gmail.com

Contents.

1. Project Outputs.....	3
-------------------------	---

1.Project Outputs.

A. Home Page.



Add to Cart

Add to Cart

Free & Fast Shipping

Our Super fast delivery partner make sure you get fastest and free doorstep delivery.

Support 24/7

We provide dedicated customer support team to resolve any kind of query.

Cards

Various gift cards are available for special occasion for your near and dear.

SUBSCRIBE

to our Newsletter to receive the latest news, sales and promos

Enter your email

SUBSCRIBE

Customer Service

Help Center

How to buy

Delivery

How to return

Payment Method

Shipping Method

FoodBox App

About Us

Terms and Conditions

Privacy Policy

FAQs

Our Story

Services

Contact us

Phone: +91 8805364132

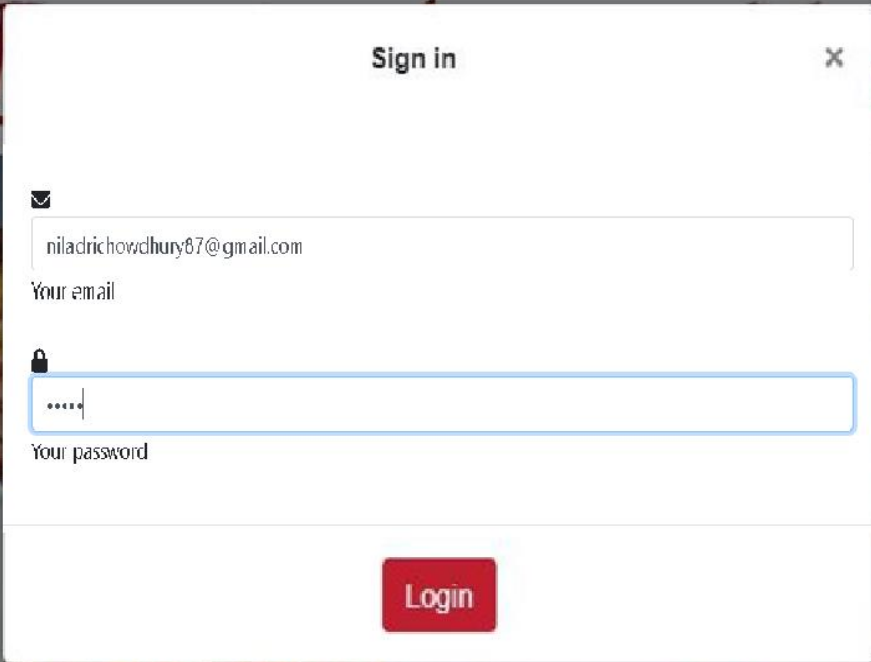
Email: FoodBox@gmail.com

Mon-Fri: 9.00 am - 8.00 pm

Saturday: 10.00 am - 6.00 pm

Copyright © 2022 FoodBox All Rights Reserved Developer: [Niladri Chowdhury](#)

B. Login and Registration Page.



Sign in ×

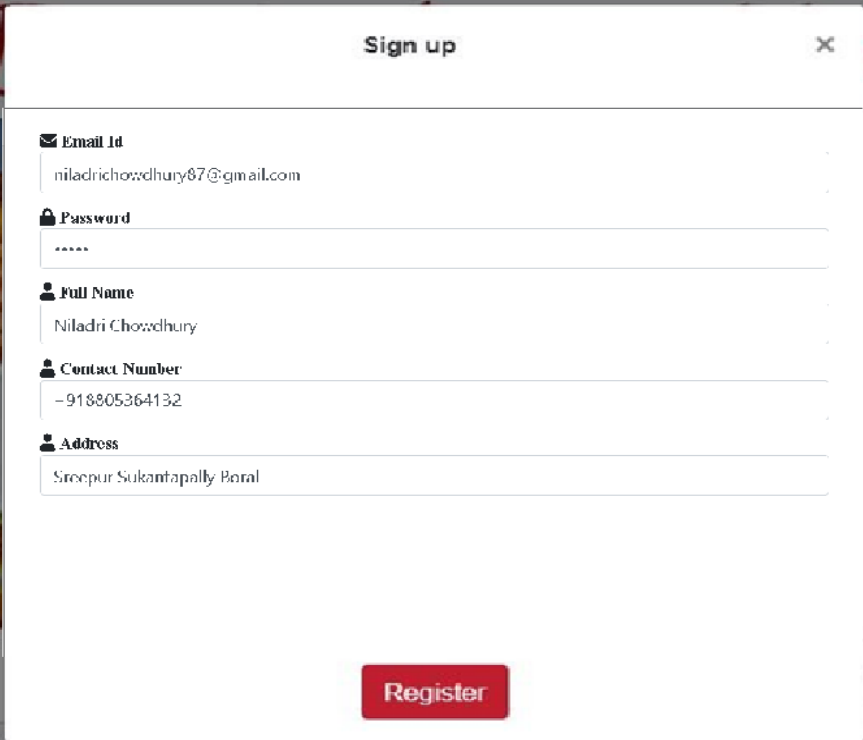
☒

Your email

Your password

Login

The image shows a 'Sign in' modal form overlaid on a website background. The form has a title 'Sign in' with a close button 'x'. It contains two input fields: one for email with a checkmark icon and one for password with a lock icon. The email field is filled with 'niladrichowdhury87@gmail.com' and the password field is filled with '.....'. Below the fields are labels 'Your email' and 'Your password'. At the bottom is a red 'Login' button. The background shows a blurred image of food and the words 'Login' and 'Register' in the top right corner.



Sign up ×

☒ **Email Id**

☒ **Password**

☒ **Full Name**

☒ **Contact Number**

☒ **Address**

Register

The image shows a 'Sign up' modal form overlaid on a website background. The form has a title 'Sign up' with a close button 'x'. It contains five input fields, each with a checkmark icon and a label: 'Email Id' (filled with 'niladrichowdhury87@gmail.com'), 'Password' (filled with '.....'), 'Full Name' (filled with 'Niladri Chowdhury'), 'Contact Number' (filled with '-918805364132'), and 'Address' (filled with 'Sreepur Sukantapally Boral'). Below the fields are labels 'Your email', 'Your password', 'Your name', 'Your contact number', and 'Your address'. At the bottom is a red 'Register' button. The background shows a blurred image of food and the words 'Login' and 'Register' in the top right corner.

C. Admin Login Page.

Welcome to Admin Login !

Username

Password

Login

D. Manage Users , Products , Purchases.

<div>Manage Products Manage Users Manage Purchases Logout</div>				
Users List		<input type="text" value="Search Customer"/>		
Email	Name	Contact No	Address	Actions
niladrichowdhury87@gmail.com	Niladri Chowdhury	+918805364132	Sreepur Sukantapally Boral	View active Orders Delete
tusharkhillare2015@gmail.com	Tushar Ashok khillare	+918805364132	House no. 163 Tungarli Inavala	View active Orders Delete

Searching and Sorting:

Users List

Email	Name	Contact No	Address	Actions
tusharkhillare2015@gmail.com	Tushar Ashok khillare	+918805364132	House no. 163 Tungarli lonavala	View active Orders Delete

Manage Products:

The Foodbox

Manage Products

Manage Users

Manage Purchases

Product List

Add Product

Name	Description	Category	Price	Discount	Final price	Availability	ImagePath	Actions
Red Sause Pasta	Pasta with Tomato and oregano	Italian	₹435	0%	₹435	✓	/assets/images/redPasta.jpg	<div>Update</div> <div>Delete</div>
Butter Chicken	Chicken infused with butter and spices	Indian	₹350	0%	₹350	✓	/assets/images/ButterChicken.png	<div>Update</div> <div>Delete</div>
Chicken Lollipop	Served Hot and Fresh	Indian	₹120	0%	₹120	✓	/assets/images/ChickenLollipop.jpg	<div>Update</div> <div>Delete</div>
Paneer Pizza	Pizza topped with cotted cheese and vegies	Italian	₹435	0%	₹435	✓	/assets/images/paneerpizza.jpg	<div>Update</div> <div>Delete</div>
Chicken Biryani	Rice Steamed with Chicken and spices	Indian	₹365	10%	₹328.5	✓	/assets/images/biryani.jpg	<div>Update</div> <div>Delete</div>
Steamed Mince Bun	Steamed Bun with lamb mince	Chinese	₹250	20%	₹200	✓	/assets/images/buns.jpg	<div>Update</div> <div>Delete</div>
Egg Fried Rice	Rice with Egg and Chinese sauses	Chinese	₹95	5%	₹90.25	✓	/assets/images/EggfriedRice.jpg	<div>Update</div> <div>Delete</div>
Elote de Corn	Corn topped with cream cheese and spice	Mexican	₹180	7%	₹167.4	✓	/assets/images/elote.jpg	<div>Update</div> <div>Delete</div>
Ravioli	Ravioli pasta filled with veg mince	Italian	₹200	18%	₹164	✓	/assets/images/ravioli.jpg	<div>Update</div> <div>Delete</div>
Burrito	Wrapped Tortilla with Meat mince and Mayo	Mexican	₹350	0%	₹350	✓	/assets/images/Burrito.jpg	<div>Update</div> <div>Delete</div>

Add Product:

The screenshot shows a 'Product Details' modal form for adding a new product. The form fields are as follows:

- Name:** Chicken Lollipop
- Description:** Served Hot and Fresh
- Category:** Indian (dropdown menu)
- Price:** 120
- Discount:** 0
- Availability:** Yes (radio button selected), No (radio button unselected)
- Image Link:** (empty text field)

At the bottom of the modal are 'Close' and 'Add' buttons. In the background, a 'Manage Products' table is visible with columns for 'Availability' and 'ImagePath'. The table contains several rows of product data, including 'redPasta.jpg', 'ButterChicken.png', 'ChickenLollipop.jpg', 'paneerpizza.jpg', 'biryani.jpg', 'buns.jpg', 'EggfriedRice.jpg', 'elote.jpg', 'ravioli.jpg', and 'Burrito.jpg'.

Update Product:

The screenshot shows the 'Product Details' modal form for updating an existing product. The form fields are as follows:

- Name:** Chicken Lollipop
- Description:** Served Hot and Fresh
- Category:** Indian (dropdown menu)
- Price:** 120
- Discount:** 0
- Availability:** Yes (radio button selected), No (radio button unselected)
- Image Link:** .\assets\images\ChickenLollipop.jpg

At the bottom of the modal are 'Close' and 'Update' buttons. The 'Update' button is circled in blue.

Delete Product:

Product deleted successfully.....

The screenshot shows a web application interface. A modal dialog box is open, displaying the message "localhost:4200 says Product Deleted" with an "OK" button. In the background, there is a navigation bar with links for "Manage Products", "Manage Users", and "Manage Purchases". Below the navigation bar is a table listing products. The table has columns for Category, Price, Discount, Final price, Availability, ImagePath, and Action. The Action column contains "Update" and "Delete" buttons for each product row.

Category	Price	Discount	Final price	Availability	ImagePath	Action
Italian	₹435	0%	₹435	✓	./assets/images/redPasta.jpg	<button>Update</button> <button>Delete</button>
Indian	₹350	0%	₹350	✓	./assets/images/ButterChicken.png	<button>Update</button> <button>Delete</button>
Indian	₹120	0%	₹120	✓	./assets/images/ChickenLollipop.jpg	<button>Update</button> <button>Delete</button>
Italian	₹435	0%	₹435	✓	./assets/images/paneerpizza.jpg	<button>Update</button> <button>Delete</button>
Indian	₹365	10%	₹328.5	✓	./assets/images/biryani.jpg	<button>Update</button> <button>Delete</button>

Manage Purchases:

Users List						<input type="text" value="Search Purchase"/>
Transaction Id	Date of Purchase	Product Name	Quantity	Total Cost	Customer Email	Action
TFIB145844680008	2022-02-22	Chicken Lollipop	1	120	niladrichowdhury87@gmail.com	<button>Delete</button>
TFIB282647128916	2022-02-22	Paneer Pizza	1	435	niladrichowdhury87@gmail.com	<button>Delete</button>

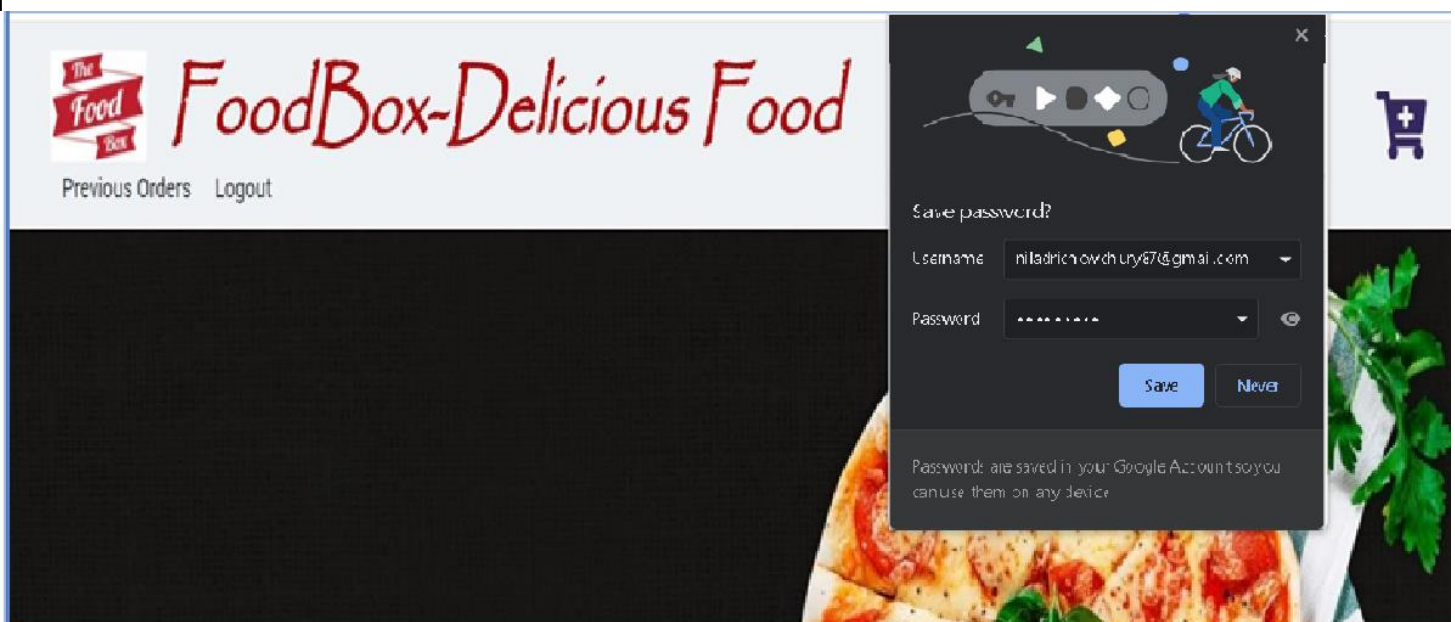
E. View Previous Active Orders.

Previous Orders ✕

Product Name	Quantity	Cost	Purchase Data	Transaction Id
Paneer Pizza	1	435	2022-02-22	TFIB282647128916
Chicken Lollipop	1	120	2022-02-22	TFIB145844680008

Close

F. User Login.



G. Add Cart / View Cart.



FoodBox-Delicious Food




[Previous Orders](#) [Logout](#)

Sr.No	Product Name	Product Image	Category	Price	Quantity	Total	Action
1	Paneer Pizza		Italian	₹435	- 1 +	₹435	

[Empty Cart](#) [Shop More](#) [CheckOut](#) **Grand Total : \$435**
Delivery charges will be applied

My Cart:

My Cart



Your cart is empty

Add item into it now

[Shop Now](#)

H. Payment Gateway Page.

Credit Card Checkout

Name on the card

Niladri Chowdhury

Card Number

5713-2210-4500-9715 /

Expiry date

02/24

CVV/CVC

...

Transaction Id


TF1B660444569218

Payment amount

₹ 227.4

Delivery charges included

PAY



Payment Status:



Your order Confirmed!

Hello,

You order has been confirmed and will be shipped in next two hours!

Order Date	Transaction Id	Payment	Shipping Address
2/25/22	TFIB660444569218		

Subtotal	₹167.4
----------	--------

Shipping Fee	₹60
--------------	-----

Total	₹227.4
--------------	---------------

We will be sending shipping confirmation email when the item shipped successfully!

Thanks for shopping with us!

[Print Order](#)

[Shop More](#)

TESTING AND DEVOPS USING JENKINS

Jenkins Build triggered successfully:

Back to Project

Status

Changes

Console Output

View as plain text

Edit Build Information

Delete build '#1'

Git Build Data

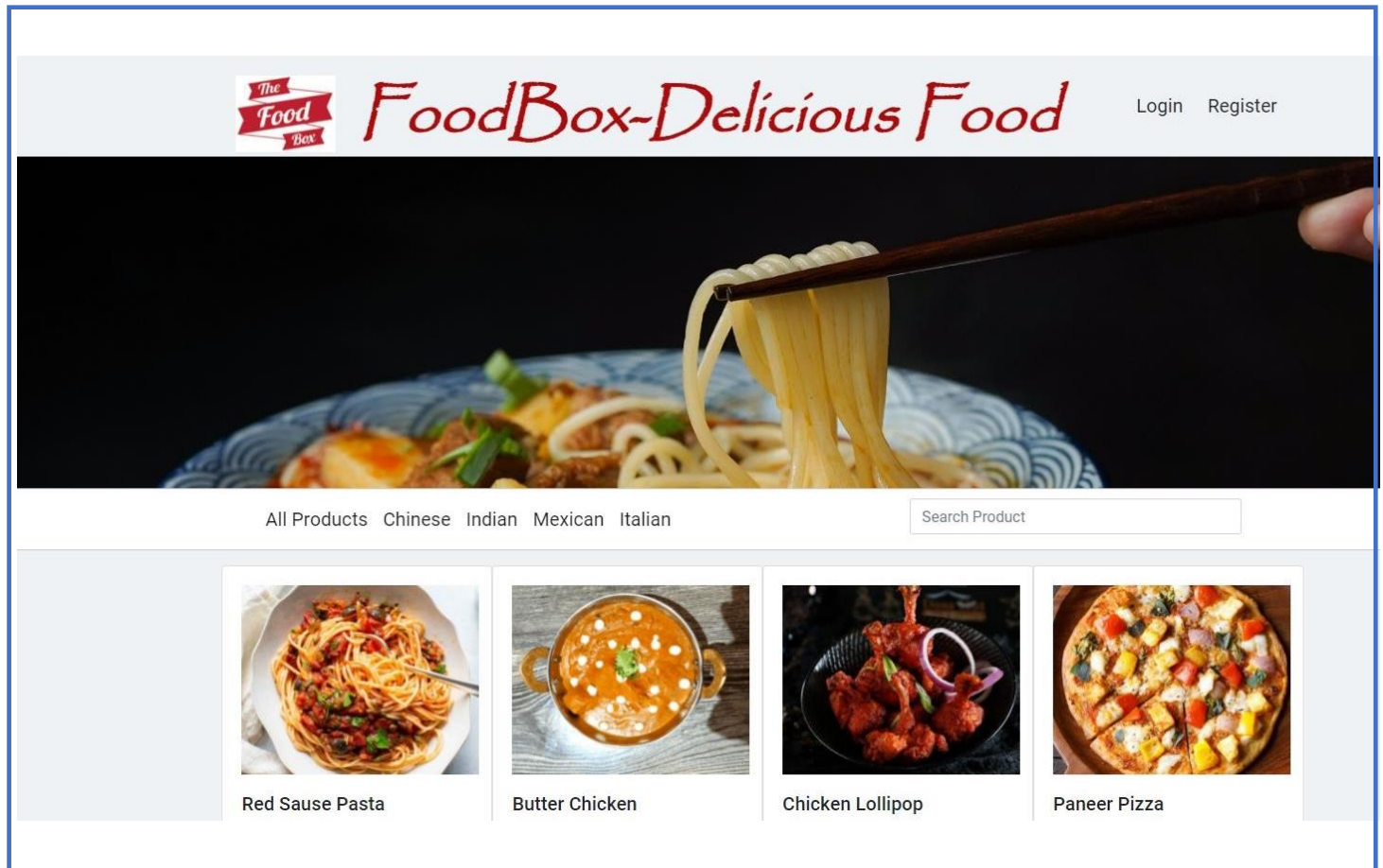
No Tags

Console Output

```
Started by user admin
Running as SYSTEM
Building in workspace /var/lib/jenkins/workspace/Capstone_Medi7
The recommended git tool is: NONE
using credential GithubCredentials
Cloning the remote Git repository
Cloning repository https://github.com/Gowri37/springbootecommerce.git
> /usr/bin/git init /var/lib/jenkins/workspace/Capstone_Medi7 # timeout=10
Fetching upstream changes from https://github.com/Gowri37/springbootecommerce.git
> /usr/bin/git --version # timeout=10
> git --version # 'git version 2.7.4'
using GIT_ASKPASS to set credentials git
> /usr/bin/git fetch --tags --progress https://github.com/Gowri37/springbootecommerce.git +refs/heads/*:refs/remotes/origin/* # timeout=10
> /usr/bin/git config remote.origin.url https://github.com/Gowri37/springbootecommerce.git # timeout=10
> /usr/bin/git config --add remote.origin.fetch +refs/heads/*:refs/remotes/origin/* # timeout=10
Avoid second fetch
> /usr/bin/git rev-parse refs/remotes/origin/master^{commit} # timeout=10
> /usr/bin/git rev-parse refs/remotes/origin/origin/master^{commit} # timeout=10
Checking out Revision 8914b894b83cd162aa096b45b9438c6b574515eb (refs/remotes/origin/master)
> /usr/bin/git config core.sparsecheckout # timeout=10
> /usr/bin/git checkout -f 8914b894b83cd162aa096b45b9438c6b574515eb # timeout=10
Commit message: "fix syntax"
First time build. Skipping changelog.
[Capstone_Medi7] $ /usr/share/maven/bin/mvn clean package
[INFO] Scanning for projects...
[INFO]
[INFO] -----
[INFO] Building springbootecommerce 0.0.1-SNAPSHOT
[INFO] -----
Downloading: https://repo.maven.apache.org/maven2/org/apache/maven/plugins/maven-compiler-plugin/3.5.1/maven-compiler-plugin-3.5.1.pom
2/10 KB
3/10 KB
-----
```

```
Downloaded: https://repo.maven.apache.org/maven2/net/java/dev/jna/jna-platform/5.5.0/jna-platform-5.5.0.jar (2620 KB at 8878.2 KB/sec)
[INFO] Replacing main artifact with repackaged archive
[INFO] -----
[INFO] BUILD SUCCESS
[INFO] -----
[INFO] Total time: 30.121 s
[INFO] Finished at: 2020-09-19T18:26:12+00:00
[INFO] Final Memory: 38M/319M
[INFO] -----
Finished: SUCCESS
```

PROJECT SCREENS POST TESTING AND JENKINS DEPLOYMENT:



Welcome to Admin Login !

Username

Niladri

Password

.....

Login

THANK YOU So Much
