



Glyco-iQ

NON-INVASIVE
GLUCOMETER

By Synop

Glyco-iQ

Welcome Username. Now let's connect
your Glyco-iQ device



Allow **Bluetooth** to find, connect to,
and determine the relative position of
nearby devices?

Cancel

Allow

Verification Serial Number

Please enter the serial number from your
product Glyco-iQ

Enter Serial number:

Verify

Verification Serial Number

Please enter the serial number from your
product Glyco-iQ

Enter Serial number:



Verify

Verification Serial Number

Please enter the serial number from your
product Glyco-iQ

Enter Serial number:


G2022F4SerialNumber



Verify

Glyco-iQ

Welcome Username. Now let's connect
your Glyco-iQ device



Scanning your devices ...



Welcome Username. Now let's connect
your Glyco-iQ device



Discoverable Bluetooth devices

-
- | | |
|----------------|---------|
| glycoiq_200345 | Connect |
| Unknown name | Connect |
| JBL-B2019 | Connect |
| Unknown 231 | Connect |

Scanning your devices ...

Glyco-iQ

Welcome Username. Now let's connect
your Glyco-iQ device



Discoverable Bluetooth devices



Glyco-iQ **Bluetooth** connected with
your device successfully

Scanning your devices ...

Glyco-iQ




Measure Now



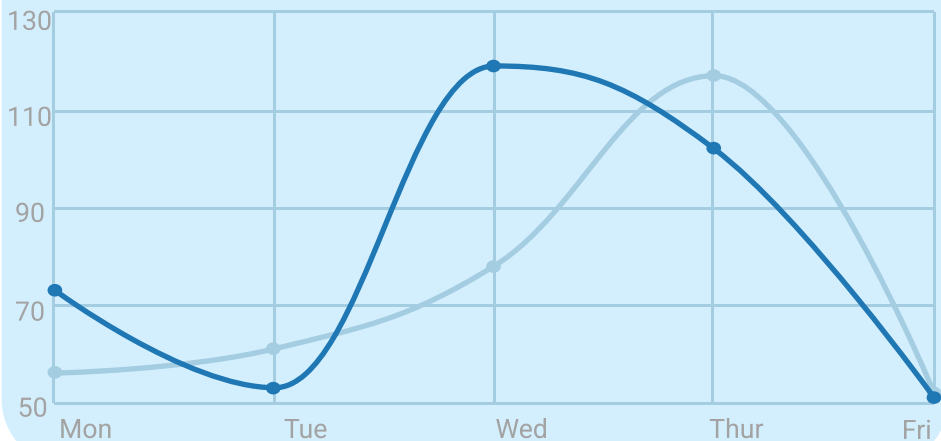
Glyco-iQ

Your Glucose Level

75 mg/dl



This Week



Glyco-iQ

Your glucose levels past days

Sunday, 2 March 2025	75 mg/dl
Saturday, 1 March 2025	80 mg/dl
Friday, 28 February	82 mg/dl
Thursday, 27 February	78 mg/dl
Wednesday, 26 February	78 mg/dl
Tuesday, 25 February	78 mg/dl
Monday, 24 February	78 mg/dl
Sunday, 23 February	78 mg/dl
Saturday, 22 February	78 mg/dl
Friday, 21 February	78 mg/dl
Thursday, 20 February	78 mg/dl

Share Records



Download Records

