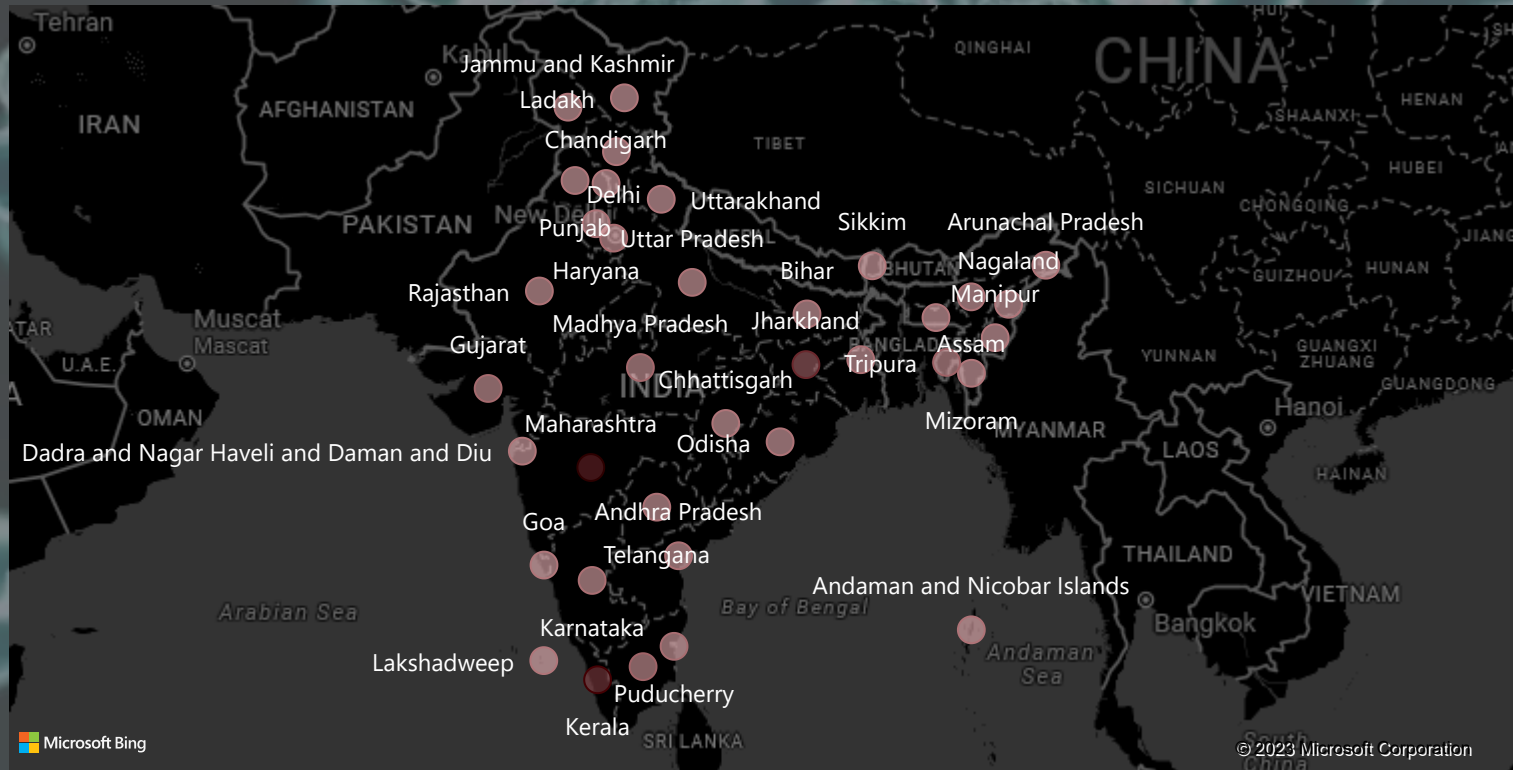


Covid-19 Analysis Dashboard

Sum of Confirmed by State



State wise Total Cases

State Wise Cases Analysis

State Wise Vaccination

Summary

- Explore our **COVID-19** Dashboard on Power BI, offering real-time insights since the virus's emergence on **January 30, 2020**.
- The first lockdown took place on March 29 , 2020 .
- With an overall mortality rate of **1.2%**, stay informed with dynamic visualizations for a comprehensive understanding of the ongoing impact on India .

Covid-19 Cases In India



13-02-2020 11-08-2021

Year

Select all

2020

2021

State/Union Territory

All

Total Confirm Cases

5452M

Total Cured cases

5046M

% of Recover

92.6%

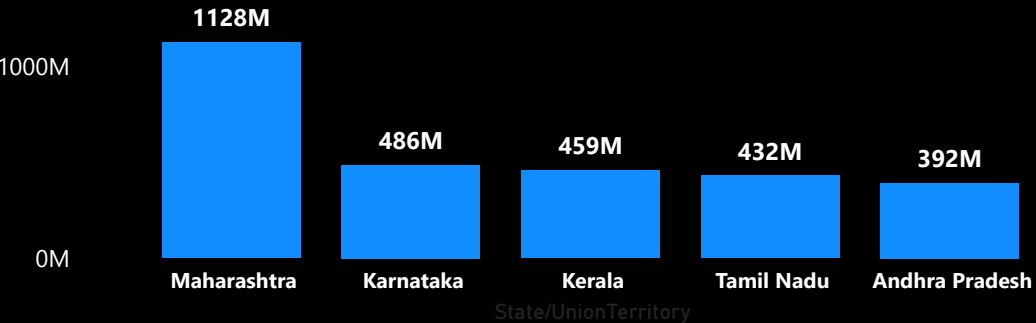
Death Cases

73M

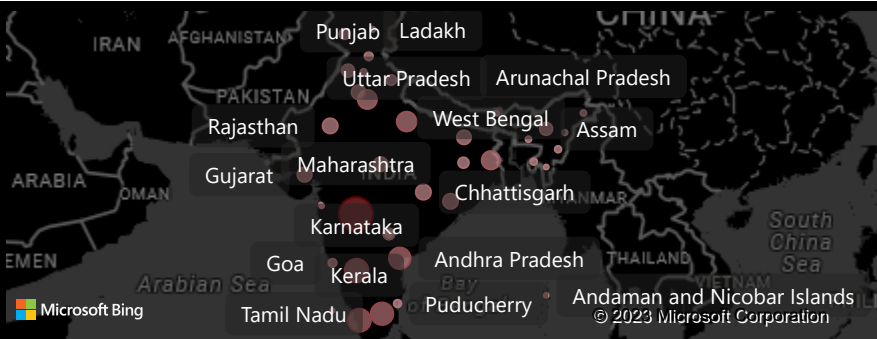
% of Death Cases

1.3%

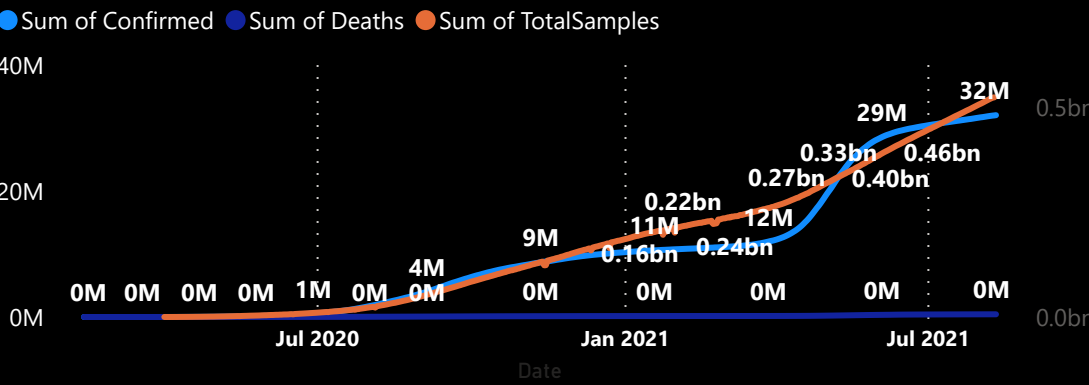
Sum of Confirmed by State/Union Territory



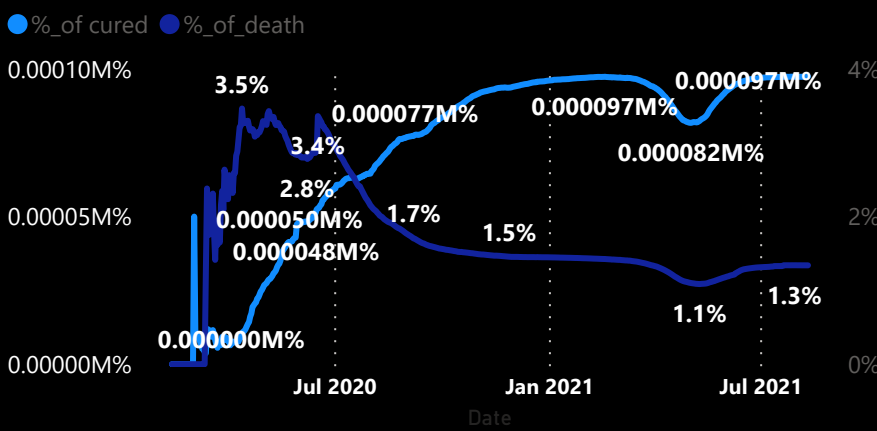
Sum of Confirmed and Sum of Deaths by State/Union Territory

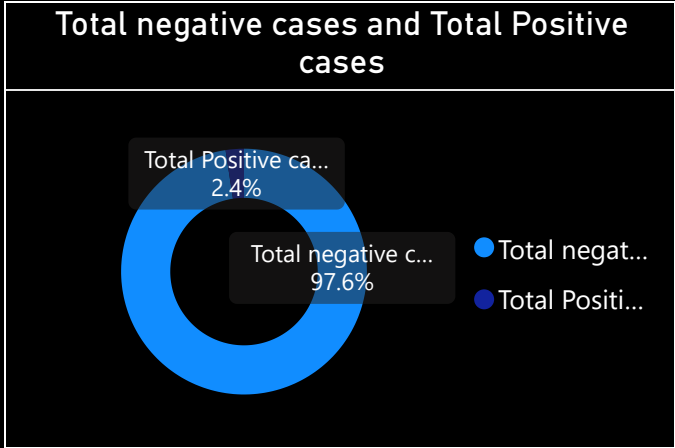


Sum of Confirmed, Sum of Deaths, Sum of Total Samples and Sum of Deaths by Date



%_of_cured, %_of_death by Date





Year

All

State/ Union Territory

All

Total Positive Cases

320M

Total Negative Cases


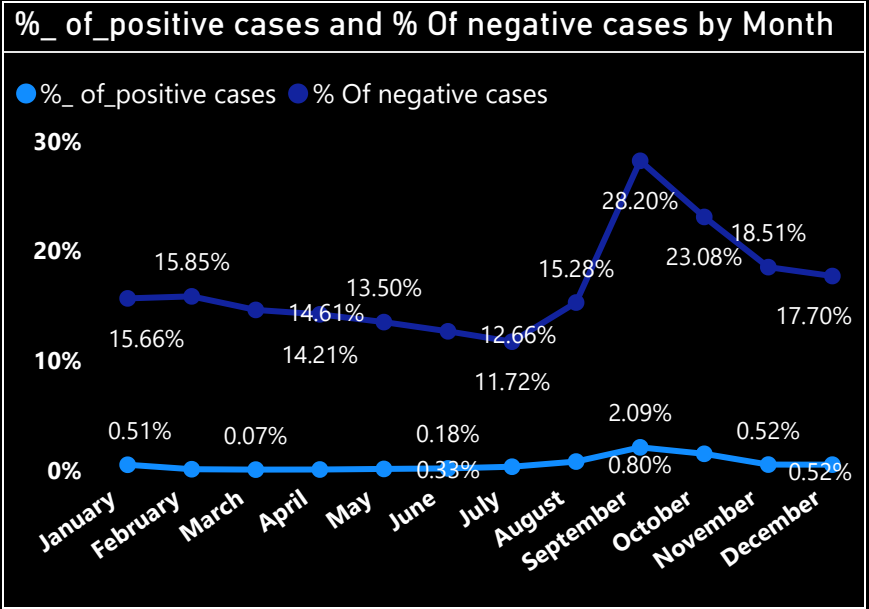
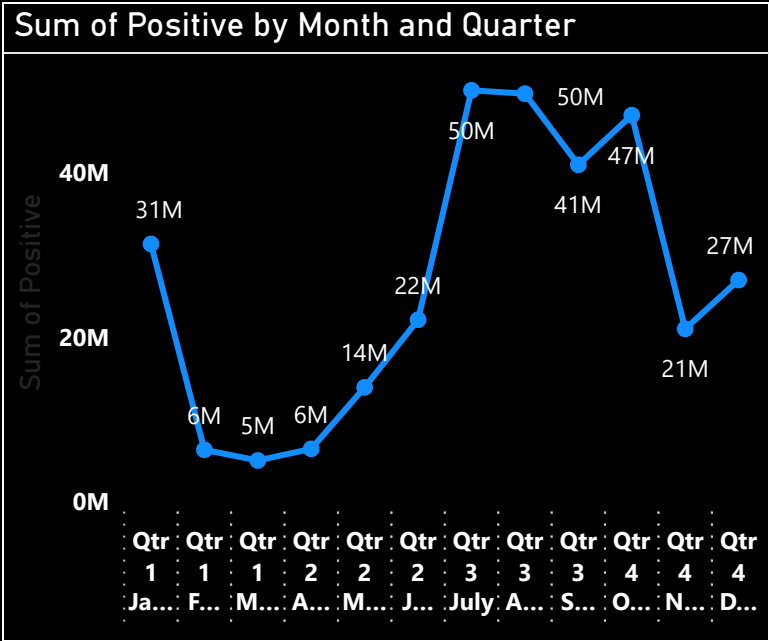
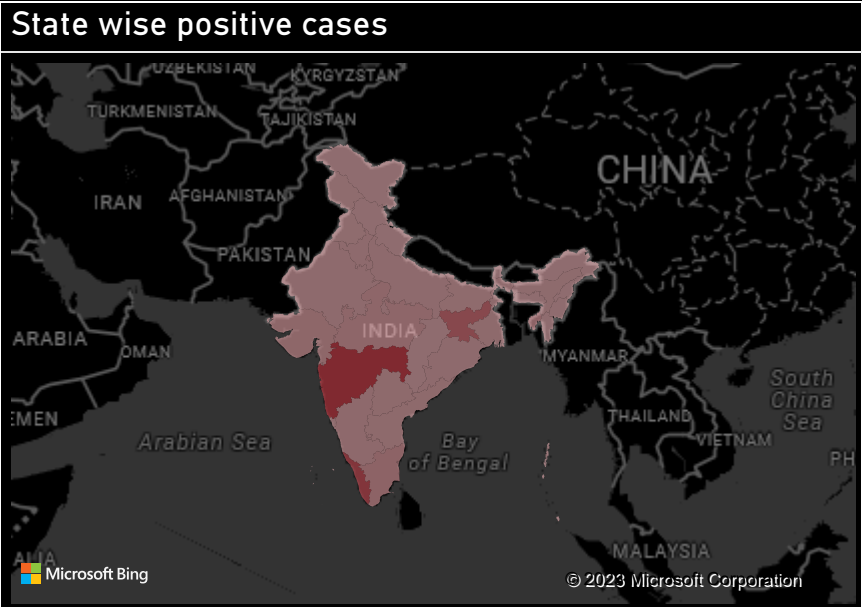
13bn

% of Positive cases

0.36%

% of Negative cases

14.83%



Total Covaxin Doses

8bn

Total Sputnik V Doses

29M

Total Covidshield Doses

62bn

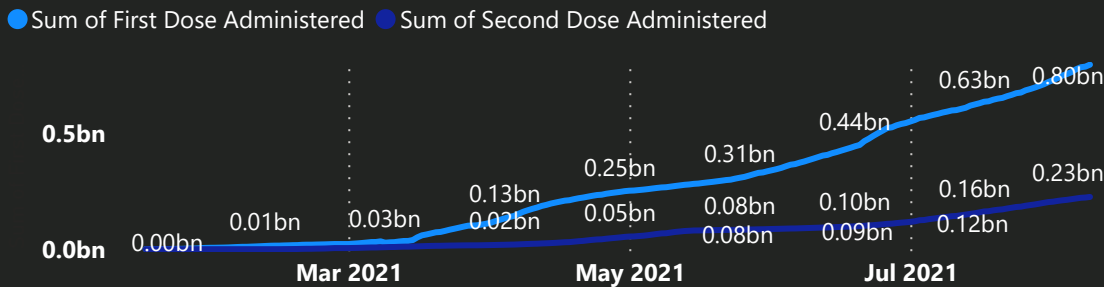
Sum of First dose administered

57bn

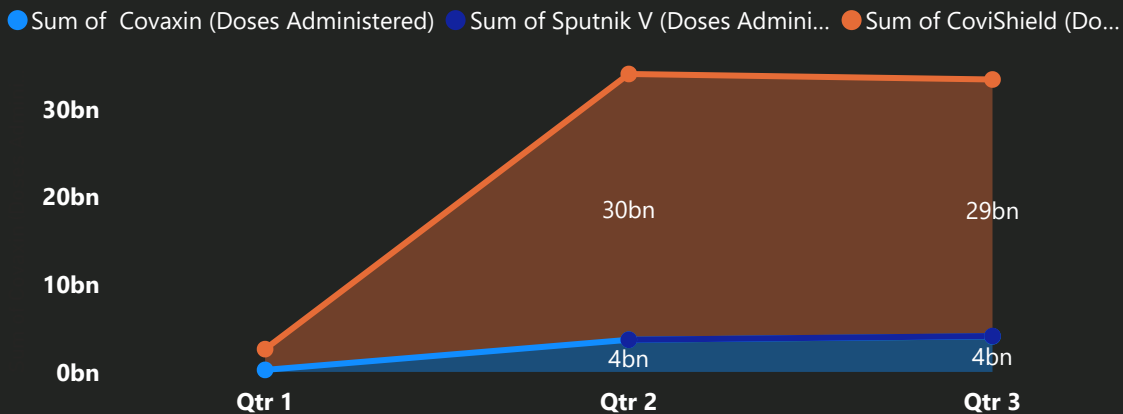
Sum of Second dose administered

14bn

Sum of First Dose Administered and Sum of Second Dose Administered by Year, Quarter, Month and Day



Sum of Covaxin (Doses Administered), Sum of Sputnik V (Doses Administered) and Sum of CoviShield (Doses Administered) by Quarter



16-01-2021

16-08-2021



Sum of Total Doses Administered

100%

70bn

Sum of First Dose Administered

57bn

Sum of Second Dose Administered

14bn

19.3%

State wise total Vaccinations

Month

All

State	Sum of Covaxin (Doses Administered)	Sum of CoviShield (Doses Administered)	S
Andaman and Nicobar Islands	0	20511428	
Andhra Pradesh	263695249	1323987110	
Arunachal Pradesh	1820	60800520	
Assam	118720291	597082285	
Bihar	156807520	1582599853	
Chandigarh	117678	56145302	
Chhattisgarh	57309565	909554256	
Dadra and Nagar Haveli and Daman and Diu	1072	38172816	
Delhi	218692040	592068871	
Goa	1469705	90655057	
Gujarat	307771021	2420791163	
Haryana	129521424	782914023	
Himachal Pradesh	106196	389422909	
Jammu and Kashmir	10689044	485074945	
Jharkhand	101754584	623347104	
Karnataka	260352181	2035227559	
Kerala	121110027	1434197931	
Ladakh	910	23240760	
Lakshadweep	75	5417951	
Madhya Pradesh	242969922	1867868439	
Maharashtra	407481575	3084927597	
Manipur	743	79216636	
Total	3980450783	30963371665	

17bn

Sum of Male (Doses Admini

15bn

Sum of Female (Doses Admi...

5M

Sum of Transgender (Doses ...

Summary

- January 30, 2020, marks the first-ever instance in India.
- **1.3%** was the overall mortality rate in India.
- Maharashtra, Kerala, and Karnataka had the highest number of positive cases.
- In India, the highest number of cases occurred in the third quarter of 2020, the percentage of positive cases was **2.56%**.
- Following the third quarter of 2020, the number of positive cases gradually declined .
- The first lockdown took place on March 29, 2020, as there were no foreign national cases in India after that date.
- There are three vaccination programmes in India, but the most popular ones are Covid shields and Covaxin .