

Credit Card Transaction Report

Q4

Q3

Q2

Q1

week_start_date

All

Total Revenue

57M

Total Interest

8M

Trans Amount

46M

Trans Count

667K

Gold

Silver

Blue

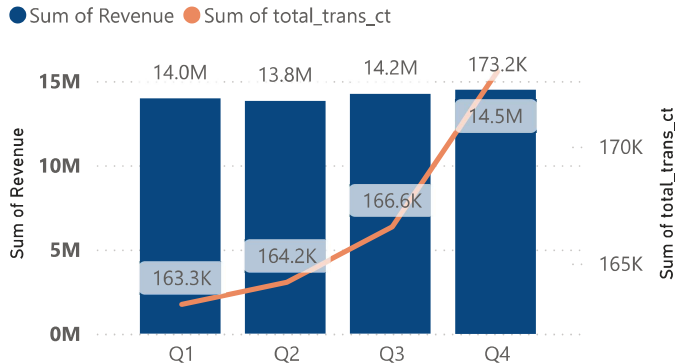
Platinum

F

M

card_category	Sum of Revenue	Sum of total_trans_amt	Sum of interest_earned
Blue	47188612	37840749	6614173
Silver	5659109	4647596	821923
Gold	2533682	2091362	384755
Platinum	1135608	953314	161629
Total	56517011	45533021	7982480

QTR Revenue and Trans Count

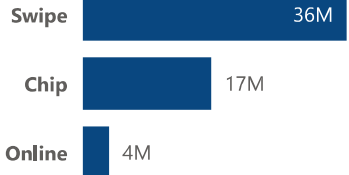


Low

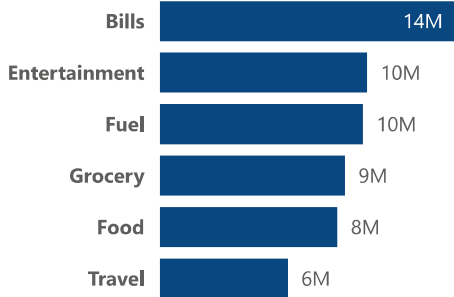
Med

High

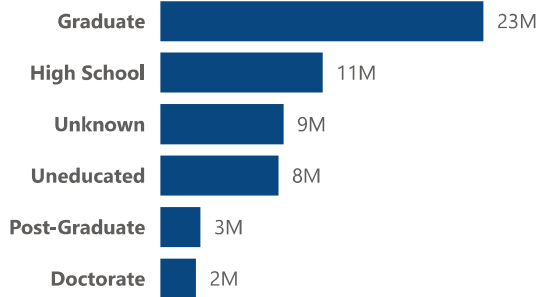
Revenue by Use chip



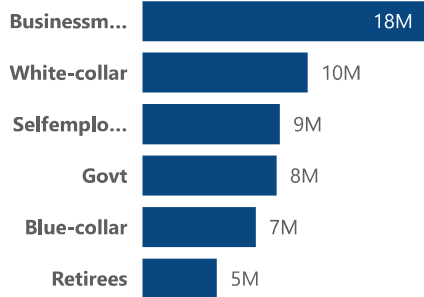
Revenue by Expenditure type



Revenue by Education level



Revenue by Job type



Revenue by Card category

