

Country

Australia

Brazil

Canada

France

Germany

Italy

Mexico

Spain

United Kingdom

United States

Subscription Type

Basic

Premium

Standard



Total Subscription

2500

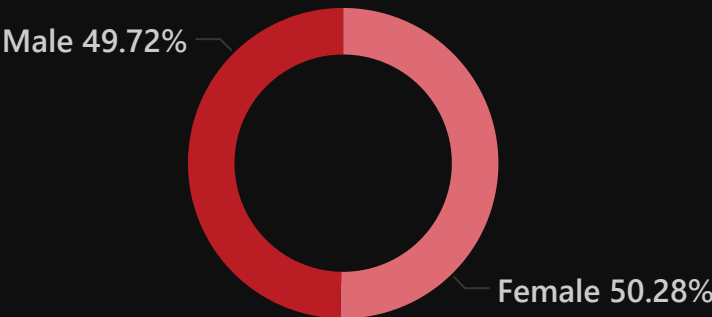


Total Revenue

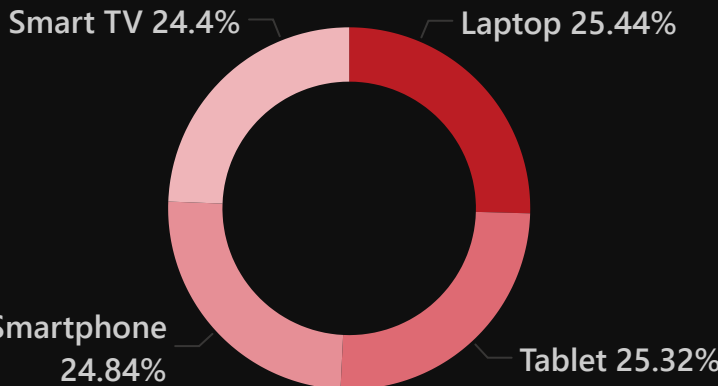
31K



Subscription Distribution by Gender



Subscription Distribution by Device



Female



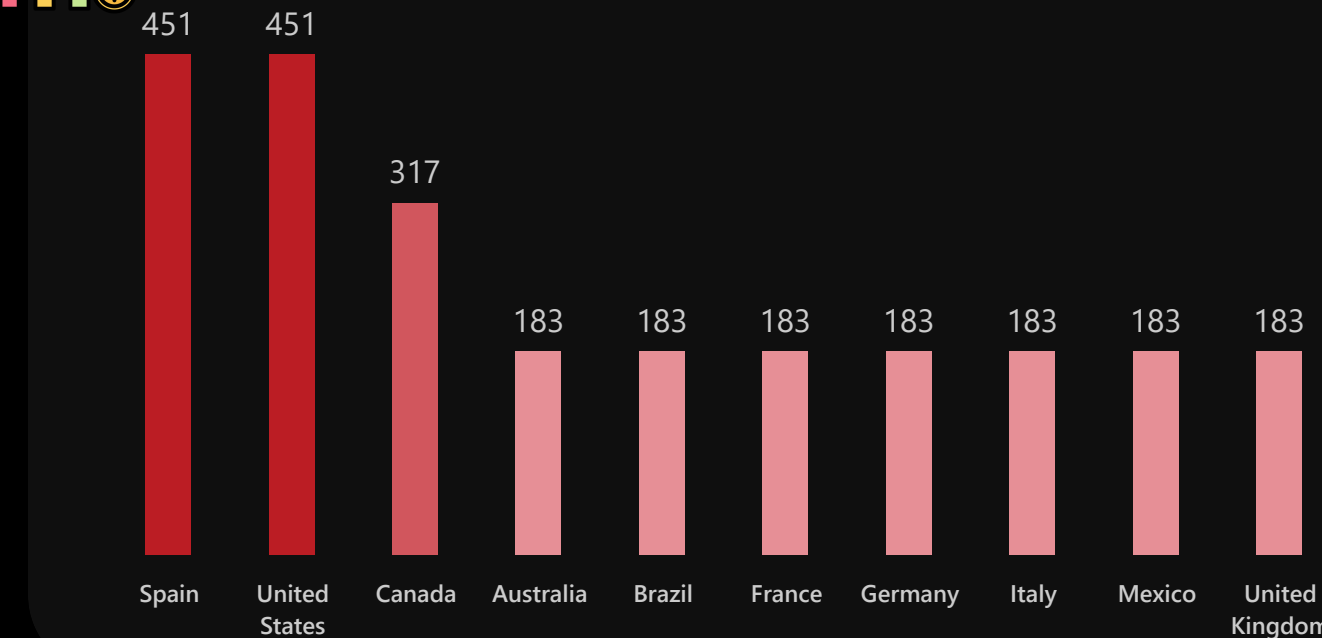
Male

Device

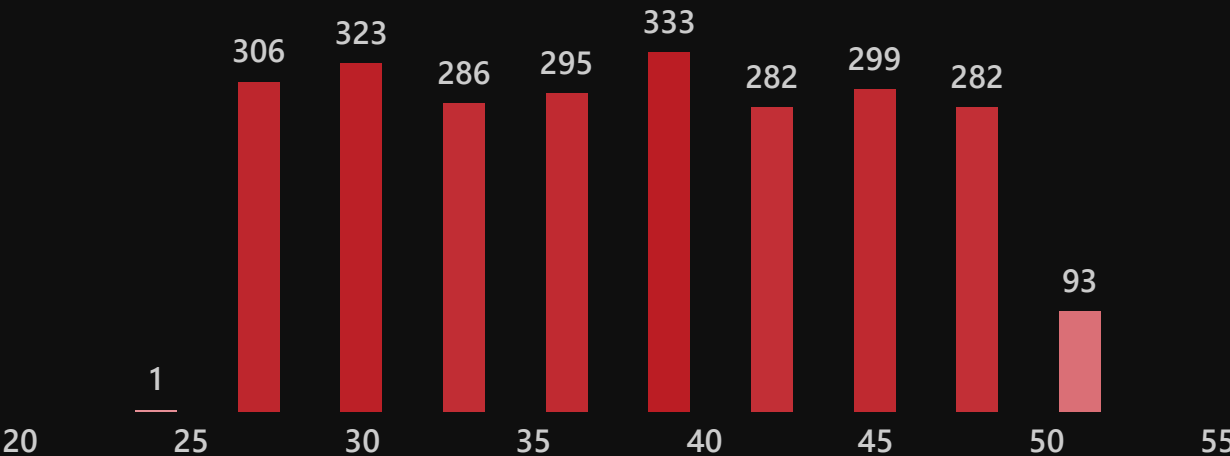
All



Total Subscription by Country



Total Subscription by Age



USERS REVENUE ANALYSIS

Country

Australia

Brazil

Canada

France

Germany

Italy

Mexico

Spain

United Kingdom

United States

Subscription Type

Basic

Premium

Standard

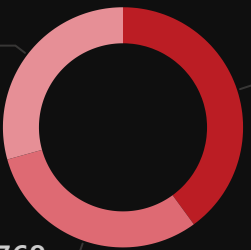


Subscription Distribution by Plans

Premium 733

Basic 999

Standard 768



Revenue by Subscription plan

Basic

12.47K

Standard

9.57K

Premium

9.23K



Revenue by Device Type

Laptop

7.99K

Tablet

7.97K

Smartphone

7.69K

Smart TV

7.62K



Female



Male

Device

All



Total Revenue by Country

5.66K

5.66K

3.95K

2.32K

2.32K

2.31K

2.29K

2.27K

2.26K

2.24K

United States

Spain

Canada

United Kingdom

Italy

France

Brazil

Australia

Germany

Mexico



Total Revenue by Year and Month

Oct 2021

Jan 2022

Apr 2022

Jul 2022

Oct 2022

Jan 2023

Apr 2023

6.0K

3.7K

6.6K

4.6K

3.7K