

GLOBAL MARKET

YEAR WISE SALES | GLOBAL DASHBOARD

2012

2013

2014

2015

SUM OF PROFIT

248.94K

RETURN

1079

NUMBER OF PRODUCT SALES

3022

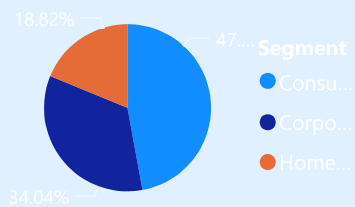
SUM OF PRODUCTS SALES

31K

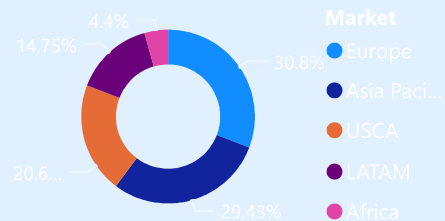
TOTAL SHIPPING COST

245.21K

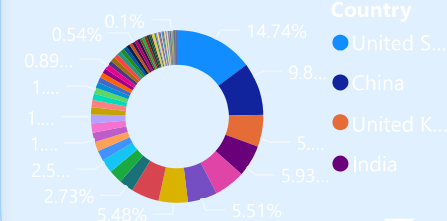
SALES BY SEGMENT



SALES BY MARKET



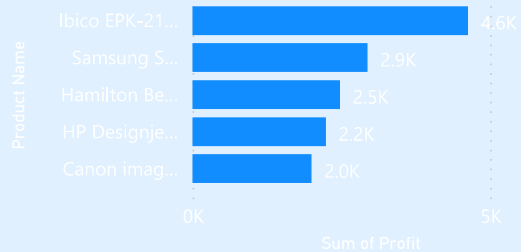
SALES BY COUNTRY



SALES IN REGION



TOP 5 PROFITABLE PRODUCT



TOP 10 PROFIT BY CUSTOMER

