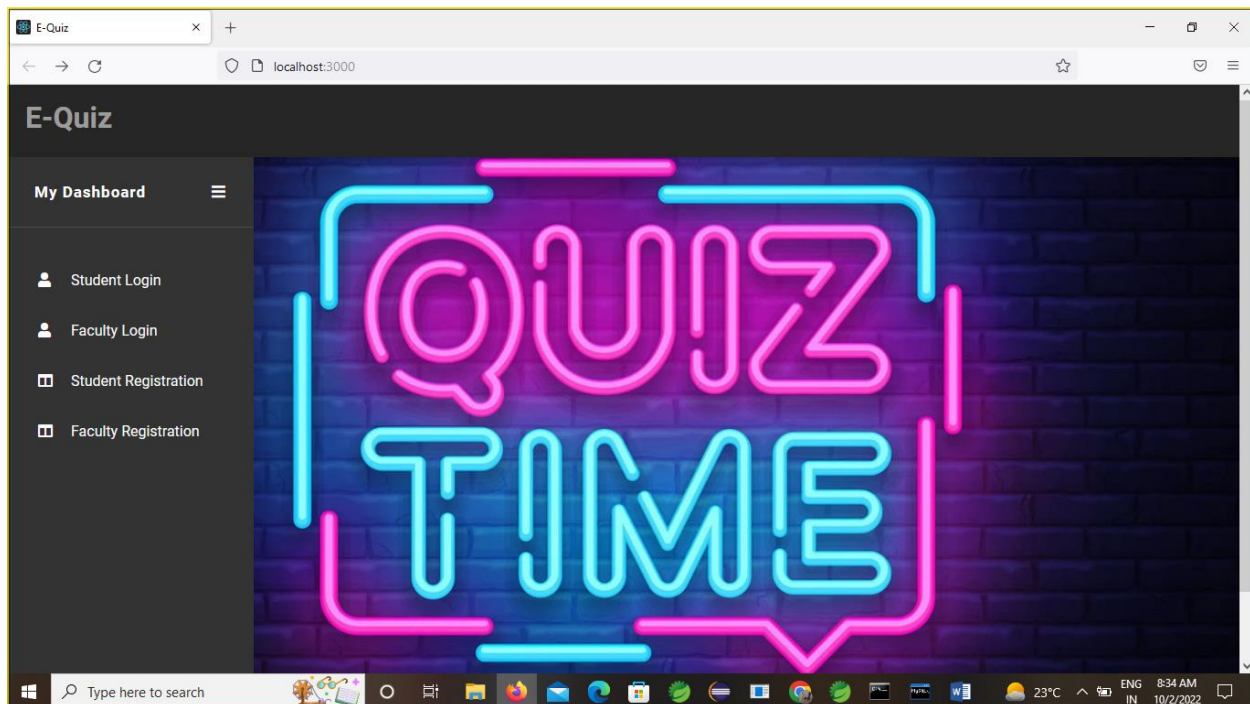
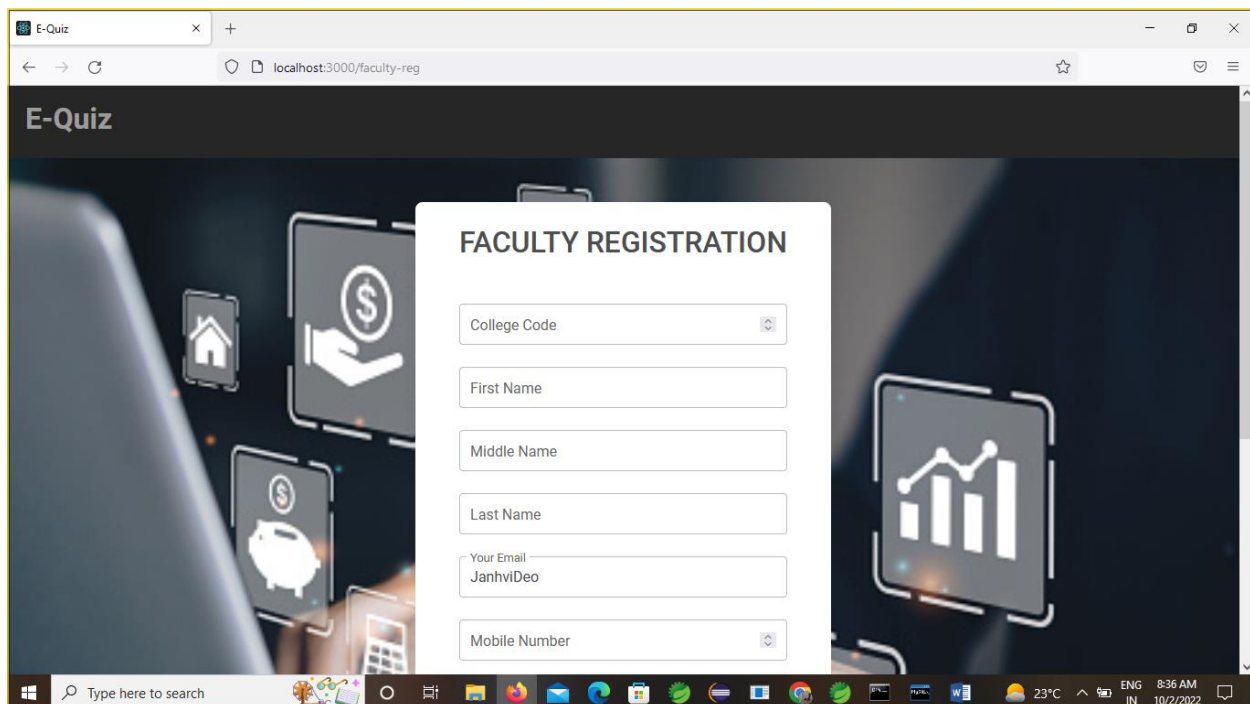


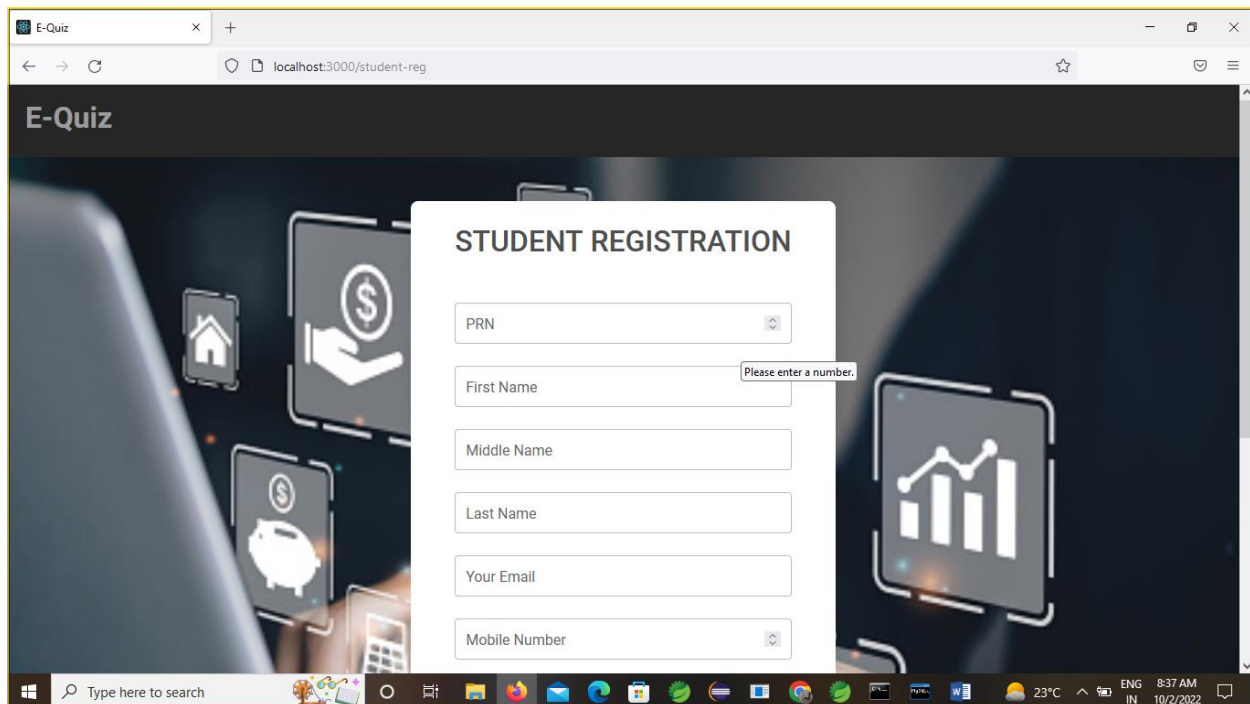
1. Home Page:



2. Faculty Registration.



3. Student Registration:



The screenshot shows a web browser window with the title "E-Quiz" and the URL "localhost:3000/student-reg". The page features a dark background with icons of a house, a hand holding a coin, a piggy bank, and a bar chart. A white registration form is centered on the page. The form has the title "STUDENT REGISTRATION" and the following fields: PRN (with a dropdown arrow), First Name (with a tooltip "Please enter a number."), Middle Name, Last Name, Your Email, and Mobile Number (with a dropdown arrow). The Windows taskbar at the bottom shows the search bar, task view button, and several application icons. The system tray on the right indicates the temperature is 23°C, the language is ENG IN, and the time is 8:37 AM on 10/2/2022.

E-Quiz

STUDENT REGISTRATION

PRN

First Name

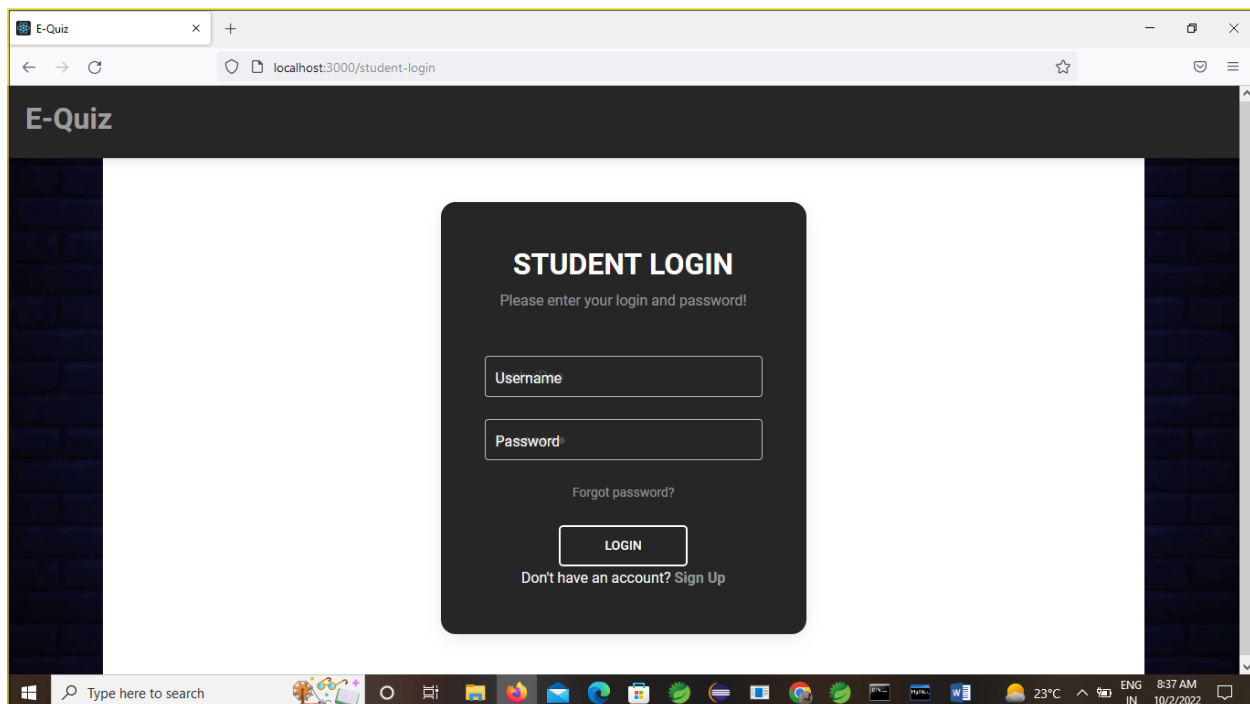
Middle Name

Last Name

Your Email

Mobile Number

4. student Login:



The screenshot shows a web browser window with the title "E-Quiz" and the URL "localhost:3000/student-login". The page features a dark background with a brick wall pattern. A dark gray login form is centered on the page. The form has the title "STUDENT LOGIN" and the instruction "Please enter your login and password!". It includes fields for Username and Password, a "Forgot password?" link, a "LOGIN" button, and a "Don't have an account? Sign Up" link. The Windows taskbar at the bottom shows the search bar, task view button, and several application icons. The system tray on the right indicates the temperature is 23°C, the language is ENG IN, and the time is 8:37 AM on 10/2/2022.

E-Quiz

STUDENT LOGIN

Please enter your login and password!

Username

Password

[Forgot password?](#)

[Don't have an account? Sign Up](#)

5. Faculty Login:

E-Quiz

FACULTY LOGIN

Please enter your login and password!

Username

Password

[Forgot password?](#)

LOGIN

[Don't have an account? Sign Up](#)

6. Faculty Dashboard:

E-Quiz

JanhviDeo

Logout

My Dashboard

- View All Students
- View Quiz Schedule
- Add Schedule

QUIZ

Full Name: Janhvi Anil Deo

Email: janhvideo8899@gmail.com

Mobile: 9881129320

Gender: Female

Date Of Birth: 1977-10-29

7.view quiz schedule:

The screenshot shows a web browser window with the URL `localhost:3000/faculty-sche`. The page has a dark header with the "E-Quiz" logo and a user profile "JanhviDeo" with a "Logout" link. The main content area is titled "Quiz Schedule" and contains a table with the following data:

Title	Description	Date	Duration	Update	Delete	Add Questions	View Questions	View Results
Pointers	quiz contains pointers arithmetic concepts and pointers declarations	2022-09-27	2	<button>EDIT</button>	<button>DELETE</button>	<button>ADD QUESTIONS</button>	<button>VIEW QUESTIONS</button>	<button>VIEW RESULTS</button>

The Windows taskbar at the bottom shows the search bar, task view button, and several application icons. The system tray displays the temperature as 23°C, language as ENG IN, and the time as 8:40 AM on 10/2/2022.

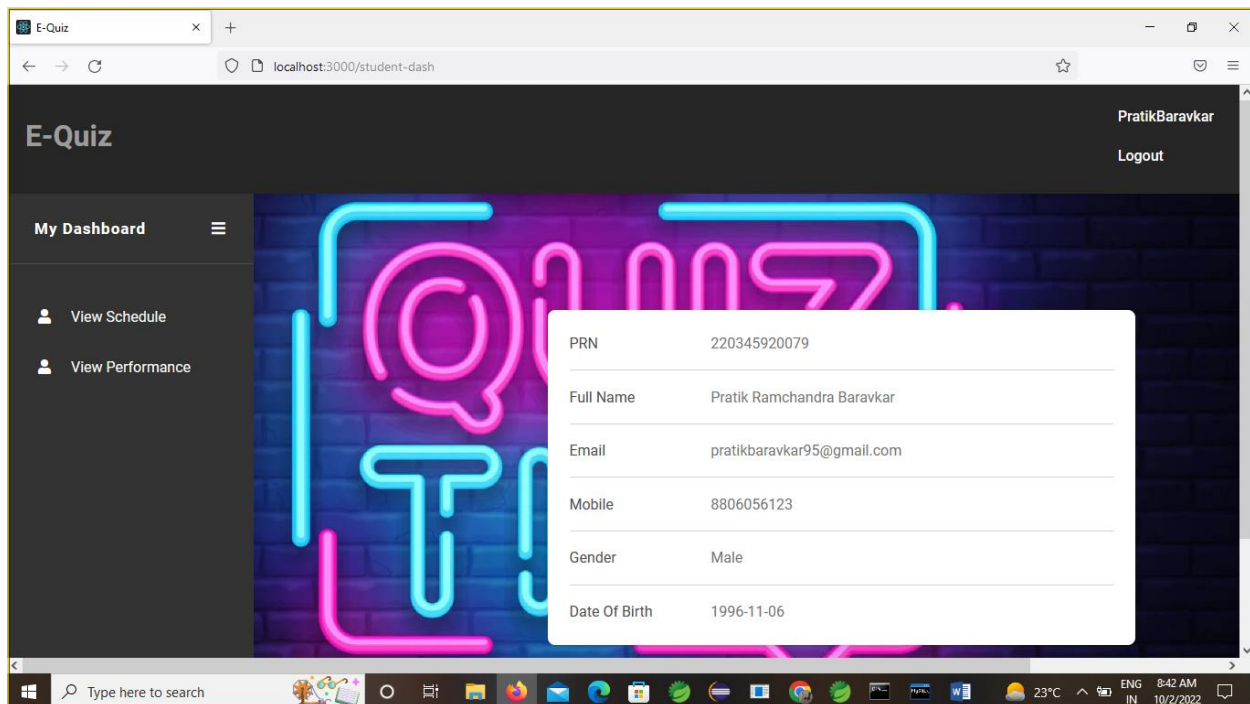
8.add schedule:

The screenshot shows the "Add Quiz Schedule" modal form overlaid on a background of colorful neon lines. The form contains the following fields:

- Quiz Topic :** A text input field.
- Quiz Description :** A text area.
- Schedule Date :** A date input field with the placeholder "mm / dd / yyyy".
- Schedule Time :** A time input field with the placeholder "-- : --".
- Duration :** A label for a duration input field, which is partially visible at the bottom.

The Windows taskbar at the bottom is identical to the previous screenshot, showing the search bar, task view button, application icons, and system tray information (23°C, ENG IN, 8:41 AM on 10/2/2022).

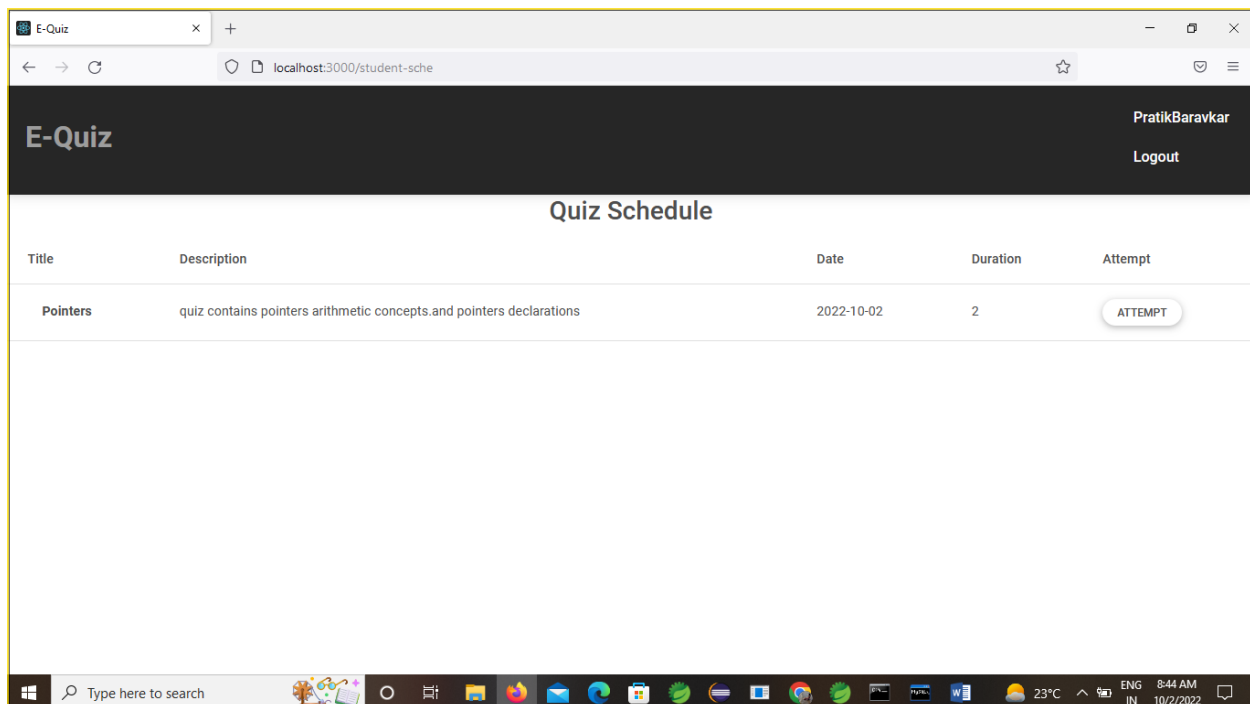
9.Student Dashboard:



The screenshot shows the E-Quiz Student Dashboard. The page has a dark header with the 'E-Quiz' logo on the left and the user's name 'PratikBaravkar' and a 'Logout' link on the right. A sidebar on the left contains a 'My Dashboard' section with a menu icon and two links: 'View Schedule' and 'View Performance'. The main content area features a large, stylized 'QUIZ' graphic in the background. A white modal window is open in the center, displaying the user's profile information:

PRN	220345920079
Full Name	Pratik Ramchandra Baravkar
Email	pratikbaravkar95@gmail.com
Mobile	8806056123
Gender	Male
Date Of Birth	1996-11-06

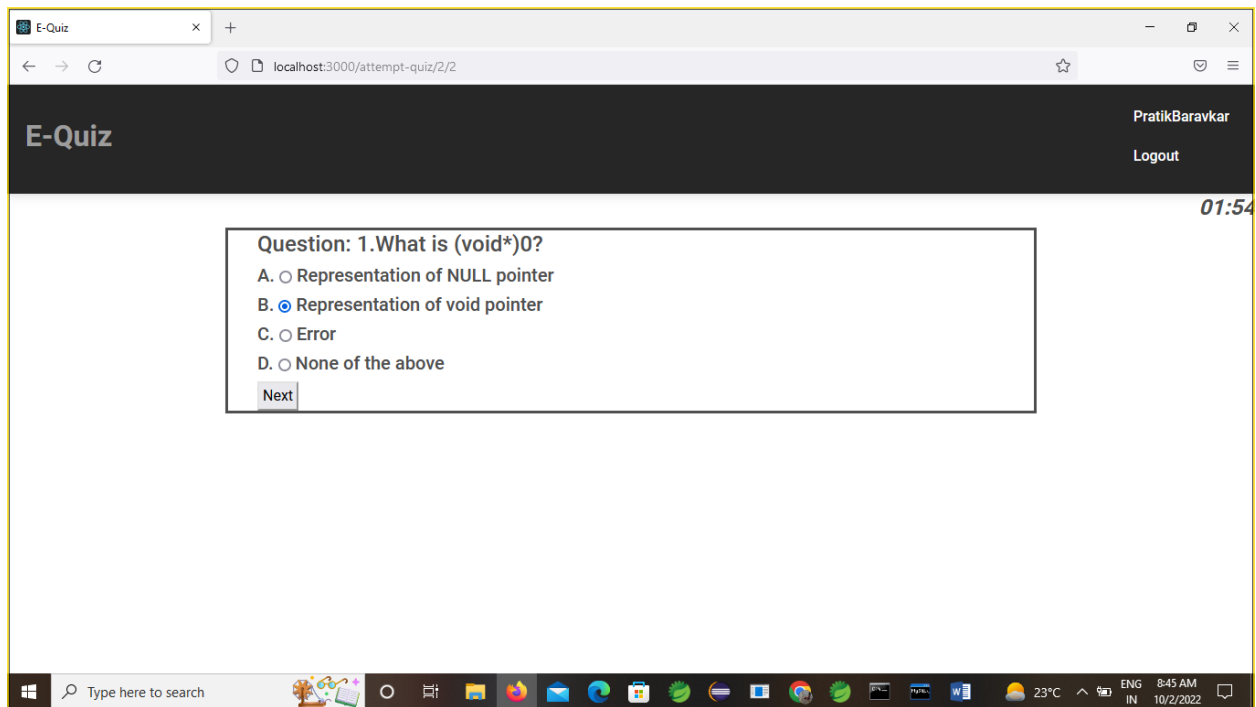
10.Attemp quiz:



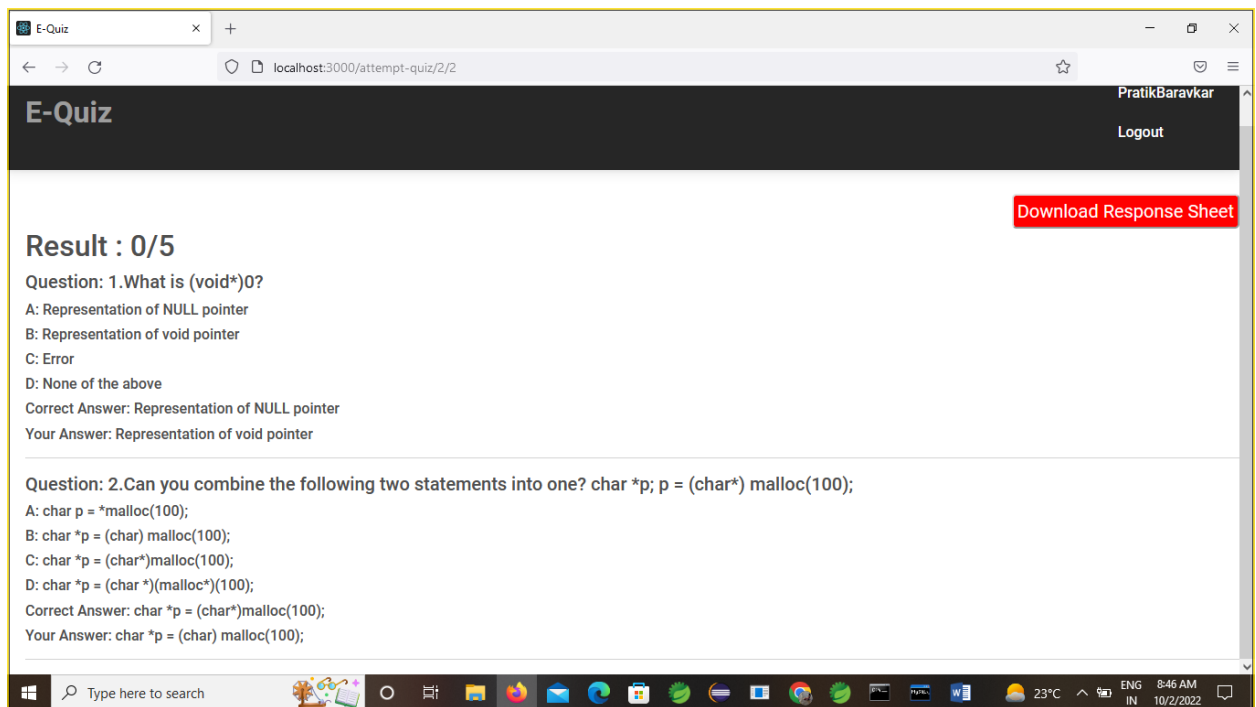
The screenshot shows the E-Quiz Quiz Schedule page. The page has a dark header with the 'E-Quiz' logo on the left and the user's name 'PratikBaravkar' and a 'Logout' link on the right. The main content area is titled 'Quiz Schedule' and contains a table with the following columns: Title, Description, Date, Duration, and Attempt.

Title	Description	Date	Duration	Attempt
Pointers	quiz contains pointers arithmetic concepts.and pointers declarations	2022-10-02	2	<button>ATTEMPT</button>

11.Exam page:



12.Result page:



13.student Performance:

The screenshot shows a web browser window with the address bar displaying 'localhost:3000/my-perform'. The page has a dark header with 'E-Quiz' on the left and 'PratikBaravkar' and 'Logout' on the right. The main content area is titled 'My Performance' and contains a table with the following data:

Quiz Name	Obtained Marks	Total Marks
Pointers	0	5

The Windows taskbar at the bottom shows the search bar, task view button, and several application icons including File Explorer, Firefox, Mail, Edge, Calendar, and others. The system tray on the right indicates a temperature of 23°C, language set to ENG IN, and the date/time as 8:47 AM on 10/2/2022.