

432K

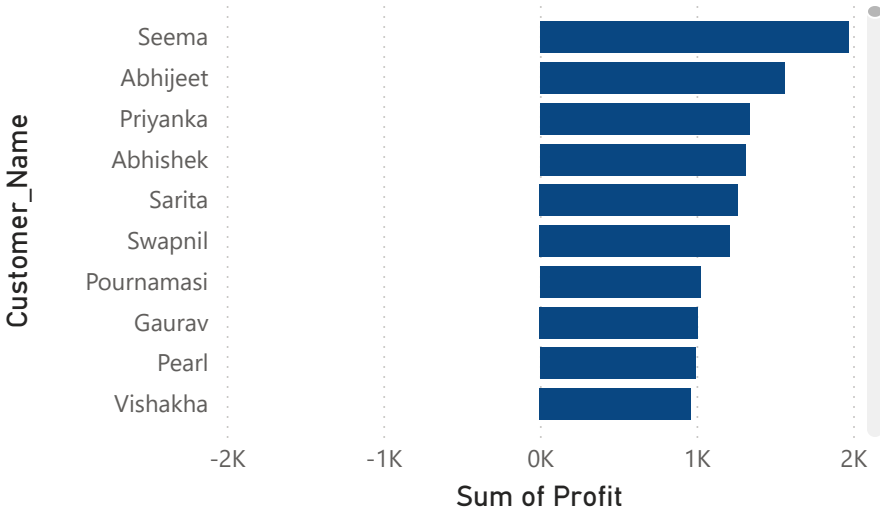
Sum of Sale

24K

Sum of Profit

Retail Sales and Profit Analysis Project

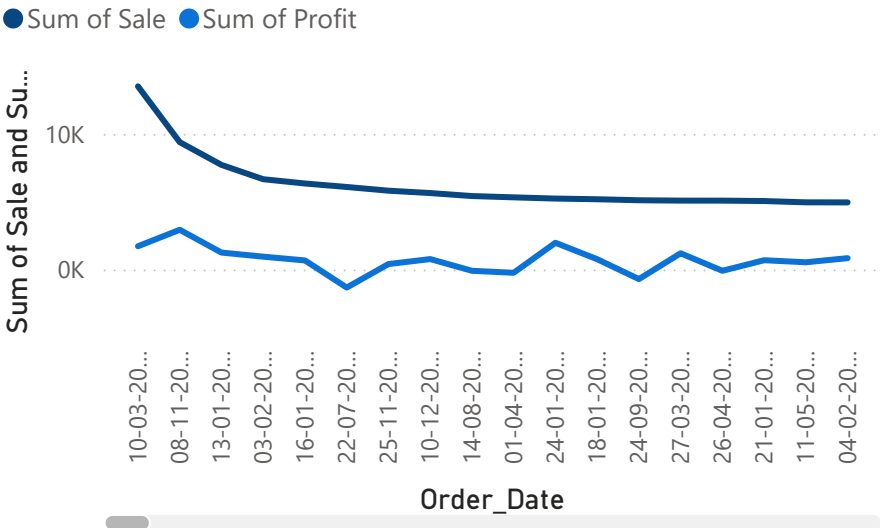
Sum of Profit by Customer_Name



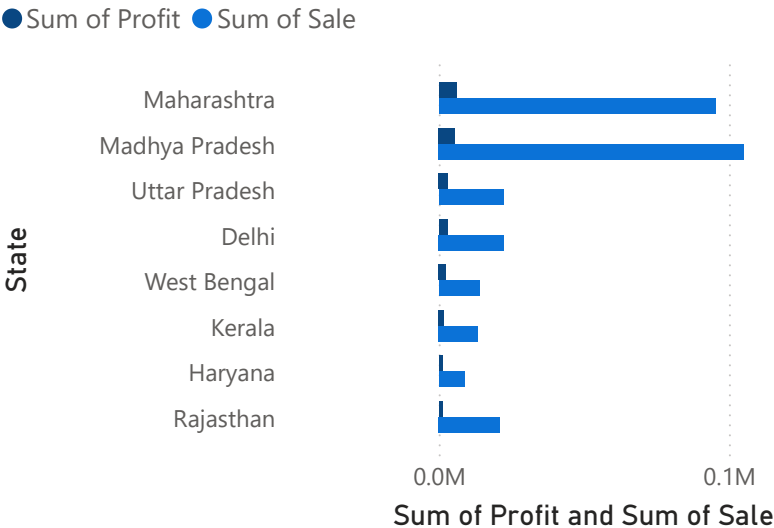
Category	Sum of Sale	Sum of Target
Clothing	431502	174000
Furniture	431502	132900
Electronics	431502	129000
Total	431502	435900

Month	Sum of Sale	Sum of Target
April	431502	31400
August	431502	33900
December	431502	36400
February	431502	43600
January	431502	43500
July	431502	33800
June	431502	31600
March	431502	43800
May	431502	31500
November	431502	36300
October	431502	36100
Total	431502	435900

Sum of Sale and Sum of Profit by Order_Date



Sum of Profit and Sum of Sale by State



Sum of Profit and Sum of Sale by Category

