

# BlinkIT

## Sales Dashboard

Outlet Location Ty...

All

Outlet Size

All

Item Type

All

\$1.20M

Total Sales



\$141

Average Sales



8523

Number of Items



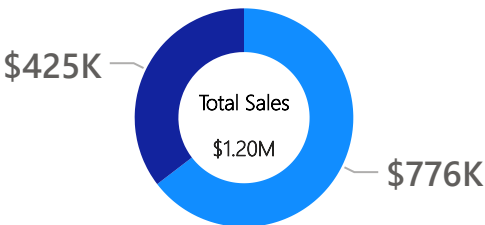
3.92

Average Rating

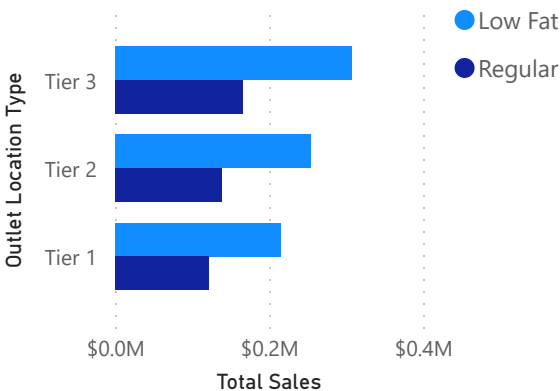


### Fat Content With Total Sales

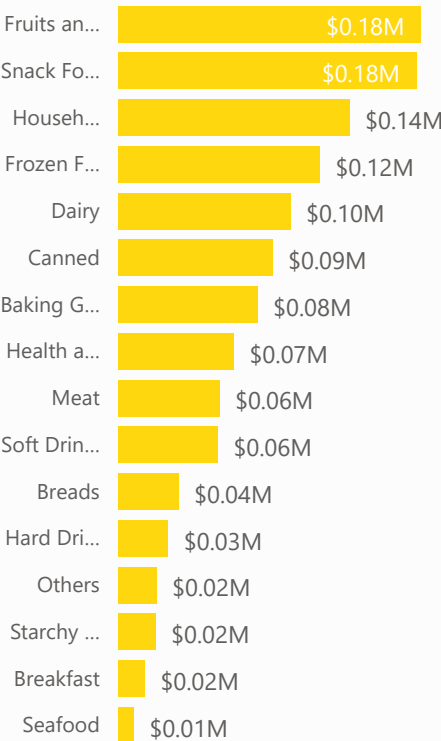
Low Fat Regular



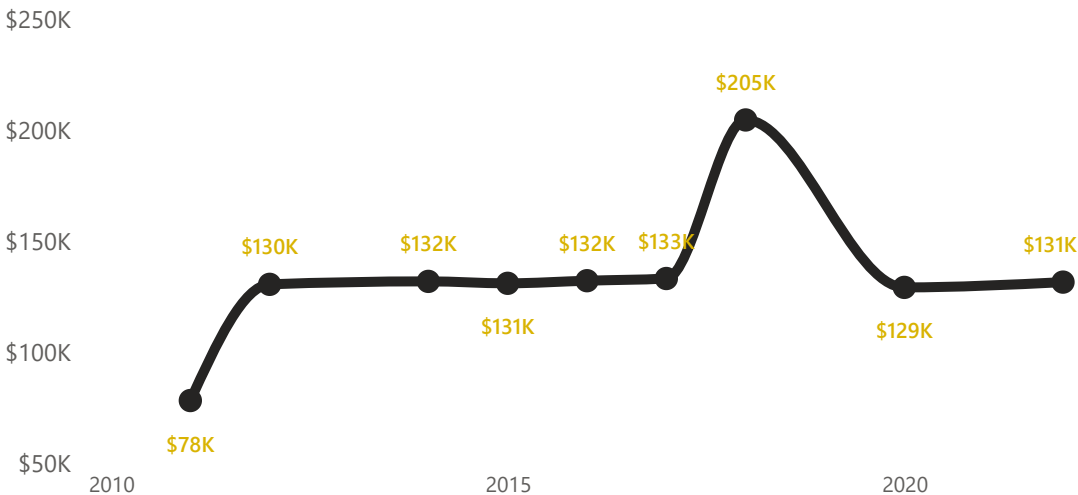
### Fat by Outlet



### Item Type

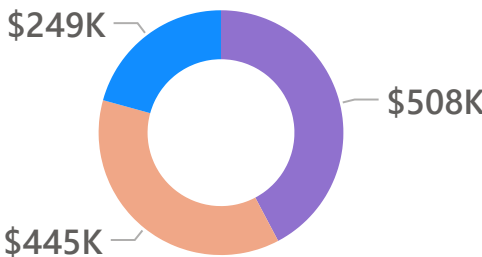


### Outlet Establishment

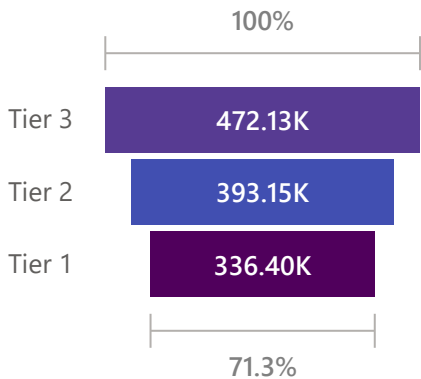


### Outlet Size

Medium Small High



### Outlet Location



### Outlet Type

Outlet Type	Total Sales	No. of Items	Avg Sales	Avg Rating	Item Visibility
Supermarket Type3	\$130.71K	935	\$140	3.91	54.80
Supermarket Type1	\$787.55K	5577	\$141	3.92	338.65
Grocery Store	\$151.94K	1083	\$140	3.93	113.57
Supermarket Type2	\$131.48K	928	\$142	3.93	56.62