

Pizza Sales Report

Revenue

817.9K

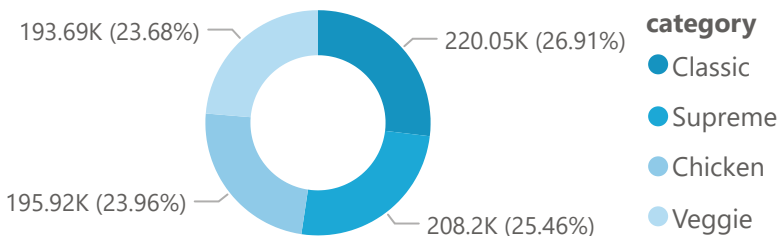
AOV

\$16.8

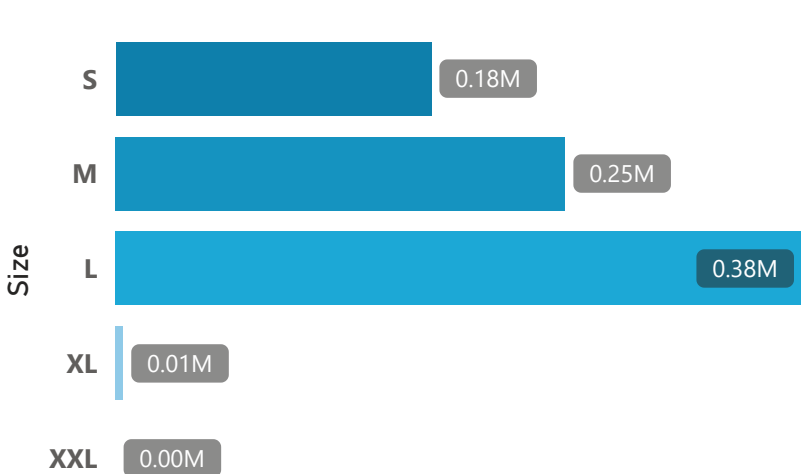
Total Orders

48.6K

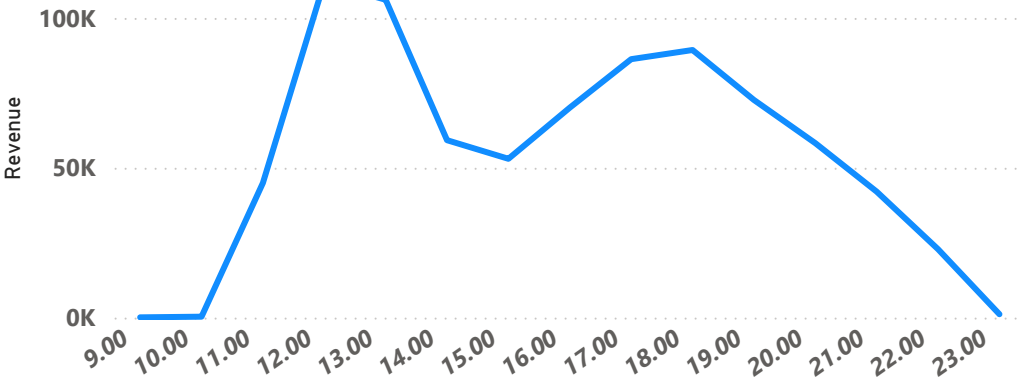
Revenue by Category



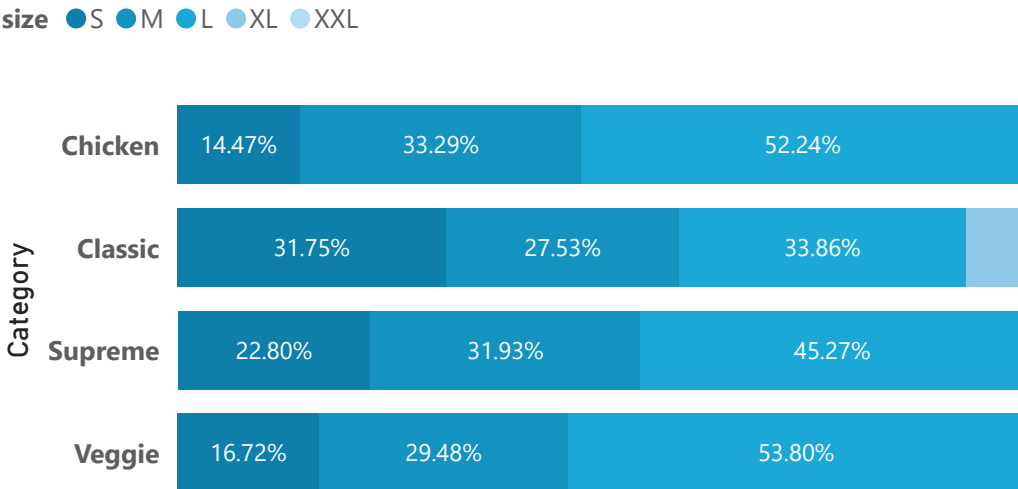
Revenue by Pizza size



Revenue by Daytime(Hours)



Revenue by Category and Size



RESET
FILTERS

Filter by Category

All

PizzaName	Sum of Revenue
Vegetables + Vegetab...	24.37K
Thai Chicken Pizza	43.43K
Spinach Supreme Pizza	15.28K
Spinach Pesto Pizza	15.60K
Spinach and Feta Pizza	23.27K
Spicy Italian Pizza	34.83K
Southwest Chicken Pi...	34.71K
Soppressata Pizza	16.43K
Sicilian Pizza	30.94K
Prosciutto and Arugul...	24.19K
Pepperoni, Mushroo...	18.83K
Pepperoni Pizza	30.16K
Pepper Salami Pizza	25.53K
Napolitana Pizza	24.09K
Mexicana Pizza	26.78K
Mediterranean Pizza	15.36K
Italian Vegetables Piz...	16.02K
Italian Supreme Pizza	33.48K
Italian Capocollo Pizza	25.09K
Hawaiian Pizza	32.27K
Green Garden Pizza	13.96K
Greek Pizza	28.45K
Four Cheese Pizza	32.27K
Five Cheese Pizza	26.07K
Classic Deluxe Pizza	38.18K
Chicken Pesto Pizza	16.70K
Chicken Alfredo Pizza	16.90K
California Chicken Pi...	41.41K
Calabrese Pizza	15.93K
Brie Carre Pizza	11.59K
Big Meat Pizza	22.97K
Barbecue Chicken Piz...	42.77K