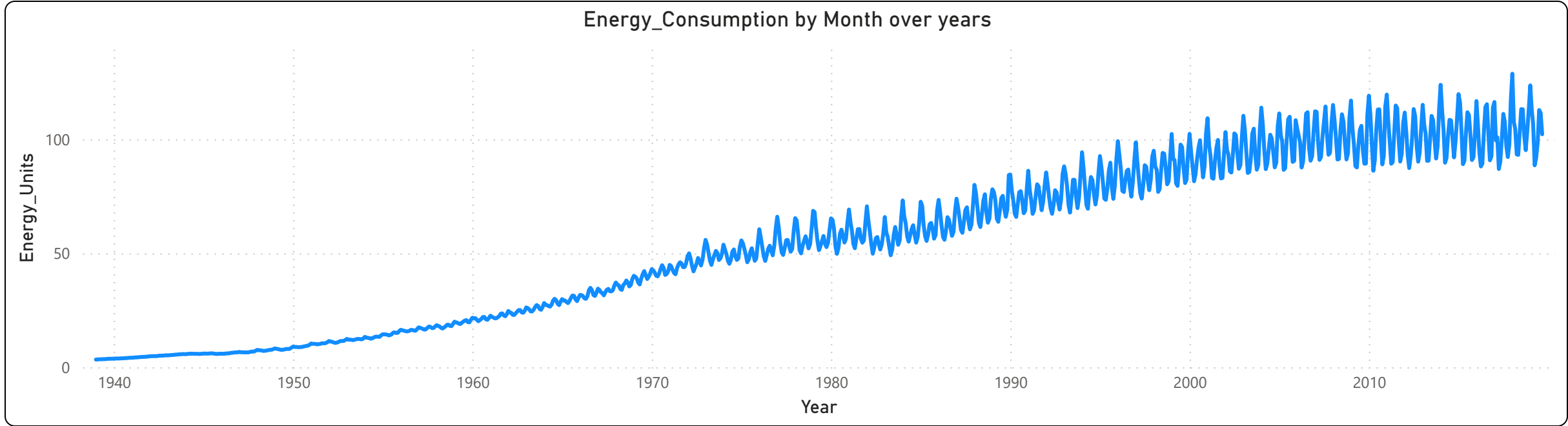
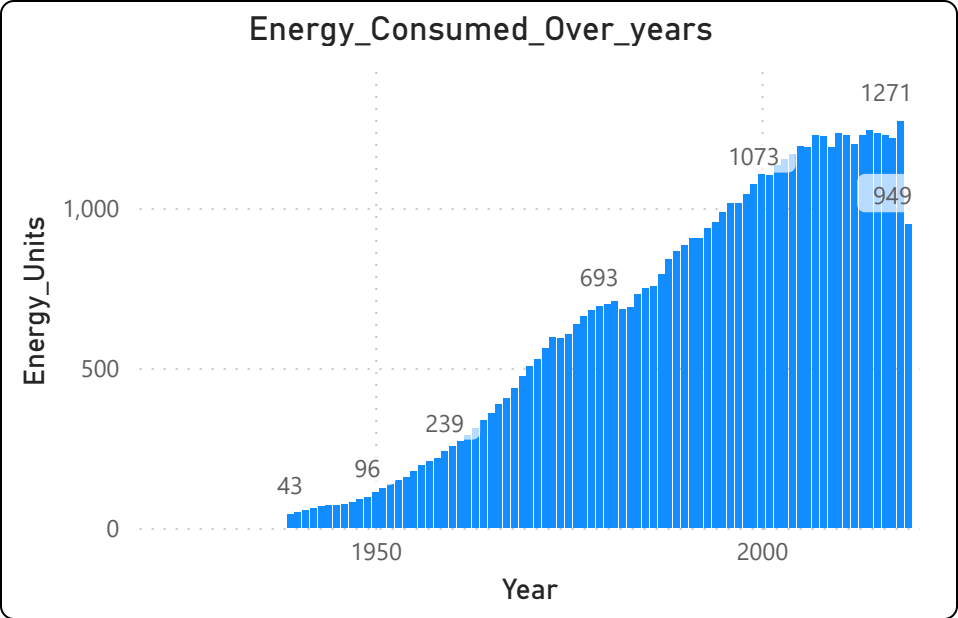
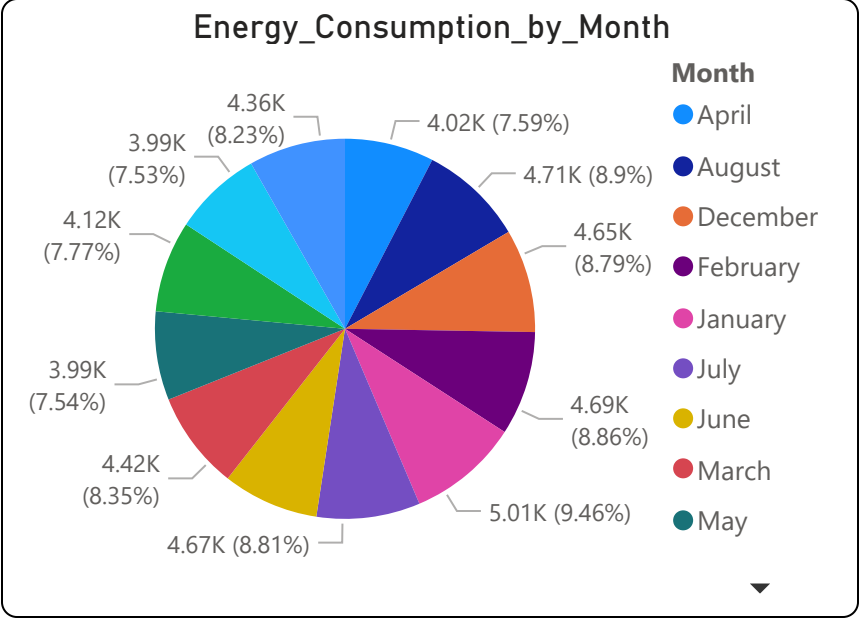
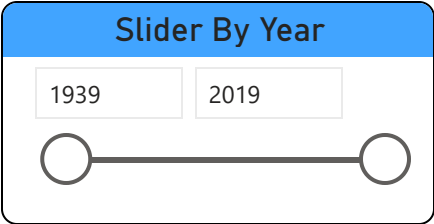


53K

Energy_Units_Comsumed




%YOY_Change

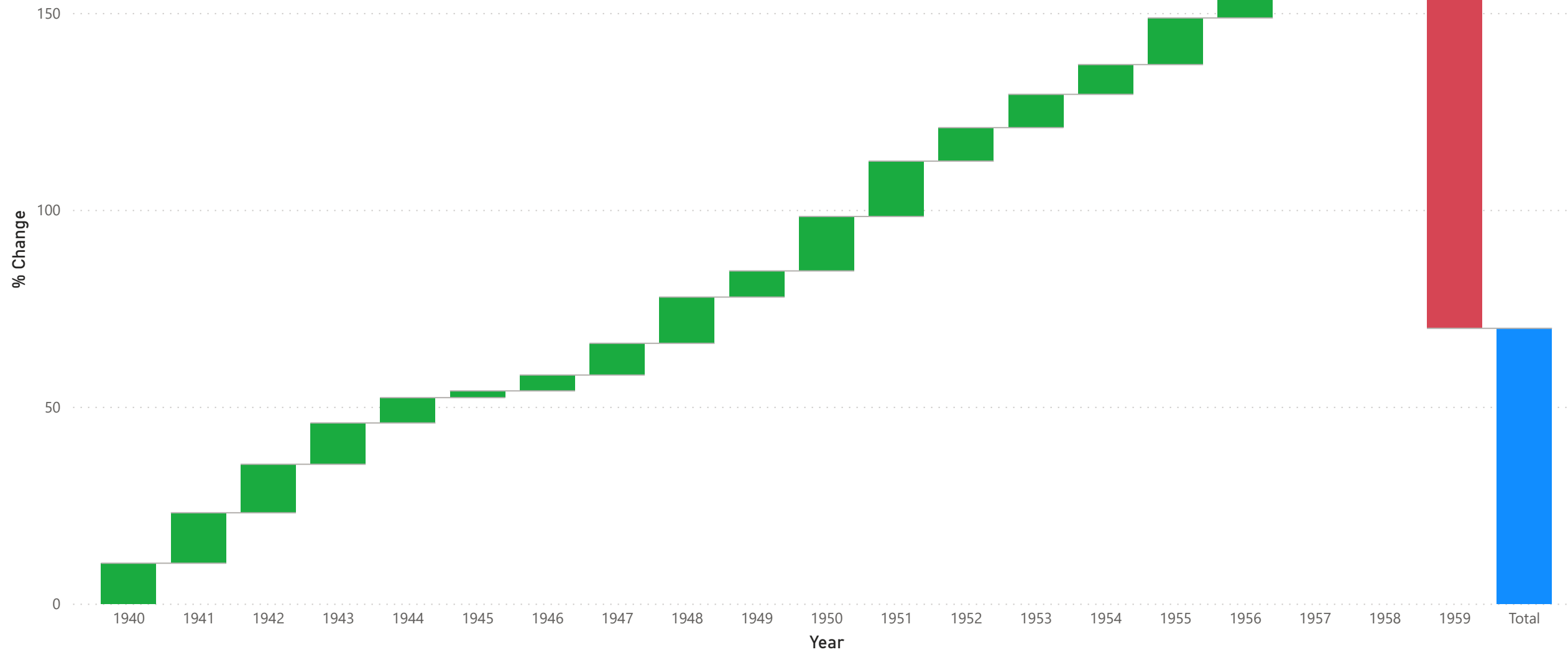
Slider by Year

1939

1958



● Increase ● Decrease ● Total



Year	Quarter	Month	Sum of Energy_Units	Same_Period_Last_Year	%_YOY_Change
1939	Qtr 1	January	3.38		
1939	Qtr 1	February	3.41		
1939	Qtr 1	March	3.49		
1939	Qtr 2	April	3.51		
1939	Qtr 2	May	3.51		
1939	Qtr 2	June	3.57		
1939	Qtr 3	July	3.57		
1939	Qtr 3	August	3.62		
1939	Qtr 3	September	3.72		
1939	Qtr 4	October	3.72		
1939	Qtr 4	November	3.75		
1939	Qtr 4	December	3.75		
1940	Qtr 1	January	3.77	3.38	11.45
1940	Qtr 1	February	3.82	3.41	12.12
1940	Qtr 1	March	3.85	3.49	10.37
1940	Qtr 2	April	3.85	3.51	9.56
1940	Qtr 2	May	3.88	3.51	10.30
1940	Qtr 2	June	3.93	3.57	10.15
1940	Qtr 3	July	3.93	3.57	10.15
1940	Qtr 3	August	3.98	3.62	10.00
1940	Qtr 3	September	4.03	3.72	8.33
1940	Qtr 4	October	4.06	3.72	9.03
1940	Qtr 4	November	4.16	3.75	11.04
1940	Qtr 4	December	4.16	3.75	11.04
1941	Qtr 1	January	4.19	3.77	10.96
1941	Qtr 1	February	4.24	3.82	10.81
1941	Qtr 1	March	4.29	3.85	11.41
1941	Qtr 2	April	4.34	3.85	12.75
Total			52,963.22	52,013.90	1.83

