

Overall

Vehicle Type

Revenue

Cancellation

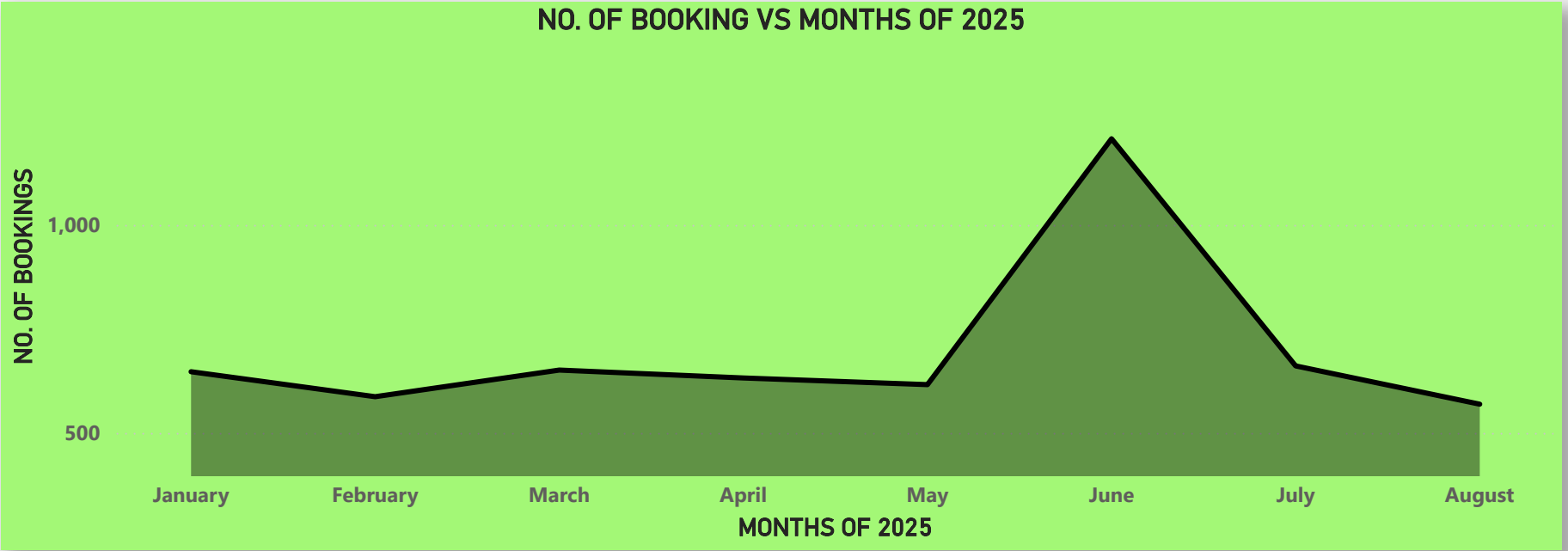
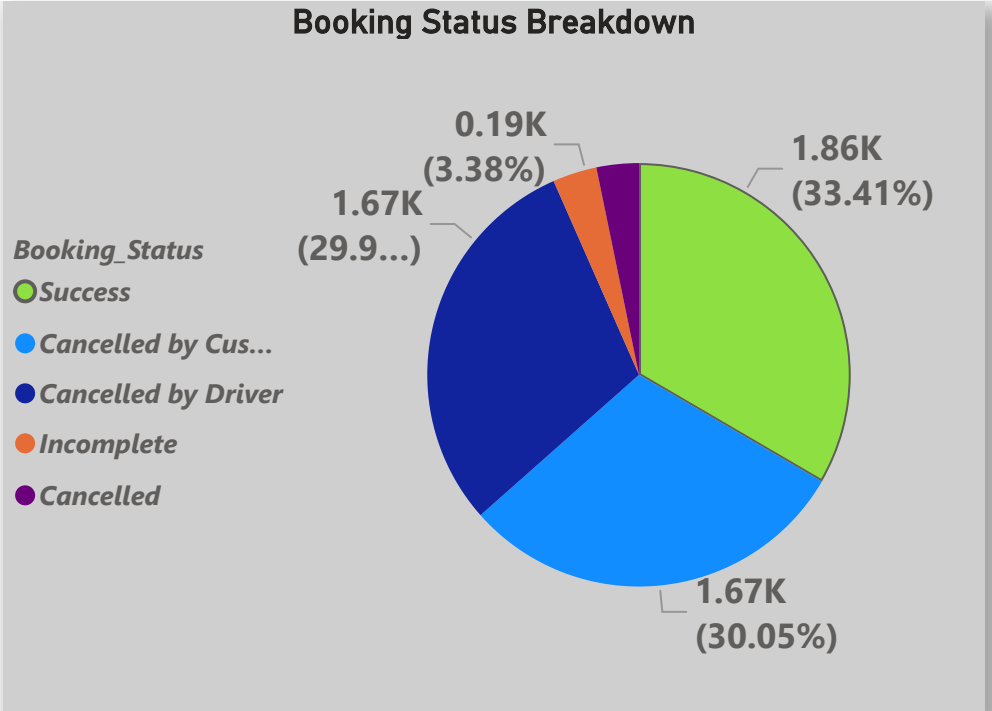
Ratings

DATE

01-01-202529-08-2025

TOTAL BOOKINGS5570

TOTAL REVENUE1.00M





Overall



Vehicle Type



Revenue



Cancellation



Ratings

Vehicle Type	Total Booking Value	Success Booking Value	Avg. Distance Travelled	Total Distance Travelled
 Prime Sedan	0.18M	176.21K	22.67	9.06K
 Prime SUV	0.01M	11.46K	14.18	581.38
 Prime Plus	0.16M	0.15M	23.81	8.14K
 Mini	0.08M	78.01K	12.90	4.13K
 Auto	0.18M	177.95K	24.65	9.10K
 Bike	0.18M	181.67K	25.42	9.30K
 E-Bike	0.19M	204.80K	24.81	10.22K



OLA



Overall



Vehicle Type



Revenue

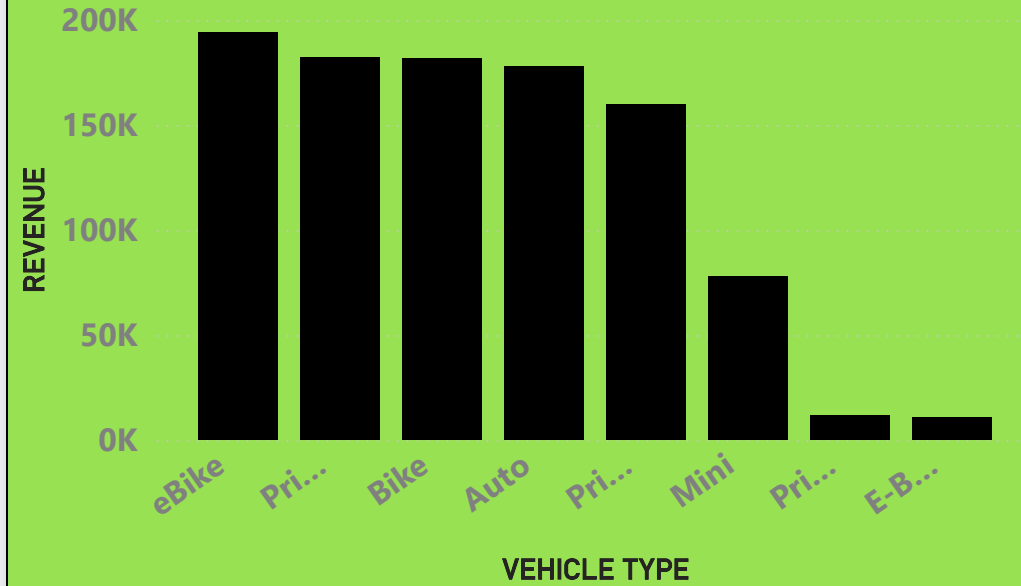


Cancellation



Ratings

REVENUE BY VEHICLE TYPE



DATE

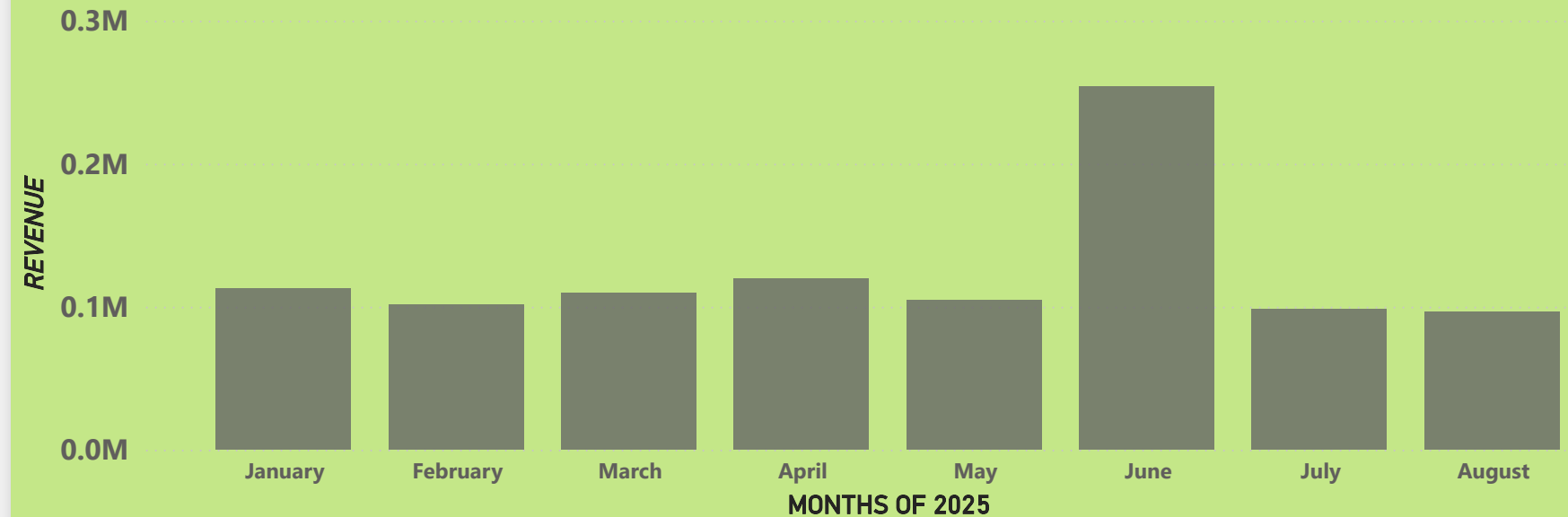
01-01-2025

29-08-2025

TOP 5 CUSTOMERS REVENUE

Customer_ID	Sum of Booking_Value
CUST9982	94.15
CUST9984	89.18
CUST9987	753.84
CUST9991	111.02
Total	1,831.54

REVENUE BY MONTHS





Overall



Vehicle Type



Revenue



Cancellation



Ratings

DATE

01-01-2025

29-08-2025

TOTAL BOOKINGS

5570

SUCCESSFULL BOOKINGS

1861

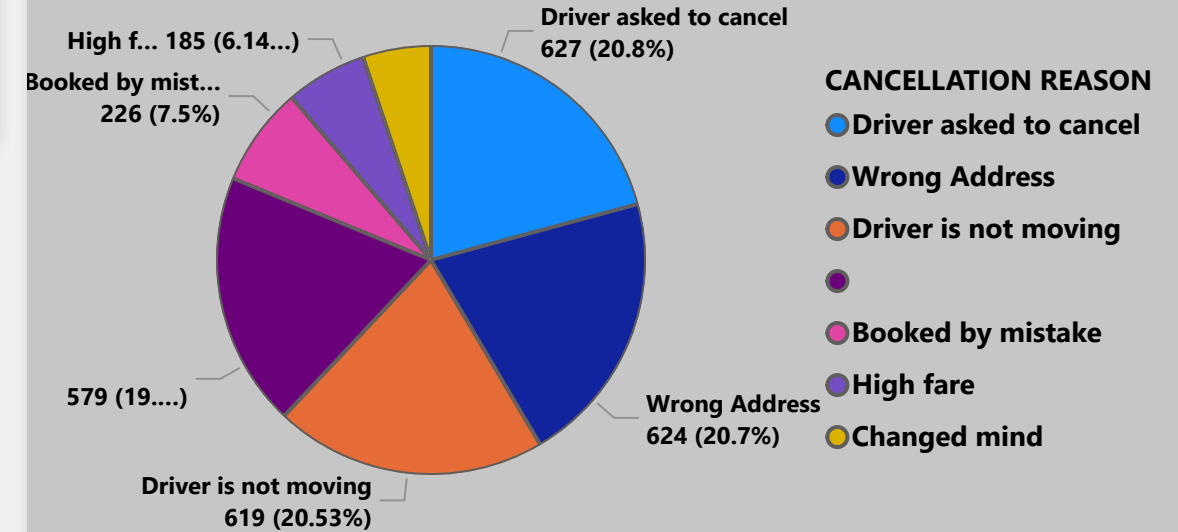
CANCELLED BOOKINGS

3521

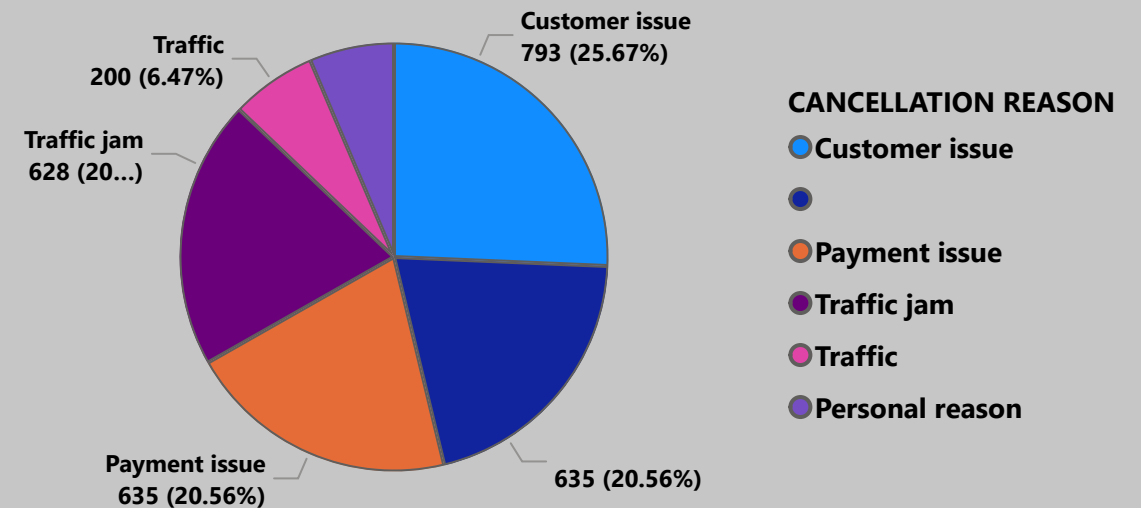
INCOMPLETE RIDES

2738

CANCELLED RIDES BY CUSTOMER



Cancelled_Rides_by_Driver





Overall



Vehicle Type



Revenue



Cancellation



Ratings

DRIVER'S RATING

Prime Sedan	Prime SUV	Prime Plus	Mini	Auto	Bike	E-Bike
3.00	3.06	3.00	2.99	3.02	2.95	2.99

Prime Sedan	Prime SUV	Prime Plus	Mini	Auto	Bike	E-Bike
3.15	3.30	2.89	3.01	2.95	3.03	3.01

CUSTOMER'S RATING