

Mega Store Sales Dashboard

Sales
1.6M

Quantity
22K

profit
175K

Avg
Delivery
4


Central

East


South

West

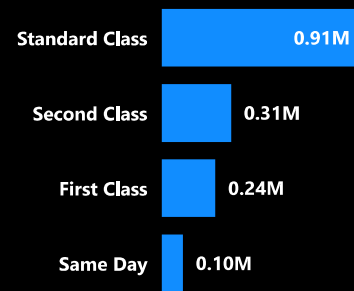
Sales by Category



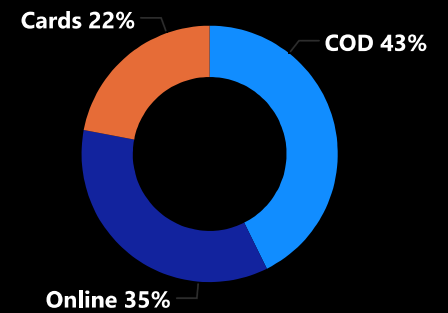
Sales by SubCategory



Sales by Ship mode

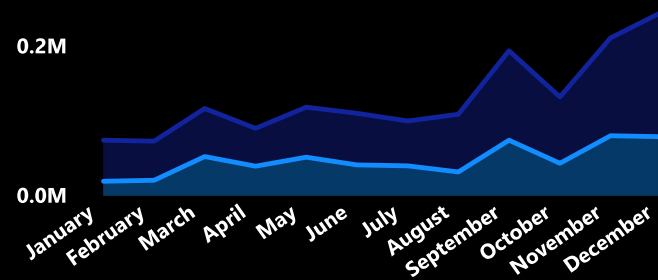


Sum of Sales by Payment Mode



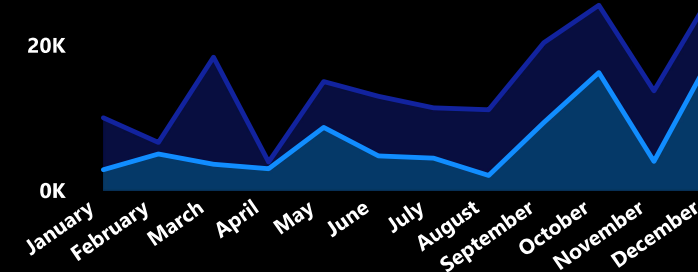
Monthly Sales by YoY

Year ● 2019 ● 2020



Monthly profit by YoY

Year ● 2019 ● 2020



Sum of Sales by Segment

