

Year

2012

2013

2014

2015

\$2.26...

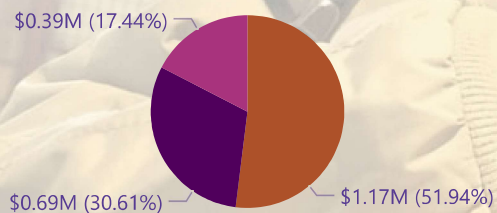
31K

4

1079

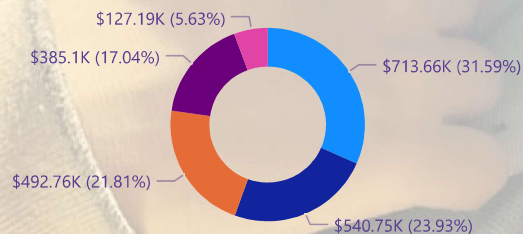
Sales by Segment

Segment ● Consumer ● Corporate ● Home Office



Sales by Market

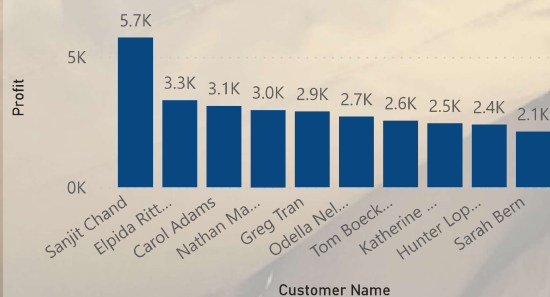
Market ● Asia Pacific ● Europe ● USCA ● LATAM ● Africa




Sales by Country



Top 10 Profit by Customer Name



Top 5 Profit Products



Top 5 Loss Products

