

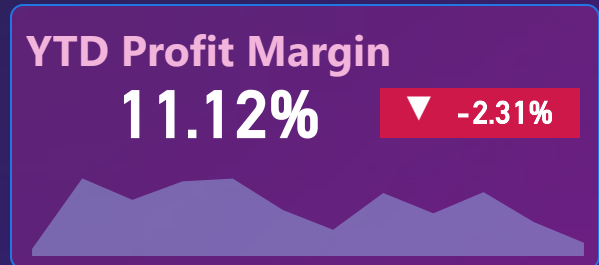

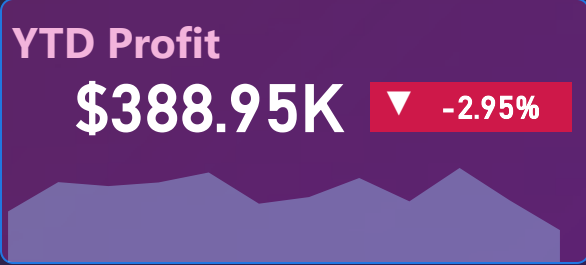

# ECOMMERCE SALES DASHBOARD

Segment

Consumer

Corporate

Home Office



Sales By Category

Category	YTD Sales	PYTD Sales	YoY Sales	Trend
Office Supplies	\$2.09M	2.09M	-0.08%	▼
Furniture	\$0.77M	0.78M	-1.80%	▼
Technology	\$0.64M	0.64M	-1.13%	▼

