



Business Insights 360



Info

Download **user manual** and get to know the key information of this tool.




Finance View

Get **P & L statement** for any customer / product / country or aggregation of the above over any time period and More..



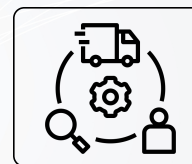
Sales View

Analyze the performance of your customer(s) over key metrics like Net Sales, Gross Margin and view the same in **profitability / Growth matrix**.




Marketing View

Analyze the performance of your product(s) over key metrics like Net Sales, Gross Margin and view the same in **profitability / Growth matrix**.



Supply Chain View

Get **Forecast Accuracy**, Net Error and risk profile for product, segment, category, customer etc.



Executive View

A **top level dashboard** for executives consolidating top insights from all dimensions of business.



Support

Get your **issues resolved** by connecting to our support specialist.

Last Refresh Date :Saturday, 14 September, 2024

Values are in : Millions and USD (\$)

Sales data loaded until Dec 21