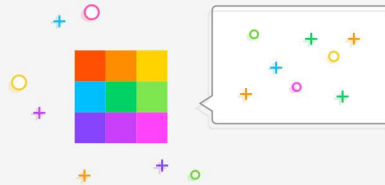




Home > Blog > How-To > How To Save a Webpage as a PDF



HOW-TO GUIDES

How To Save a Webpage as a PDF

August 8, 2024 by Hung Nguyen

You can also read this article in [German](#), [Spanish](#), [French](#), [Indonesian](#), [Italian](#) and [Portuguese](#).

Wondering how you can edit and share websites—even if you don't have web access? Find out how to save a webpage as a PDF in seconds on any browser.

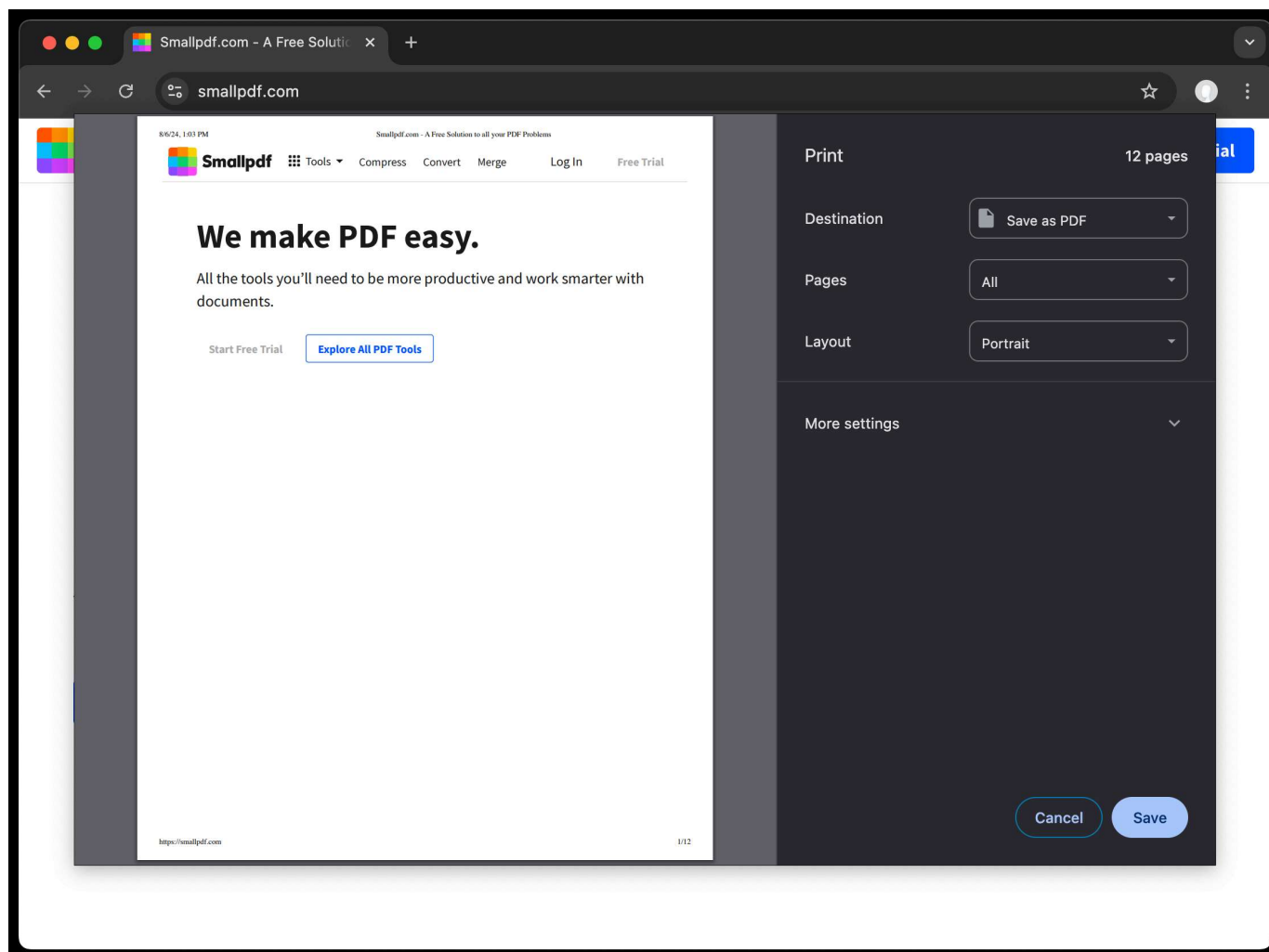
These days, saving and sharing web pages tends to be relatively straightforward. In most cases, you can bookmark a site on your favorite web browser so you can return to it later or send a site's URL to someone else so they can view that web page.

However, there are still times when you'll want another way to store websites—for example, if you know you'll need to access a page at a time when you won't have internet access. Additionally, you may want to save a web page in a format that allows you to annotate its content.

Are you asking yourself “how do I save a webpage as a PDF?” If so, read on for our explanation of how to save a website as a PDF document in the world's most popular browsers.

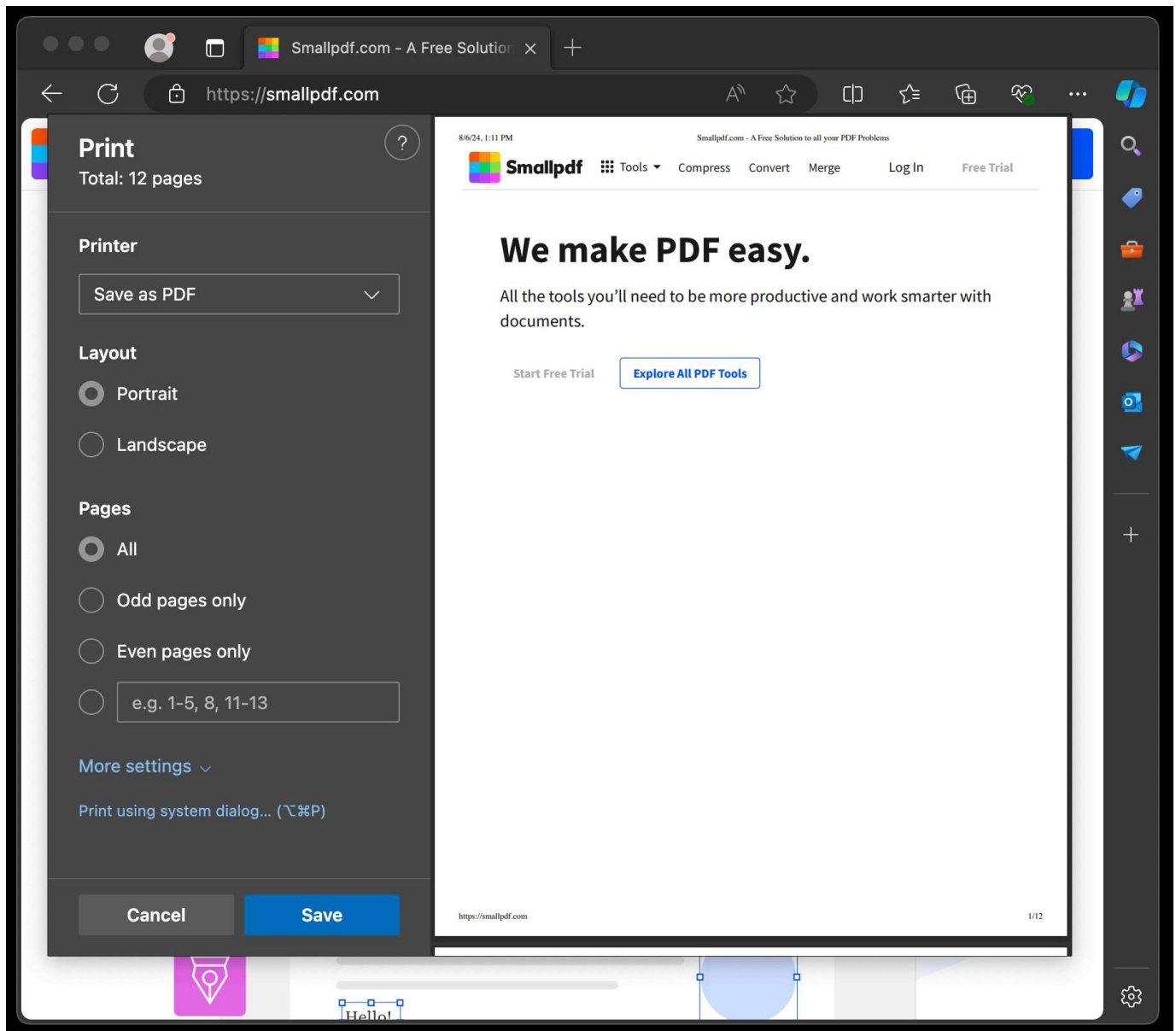
How to Save a Webpage as PDF in Chrome

1. Open the page you'd like to save.
2. Click the three dots on the top-right and choose “Print.”
3. Otherwise, press Ctrl + P (Windows) or Cmd + P (Mac).
4. Choose “Save as PDF” under the “Destination” section.
5. Click the “Save” button, and you're done.



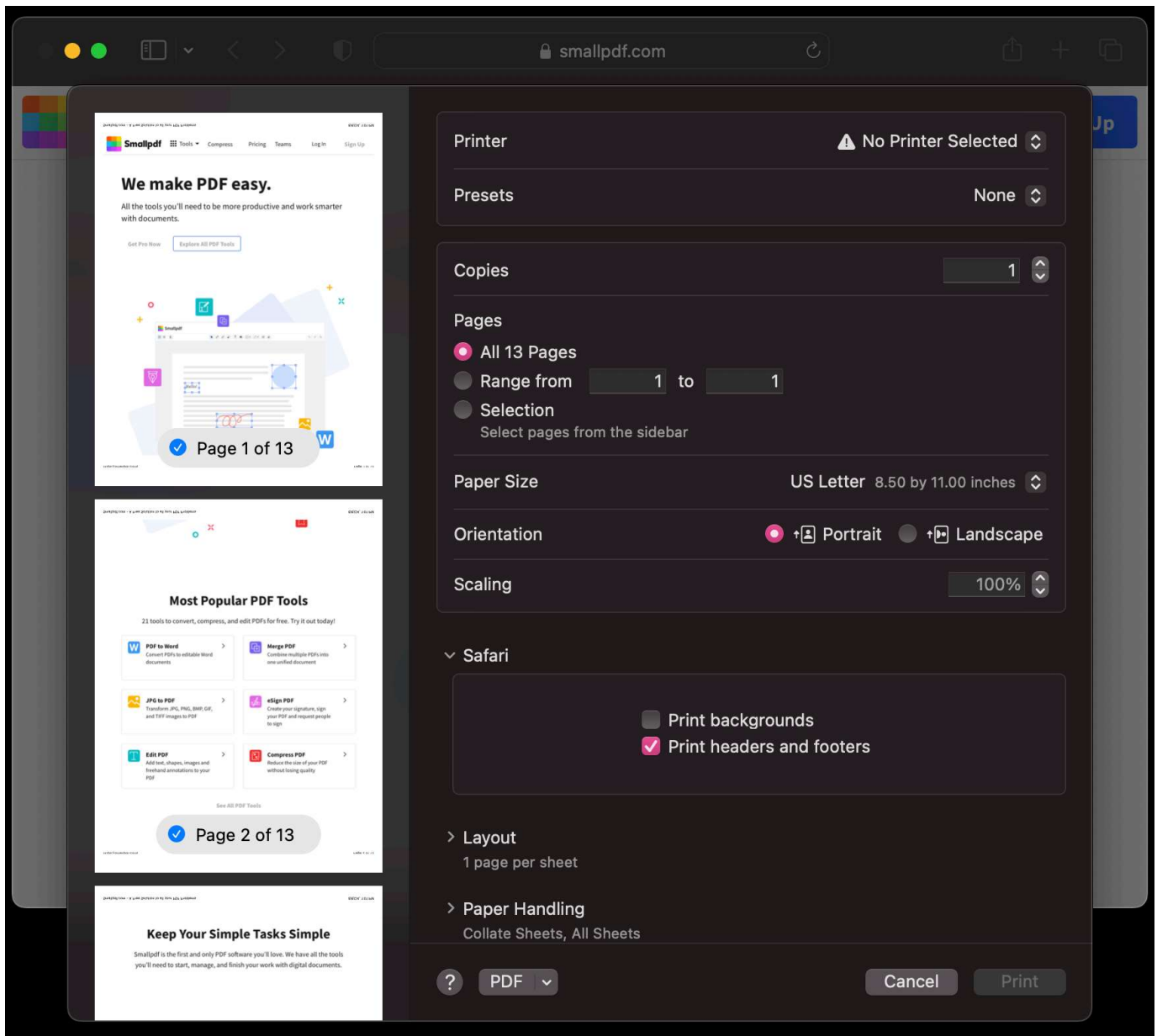
How to Save Webpage as PDF in Microsoft Edge

1. Access the web page you want to convert to PDF.
2. Click on the three dots found in the top-right and choose “Print.”
3. You can also press Ctrl + P (Windows) or Cmd + P (Mac).
4. Choose “Save as PDF” under “Printer.”
5. Click “Print,” and voilà—your web page is now a PDF.



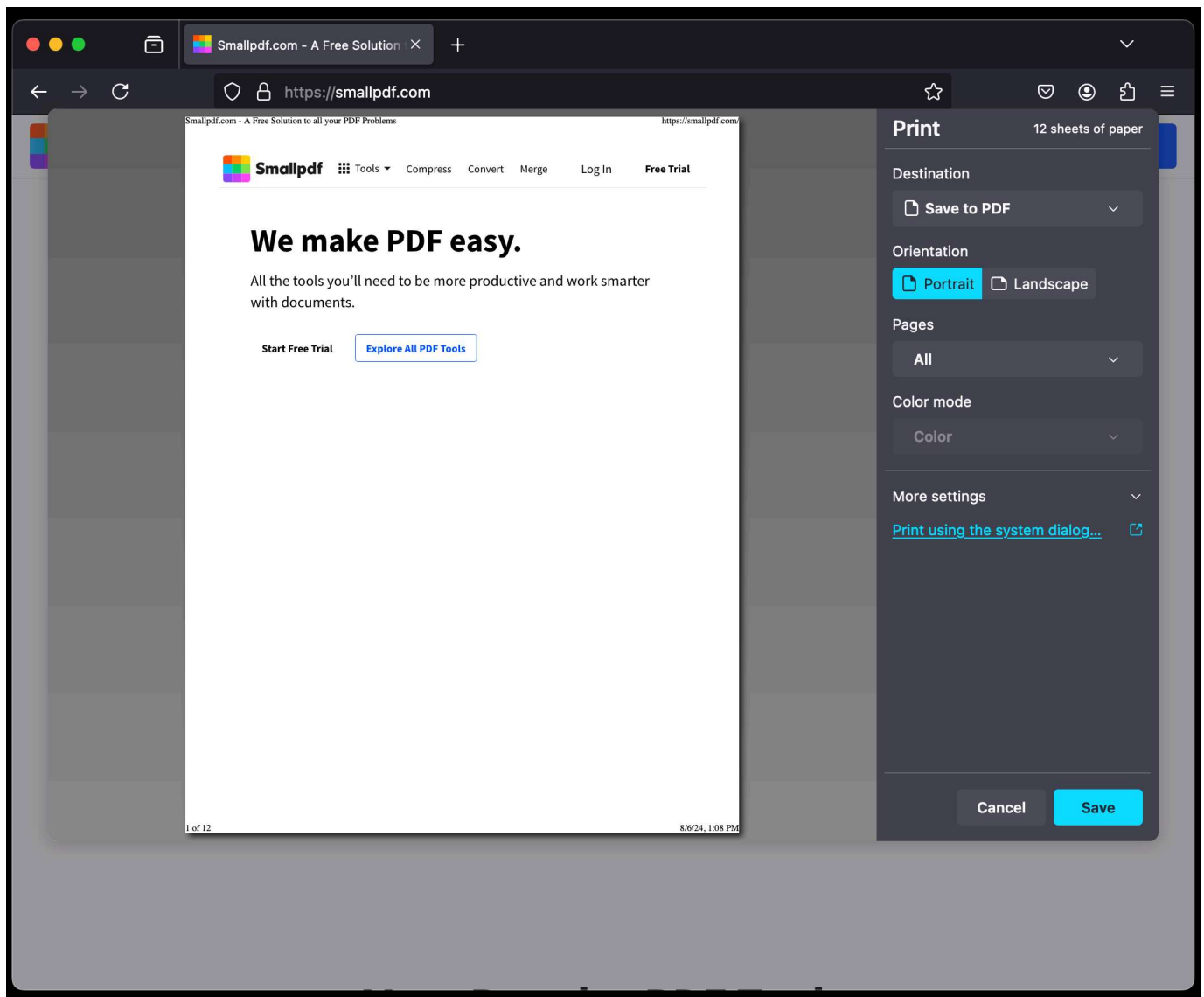
How to Save Web Page as PDF in Safari

1. Open the web page you're going to save as PDF.
2. Press Ctrl + P (Windows) or Cmd + P (Mac).
3. Click the drop-down arrow located in the bottom-left.
4. Choose "Save as PDF" and choose a location for the file.
5. Hit "Save" to download your new PDF.



How to Save an Entire Webpage as a PDF in Firefox

1. Open the page you want to save.
2. Click the three dots on the top-right and choose "Print."
3. Alternatively, you could press Ctrl + P (Windows) or Cmd + P (Mac).
4. Choose "Save to PDF" under the "Destination" section.
5. Click "Save" to download article as PDF.



As you can see, whether you're using Google Chrome, Microsoft Edge, Safari, or Firefox, converting a web page to PDF involves following a similar process: you'll open the print menu, select "Save as PDF," then download webpage as PDF. But before you export webpage to PDF, don't forget to check the customization options! Depending on the browser you're using, you may be able to set a new page title, margins, and color sizes for your PDF.

What Can You Do With Your New PDF?

PDF files excel at preserving documents, so you'll want to know how to make a webpage a PDF if you want to access it without an internet connection. However, editing these files might seem more difficult than

working with other file formats. Fortunately, that doesn't have to be the case—at least, not when you have access to the right software.

At Smallpdf, we pride ourselves on offering [dozens of PDF tools](#), all of which can unlock new possibilities for your PDFs. Now that you understand how to save HTML as PDF, here's a small selection of the tools Smallpdf users can use to work on these documents:

Delete PDF Pages

If you only need some of the pages in a PDF document, there's no reason to waste storage space hanging on to the rest. Smallpdf's [PDF page remover](#) can cut unneeded PDF pages out of your document while preserving the rest.

Compress PDF

Though PDFs tend to be smaller than many other document formats, there's still a possibility that your PDF file will be unusually large. To make life easier for you and anyone you plan on sending this file to, consider sending your oversized PDF through our [PDF compressor](#).

Protect PDF

If you're sharing or storing a particularly sensitive document as a PDF, you won't want just anyone to be able to open it. That won't be a problem when you use our [Protect PDF](#) tool, which will password-protect your files with AES 128-bit encryption.

Edit PDF

As we mentioned earlier, editing PDFs isn't as easy as editing Word or Excel documents. Fortunately, our [PDF Editor](#) can make this issue a thing of the past—with this tool, you can add shapes, images, highlighting, and annotations to your document. In addition to these capabilities, [Smallpdf Pro](#) users (or people using their seven-day free trial of this subscription) can edit text in their PDFs.

PDF Converter

Do you have a PDF file you want to share in another file format, or do you have another file you'd prefer to store in PDF form? If so, our PDF Converter has you covered. With this tool, you'll have the power to convert PDFs into [Word](#), [Excel](#), [PPT](#), or [JPEG](#) format—or to make any of these documents into a PDF.

Chat With PDF

Smallpdf's newest, most exciting features use artificial intelligence to give our users new ways to interact with their files. Take [Chat with PDF](#), for example—this tool lets people upload PDF documents and ask questions about their contents.

Know Where to Work On Your PDF Web Pages

It's all too common for people to wonder “how do you save a webpage as a PDF,” but once you know the basics of how to save website as PDF, this process shouldn't be especially complicated. However, being able to download web page as PDF is just the first step. Once you've stored a website in this format, you might want to do anything from removing unneeded pages to converting it into an entirely different file type.

With assistance from Smallpdf, you'll be able to work on your new PDF files in many different ways. Our web-based tools can be accessed through any of the browsers listed in this article, and you can use them for free—no registration required!

Explore Our PDF Tools



Hung Nguyen

Senior Growth Marketing Manager @Smallpdf

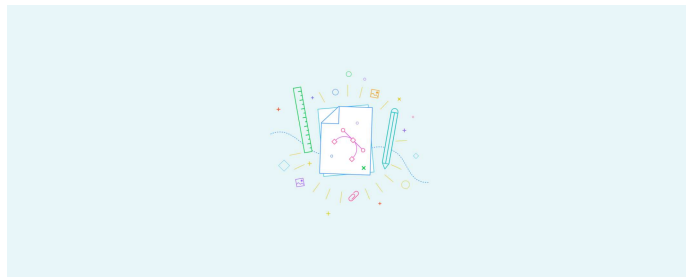
Related articles



HOW TO CONVERT PDF TO WORD

How To Insert PDF Into Word


The easiest ways to insert a PDF into a Word document, either as an image or in an editable format, online or offline.



HOW TO CONVERT PDF DOCUMENTS

Convert PPT to JPG Online

The best online app to convert PowerPoint slides to JPG images for free. No signup or email is required to use.




HOW-TO GUIDES

AI Article Summarizer – Three Fast & Free Methods

Summarize text, articles, webpages, documents, and PDFs with these simple tools. Get key terms, points, and bullet points in an instant—all for free.

[Show more →](#)


Compress


 Compress PDF

Convert

 PDF Converter

AI PDF

 Chat with PDF


 AI PDF Summarizer

 Translate PDF


Organize

 Merge PDF

 Split PDF

 Rotate PDF

 Delete PDF Pages


 Extract PDF Pages


View & Edit

 Edit PDF


 PDF Annotator

 PDF Reader

 Number Pages

 Crop PDF

 Redact PDF

 Watermark PDF

Convert from PDF

 PDF to Word


 PDF to Excel

 PDF to PPT

 PDF to JPG

Convert to PDF

 Word to PDF

 Excel to PDF

 PPT to PDF

 JPG to PDF

 PDF OCR

Sign

 eSign PDF

More

 Unlock PDF

 Protect PDF

 Flatten PDF

 PDF Scanner

We make PDF easy.

Business	About	Pricing	Download Smallpdf
Education	Help	Teams	iOS App
	Blog	Embed PDF	Android App
		Developers	PDF Scanner
			Windows App



[Privacy Notice](#) [Terms & Conditions](#) [Imprint](#) [Contact Us](#)

© 2024 Smallpdf AG — Made with ❤️ for the people of the internet.