

Credit Card Transaction Report

Q1

Q2

Q3

Q4



F



M

Week_St...

All

Revenue

55M

Total Intrest

8M

Trans Amt

44.52M

Trans Count

655.65K

High

Low

Medium

Blue

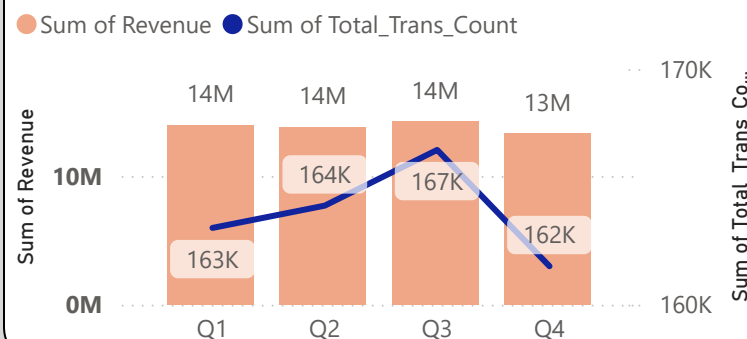
Gold

Platinum

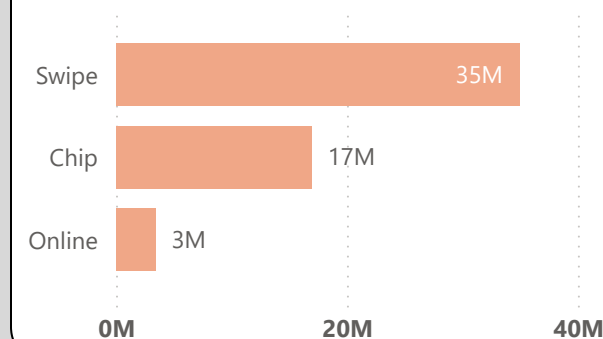
Silver

Card_Category	Sum of Total_Trans_Amt	Sum of Interest_Earned	Sum of Revenue
Blue	36957875	6495888	46139398
Gold	2024078	373784	2454072
Platinum	953314	161629	1135608
Silver	4586746	812081	5586332
Total	44522013	7843382	55315410

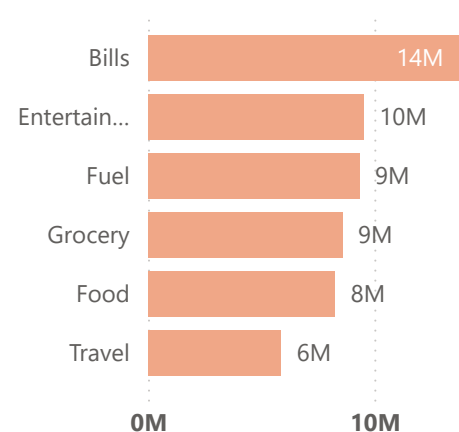
QTR Revenue and Total_Trans_Count by Qtr



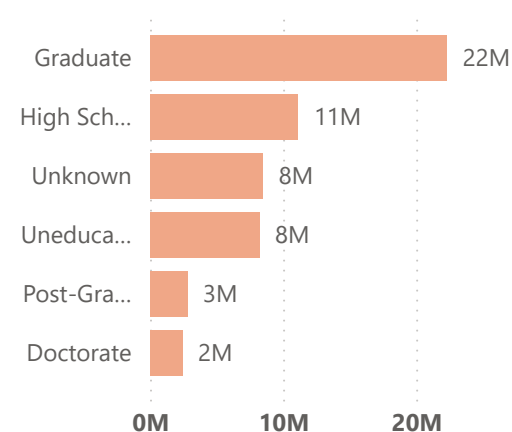
Revenue by Use Chip



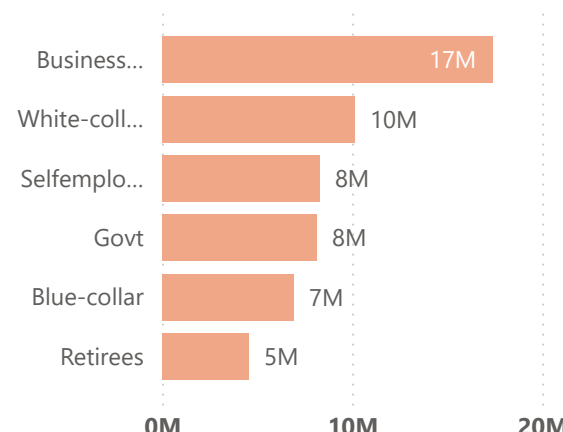
Revenue by Expenditure Type



Revenue by Education Type



Revenue by Customer Job



Revenue by Card Type

