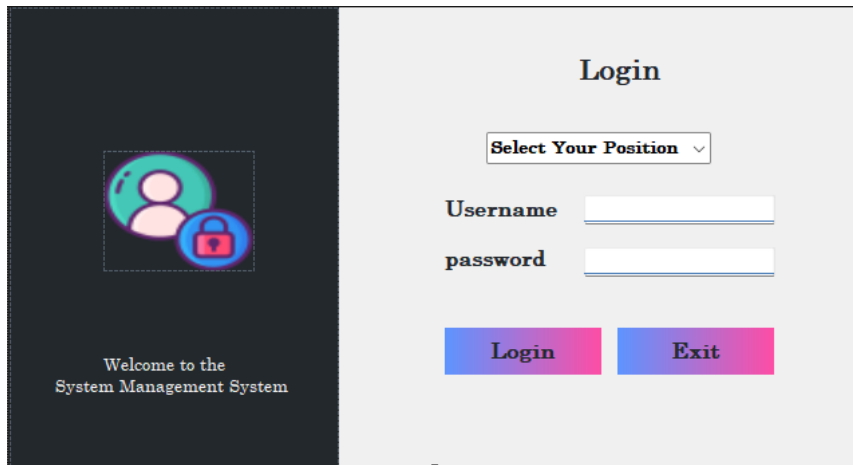


1) LogIn Form



The login form is divided into two main sections. The left section has a dark background and features a circular icon with two stylized figures and a padlock. Below the icon, the text 'Welcome to the System Management System' is displayed. The right section has a light gray background and is titled 'Login'. It contains a dropdown menu labeled 'Select Your Position', followed by input fields for 'Username' and 'password'. At the bottom of the right section are two buttons: 'Login' and 'Exit'.

Welcome to the
System Management System

Login

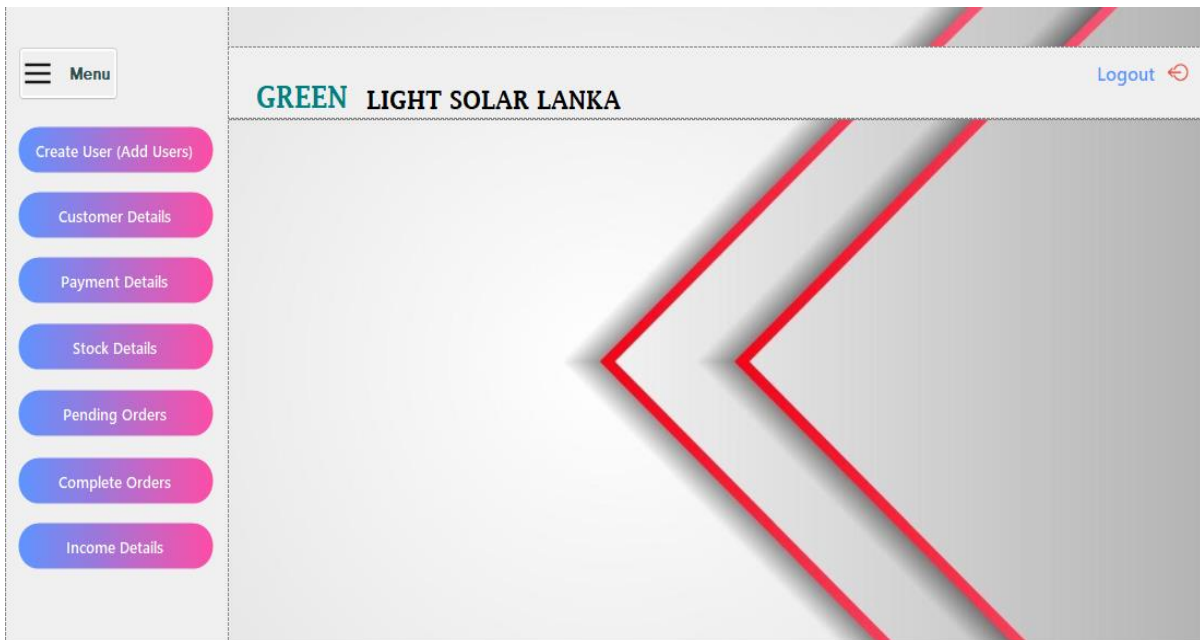
Select Your Position ▾

Username

password

Login Exit

2) Owner main page



The owner main page features a sidebar menu on the left and a main content area on the right. The sidebar menu is titled 'Menu' and includes buttons for 'Create User (Add Users)', 'Customer Details', 'Payment Details', 'Stock Details', 'Pending Orders', 'Complete Orders', and 'Income Details'. The main content area has a header with the text 'GREEN LIGHT SOLAR LANKA' and a 'Logout' button with a circular arrow icon. The background of the main content area is light gray with a large, stylized red arrow graphic pointing to the right.

Menu

Create User (Add Users)

Customer Details

Payment Details

Stock Details

Pending Orders

Complete Orders

Income Details

GREEN LIGHT SOLAR LANKA

Logout ↻

3)Add User

Create User (Register User)

Username

Password

Name

Contact No

Add User

Clear

Remove

Create User

4)Customer details page

View Customer Details

Enter Customer Code

Search

Customers Details


5) Customer Payment details page

Payment Details


Customer Payment Details

6) Company Stock details page

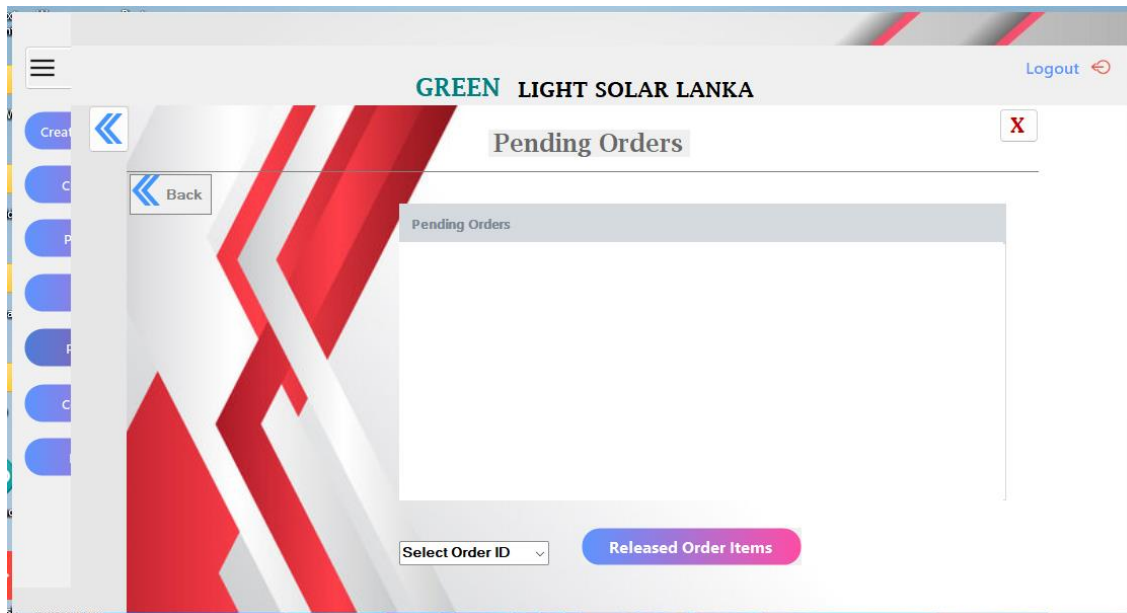
Stock Details

 Back

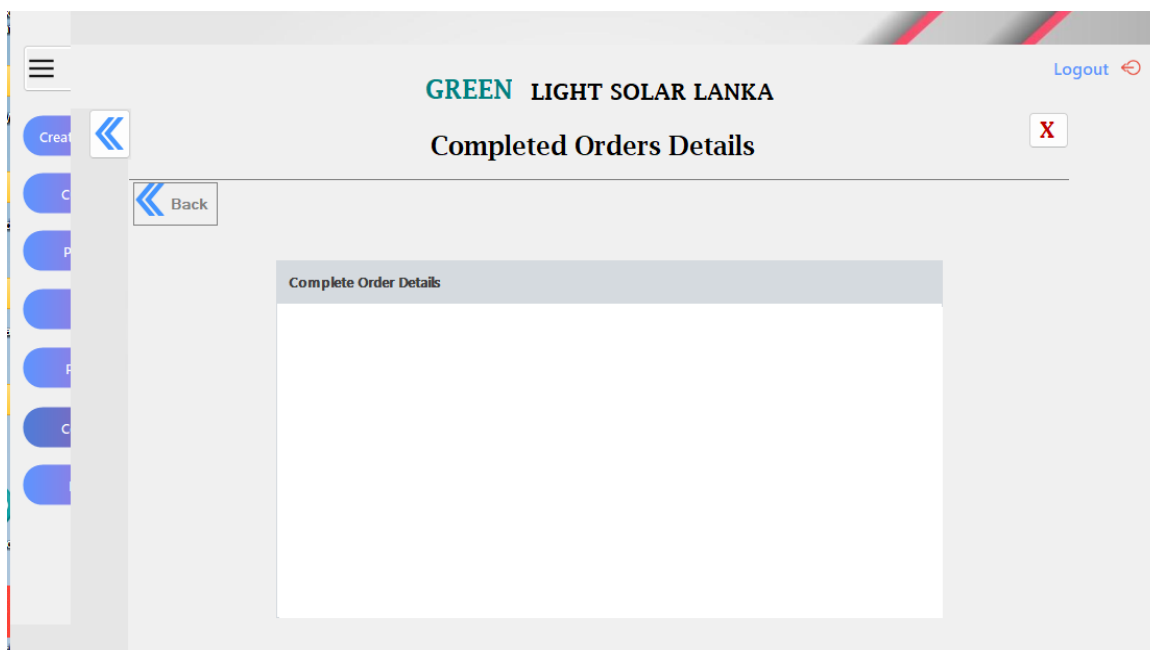
Stock Details



7) Pending Order page



8) Already Completed Orders page



9)Income Report

GREEN LIGHT SOLAR LANKA

Logout

Income Details

Income Report

From Date: Wednesday, June 15, 2022 To Date: Wednesday, June 15, 2022

Sales Qty	Cost Amount	Income	Profit

GREEN LIGHT SOLAR LANKA

Legend: Income (blue), Cost (orange), Profit (red)

10)Storekeeper main page

GREEN LIGHT SOLAR LANKA

Store Keeper Main

Logout

Pending Orders

Complete Orders Details

ADD Items

Store Details

Damaged Items

11)Damage Item page

Damage Items Details

X

Back

Add Damage Items

Item Code

Date

Wednesday, June 15, 20

ADD Damage Item

Clear

12)Add Item page

Add Items

X

Back

Invoice No

Item Code

Date

Wednesday, June 15, 2022

Select Item

Invater Model

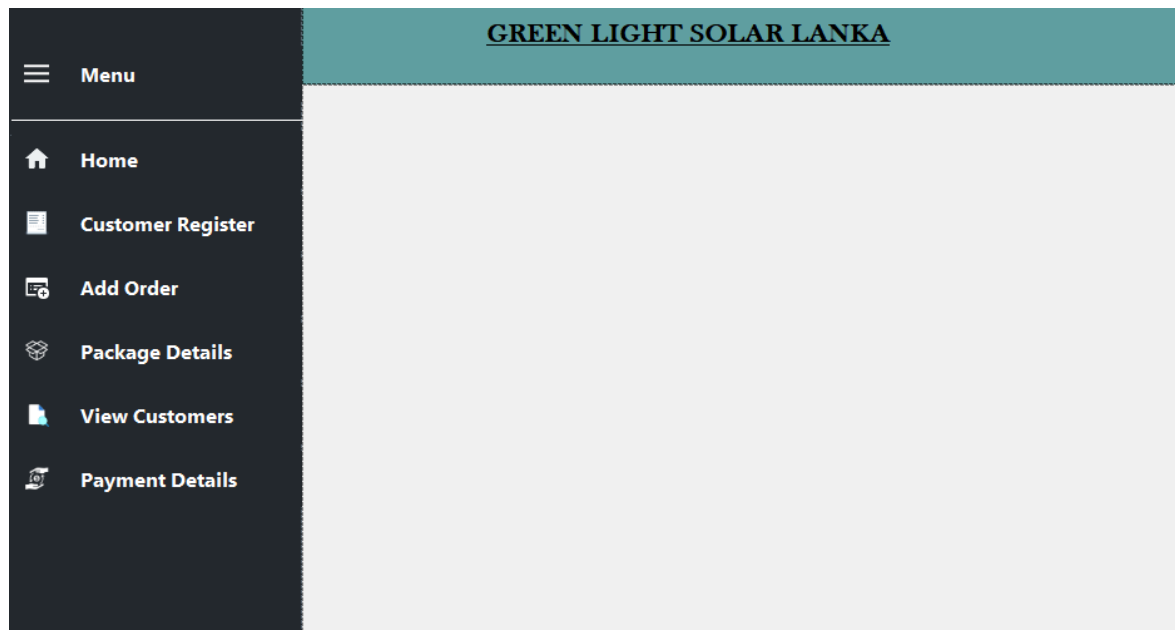
Qty

ADD

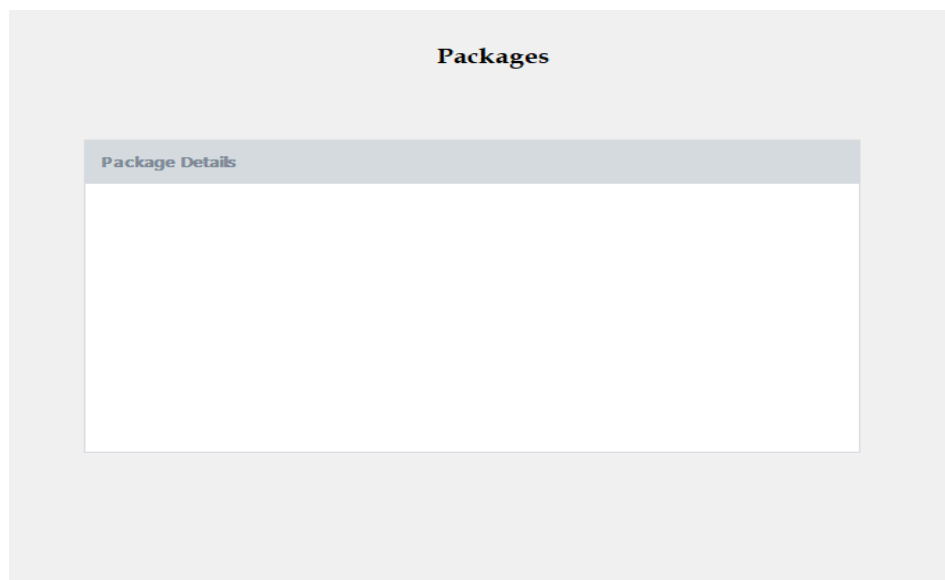
Clear

Pending Orders

13)Company Employee main page



14)Package details page



14)Add Customer page

Register Customers

Customer ID :

Customer NIC :

First Name :

Last Name :

Address :

Email :

Phone Number :

Bill No :

Register

Exit

15)Payment details page

<<

Payment

X

Payment No

Package No

Amount

Customer ID

Date

Wednesday, June 15, 2022

Status

Pay

Clear

Bank

Credit Card

1234 5678 9000 0000

Card Holder

16)Add Order page

Add Orders

Package Code

Location

Customer ID

Status

Order ID

Details Of Selected Package

System Model

Min Generation (kwh)

Inveter Model

No Of Panels

Typical Area required for installation

Amount


ADD

View Packages

Clear

17)payment Report

GREEN LIGHT
SOLAR LANKA



Payment Report

Green Light Solar Lanka

We Create,We Design,We Develop

Print Date: 14/06/2022 22:26:12

Item_id	Invoice_no	Type	Price	Qty	date
---------	------------	------	-------	-----	------