

Navigation

Employees

Finance

Hired Employees

1000



Separated Employees

85



Net Employees

915



Retention Rate

81.42%



Turnover Rate

18.58%

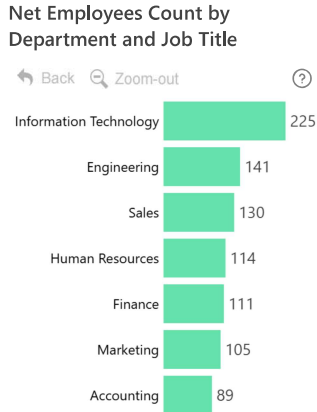
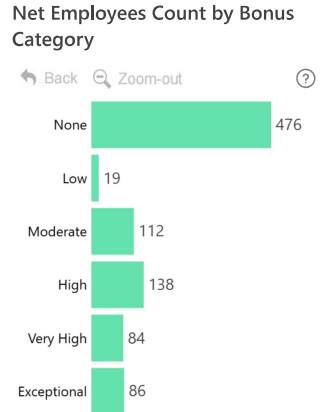
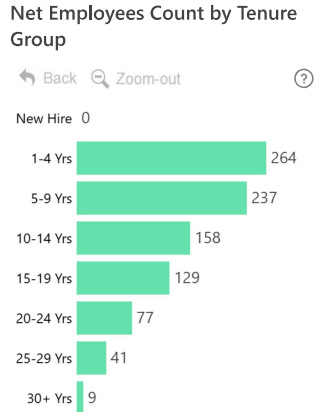
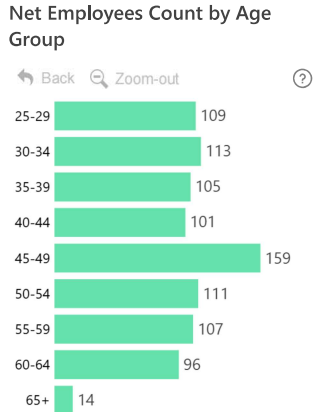
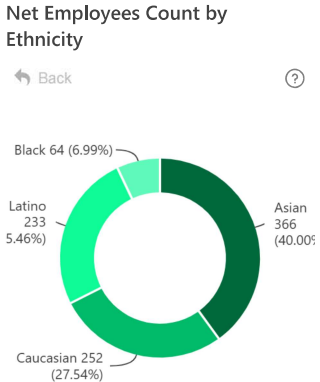


Filters

Values

All filters applied are displayed here.

Clear all slicers



Salary Category

All

Business Unit

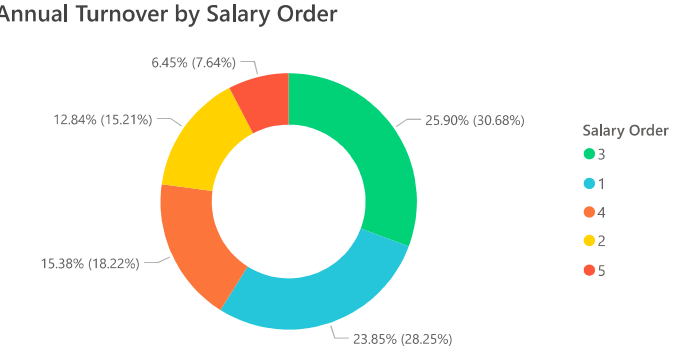
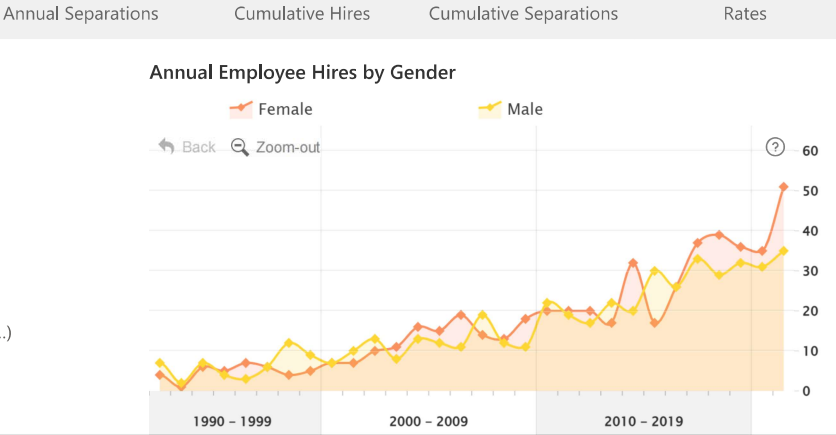
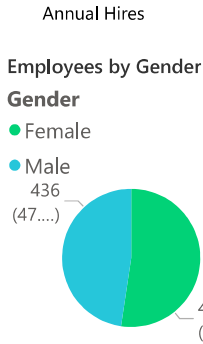
All

Country

All

City

All



Navigation

- Employees
- Finance

Filters

Values

All filters applied
are displayed
here.

Clear all slicers

Salary Category

All

Business Unit

All

Country

All

City

All

Maximum Salary

258K

Average Salary

113K

Minimum Salary

40.1K

Avg. Salary Male

\$114K

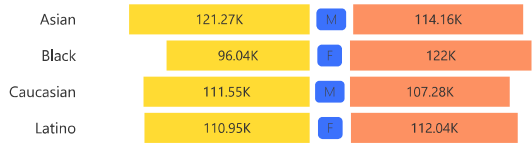
Avg. Salary Female

\$112K


Higher Salary

Male

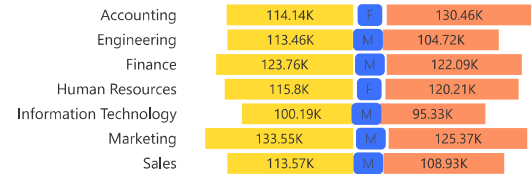
Average Salary by Ethnicity



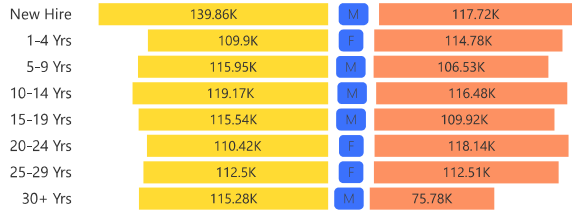
Average Salary by Age Group



Average Salary by Department

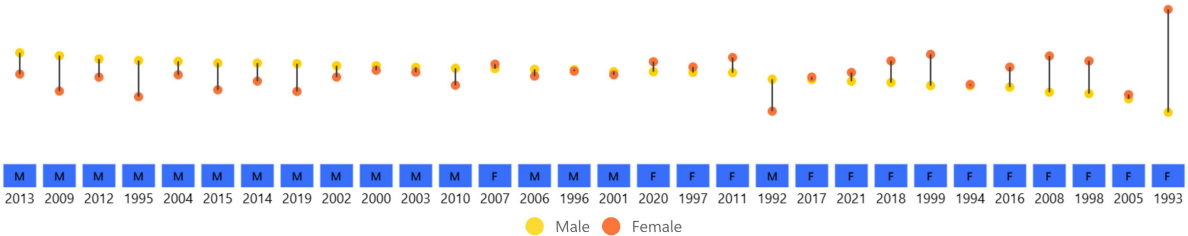


Average Salary by Tenure Group



Male Female

Gender Pay Gap: Comparative Annual Salary Averages Over the Years



Male Female

Average Salary by Job Title

Job Title	Average Salary Female	Average Salary Male	Gender
Vice President	\$2,17,681	\$2,26,299	M
Director	\$1,69,559	\$1,74,124	M
Sr. Manger	\$1,42,215	\$1,39,347	F
Manager	\$1,11,481	\$1,14,738	M
Operations Engineer	\$95,899	\$1,08,465	M
Engineering Manager	\$98,165	\$1,04,313	M
Controls Engineer	\$1,00,128	\$98,623	F
Cloud Infrastructure Architect	\$83,167	\$94,549	M
Automation Engineer	\$99,014	\$89,897	F
Enterprise Architect	\$82,279	\$89,538	M
Sr. Analyst	\$85,795	\$86,977	M
Sr. Business Partner	\$85,694	\$84,450	F
Sr. Account Representative	\$85,464	\$83,497	F
IT Systems Architect	\$78,793	\$83,428	M
Quality Engineer	\$85,789	\$82,082	F
System Administrator	\$78,535	\$81,006	M
Network Architect	\$79,487	\$80,849	M
Service Desk Analyst	\$84,020	\$80,639	F
Computer Systems Manager	\$81,169	\$79,730	F
Total	\$1,12,314	\$1,14,188	M