

Visualizations

Filters

Data

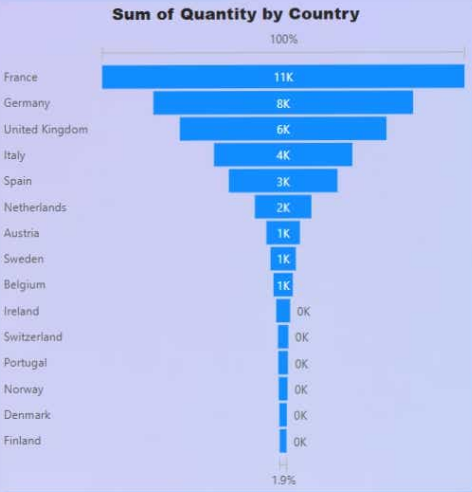
Search

Orders1

- ☐ Category
- ☐ City
- ☐ Country
- ☐ Customer ID
- ☐ Customer Na...
- ☐ Σ Discount
- ☒ Order Date
- ☐ Order ID
- ☐ Product ID
- ☐ Product Name
- ☐ Σ Profit
- ☐ Profit_margin
- ☐ Σ Quantity
- ☐ Region
- ☐ Row ID
- ☐ Σ Sales

Page-2

Country	Central	North	South	Total
Austria	21,442.26			21,442.26
Belgium	11,572.59			11,572.59
Denmark		4,282.05		-4,282.05
Finland		3,905.73		3,905.73
France	1,09,029.00			1,09,029.00
Germany	1,07,322.82			1,07,322.82
Ireland		7,392.38		-7,392.38
Italy			19,828.76	19,828.76
Netherlands	41,070.07			-41,070.07
Norway		5,167.77		5,167.77
Portugal			8,703.06	-8,703.06
Spain			54,390.12	54,390.12
Sweden		7,519.37		-17,519.37
Switzerland	7,237.47			7,237.47
United Kingdom		1,11,900.15		1,11,900.15
Total	2,15,534.07	91,779.86	65,515.82	3,72,829.74



Filters

Visualizations

Data

Search

- ☒ Orders1
- ☐ Category
- ☐ City
- ☐ Country
- ☐ Customer ID
- ☐ Customer Na...
- ☐ Discount
- ☒ Order Date
- ☐ Order ID
- ☐ Product ID
- ☐ Product Name
- ☐ Profit
- ☐ Profit_margin
- ☐ Quantity
- ☐ Region
- ☐ Row ID
- ☐ Sales

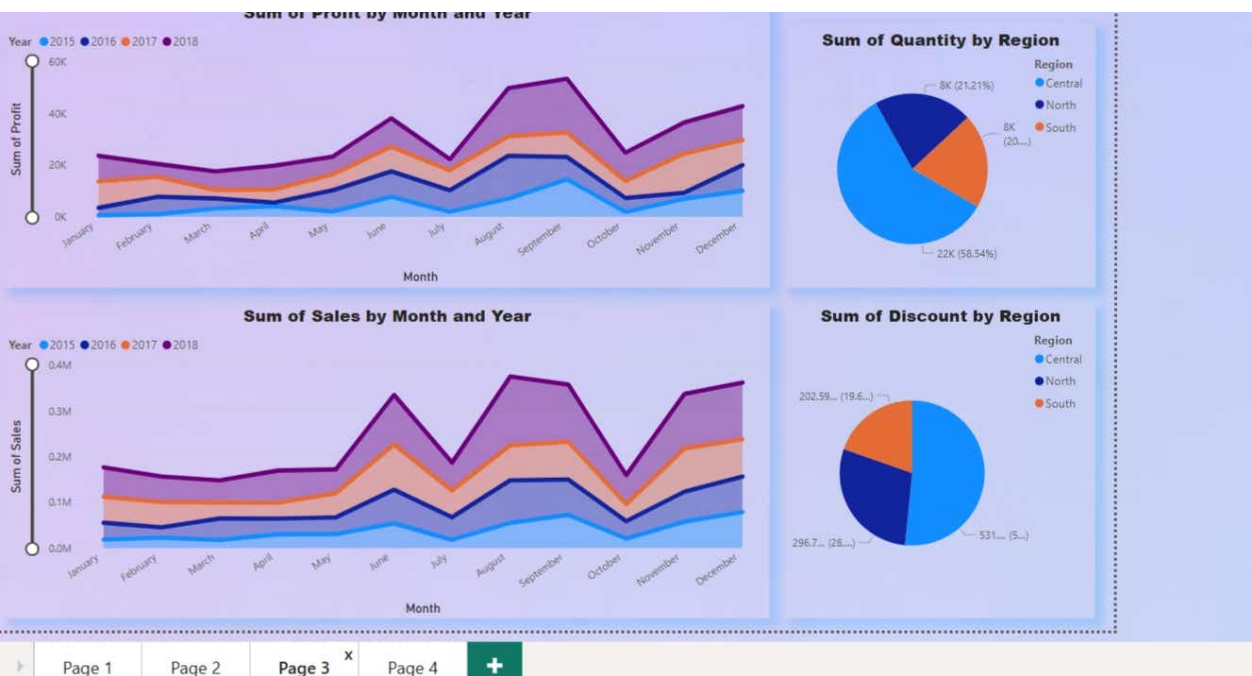
Page 1

Page 2 x

Page 3

Page 4





Filters

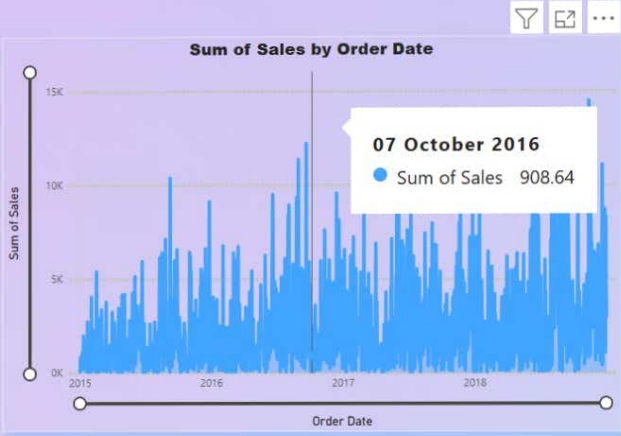
Visualizations

Data

Search

Orders1

- ☐ Category
- ☐ City
- ☐ Country
- ☐ Customer ID
- ☐ Customer Na...
- ☐ Σ Discount
- ☒ Order Date
- ☐ Order ID
- ☐ Product ID
- ☐ Product Name
- ☐ Σ Profit
- ☐ Profit_margin
- ☐ Σ Quantity
- ☐ Region
- ☐ Row ID
- ☐ Σ Sales



Sub-Category	Furniture	Office Supplies	Technology	Total
Bookcases	56,407.27			56,407.27
Copiers			56,199.65	56,199.65
Appliances		46,337.43		46,337.43
Phones			37,344.37	37,344.37
Accessories			33,441.54	33,441.54
Art		30,793.70		30,793.70
Storage		27,949.92		27,949.92
Chairs	19,791.57			19,791.57
Binders		19,760.22		19,760.22
Machines			17,287.09	17,287.09
Furnishings	13,649.73			13,649.73
Supplies		9,625.11		9,625.11
Paper		8,883.56		8,883.56
Envelopes		8,640.47		8,640.47
Fasteners		4,427.60		4,427.60
Labels		3,288.92		3,288.92
Tables	-20,998.42			-20,998.42
Total	68,850.14	1,59,706.94	1,44,272.66	3,72,829.74

Data

- Search
- Orders1
- ☐ Category
 - ☐ City
 - ☐ Country
 - ☐ Customer ID
 - ☐ Customer Na...
 - ☐ Σ Discount
 - ☒ Order Date
 - ☐ Order ID
 - ☐ Product ID
 - ☐ Product Name
 - ☐ Σ Profit
 - ☐ Profit_margin
 - ☐ Σ Quantity
 - ☐ Region
 - ☐ Row ID
 - ☐ Σ Sales