

HR ANALYTICS DASHBOARD

Human
Resources

Life
Sciences

Marketing

Medical

Other

Female

Male

Total Employees

1470

Attrition

237

Attrition Rate

16.12%

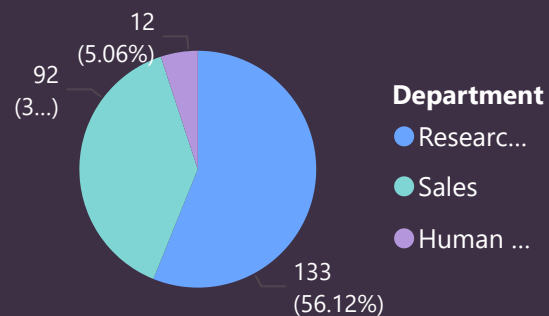
Active Employees

1233

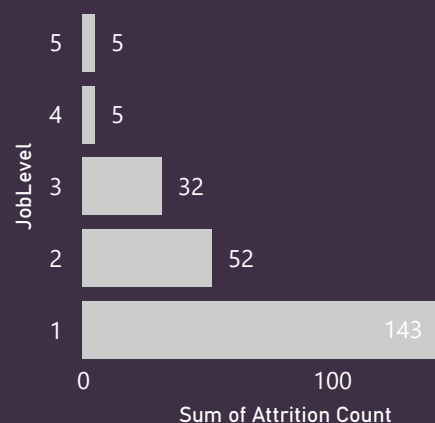
Average Age

37

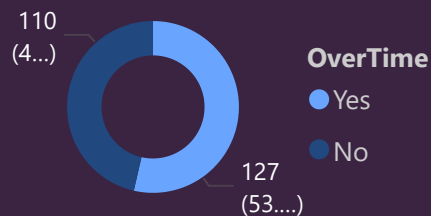
Department wise Attrition



Attrition by JobLevel



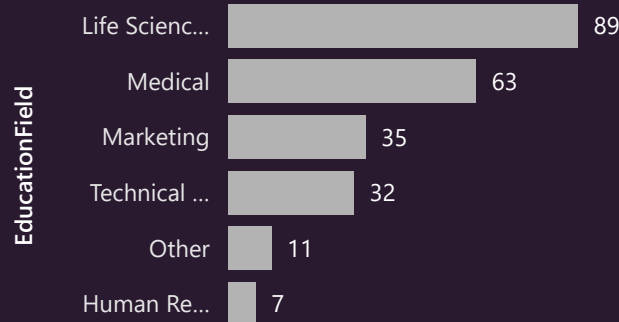
Attrition on overtime



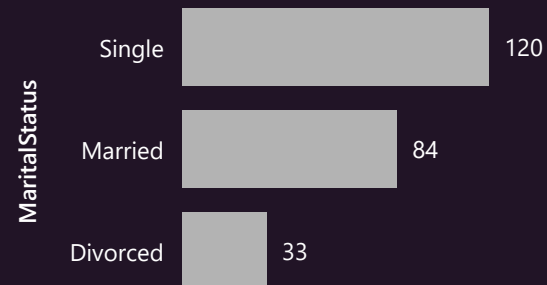
Job Satisfaction Rating

JobRole	1	2	3	4	Total
Sales Representative	12	21	27	23	83
Sales Executive	69	54	91	112	326
Research Scientist	54	53	90	95	292
Research Director	15	16	27	22	80
Manufacturing Director	26	32	49	38	145
Manager	21	21	27	33	102
Laboratory Technician	56	48	75	80	259
Human Resources	10	16	13	13	52
Healthcare Representative	26	19	43	43	131

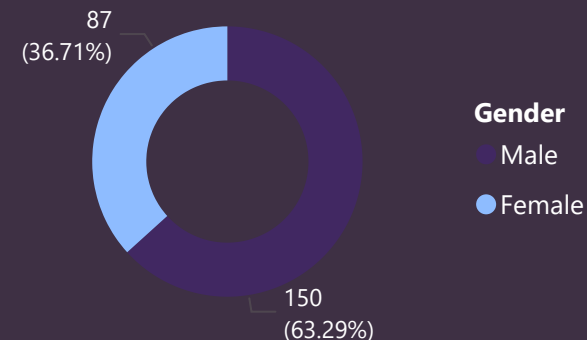
Attrition Count by EducationField



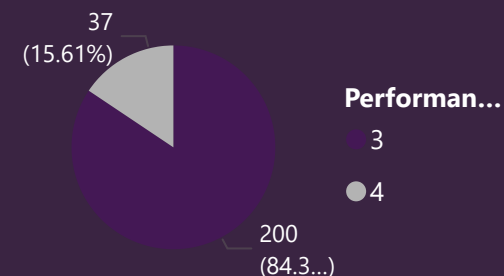
Attrition Count by Marital Status



Attrition by Gender



Attrition Count by PerformanceRating



HR ANALYTICS DASHBOARD

Human
Resources

Life
Sciences

Marketing

Medical

Other

Female

Male

Total Employees

1470

Attrition

237

Attrition Rate

16.12%

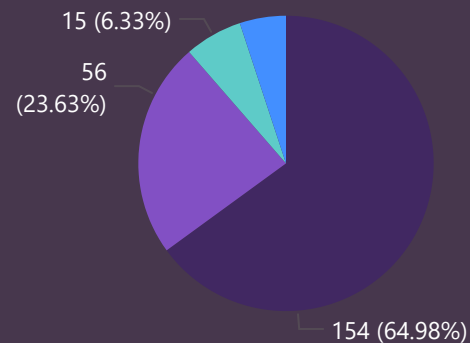
Active Employees

1233

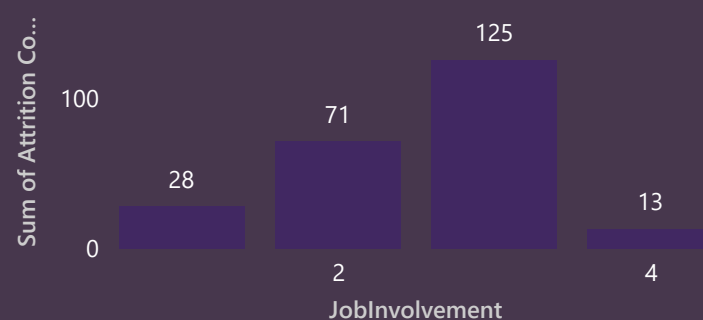
Average Age

37

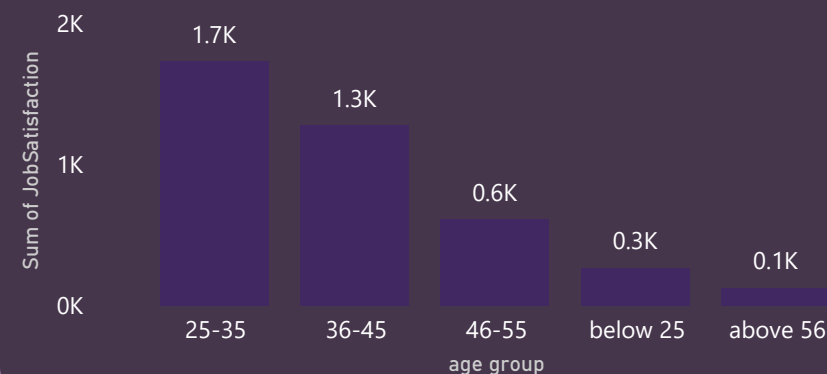
Attrition on StockOptionLevel



Sum of Attrition Count by JobInvolvement

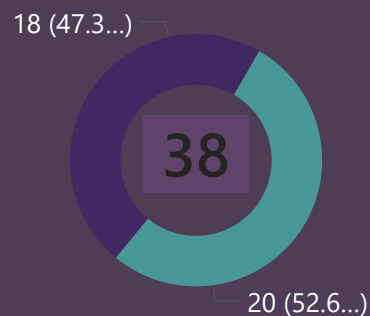


Job Satisfaction by age group

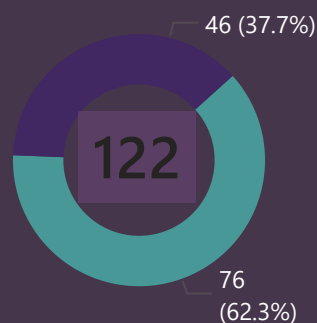


Attrition Rate by Gender for various age groups

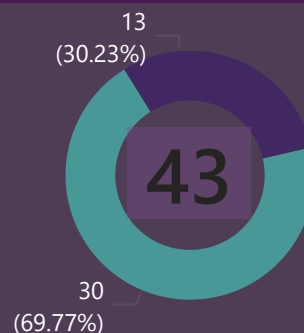
Under 25



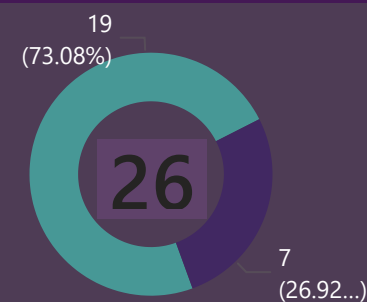
25-35



36 -45



46 -55



Above 56

