

Story board

This graph explain about the top 10 bank..

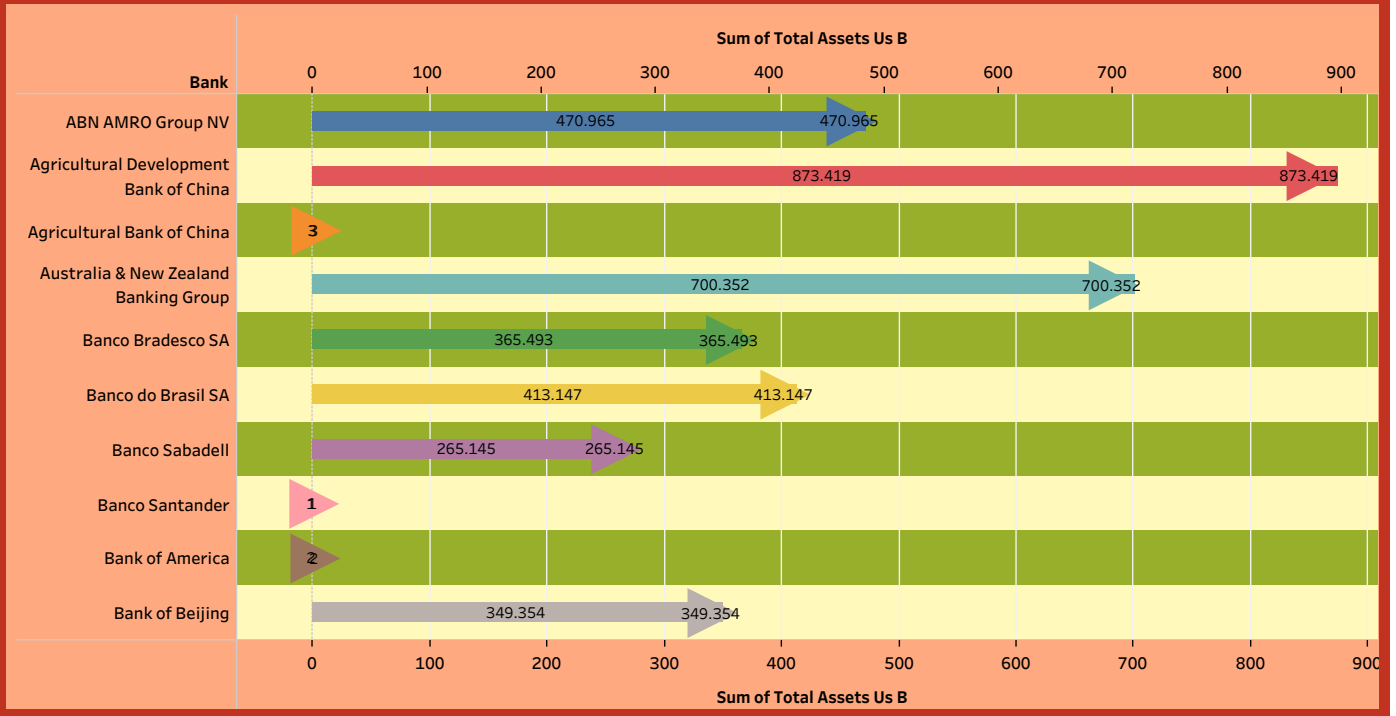
This graph explain about the top 25 bank..

This graph explain about the top banks a..

This graph explain about the top10 coun..

This graph explain about the total asset..

This graph explain about the total asset..



Story board

This graph explain
about the top 10 bank..

This graph explain
about the top 25 bank..

This graph explain
about the top banks a..

This graph explain
about the top10 coun..

This graph explain
about the total asset..

This graph explain
about the total asset..

Rabobank Group

National Australia Bank

Standard Chartered Plc

Morgan Stanley

European Investment Bank

Bank of Nova Scotia

Industrial Bank Co. Ltd

Australia & New Zealand Banking Group

Commonwealth Bank of Australia

Nordea

Agricultural Development Bank of China

BBVA

Shanghai Pudong Development Bank

China Merchants Bank

China Minsheng Banking Corp

Royal Bank of Scotland Group

Goldman Sachs Group

Credit Suisse Group

DZ Bank AG

UBS Group AG

China CITIC Bank Corp

Westpac Banking Corp

Credit Mutuel

Intesa Sanpaolo

China Everbright Bank

Story board

This graph explain about the top 10 bank..

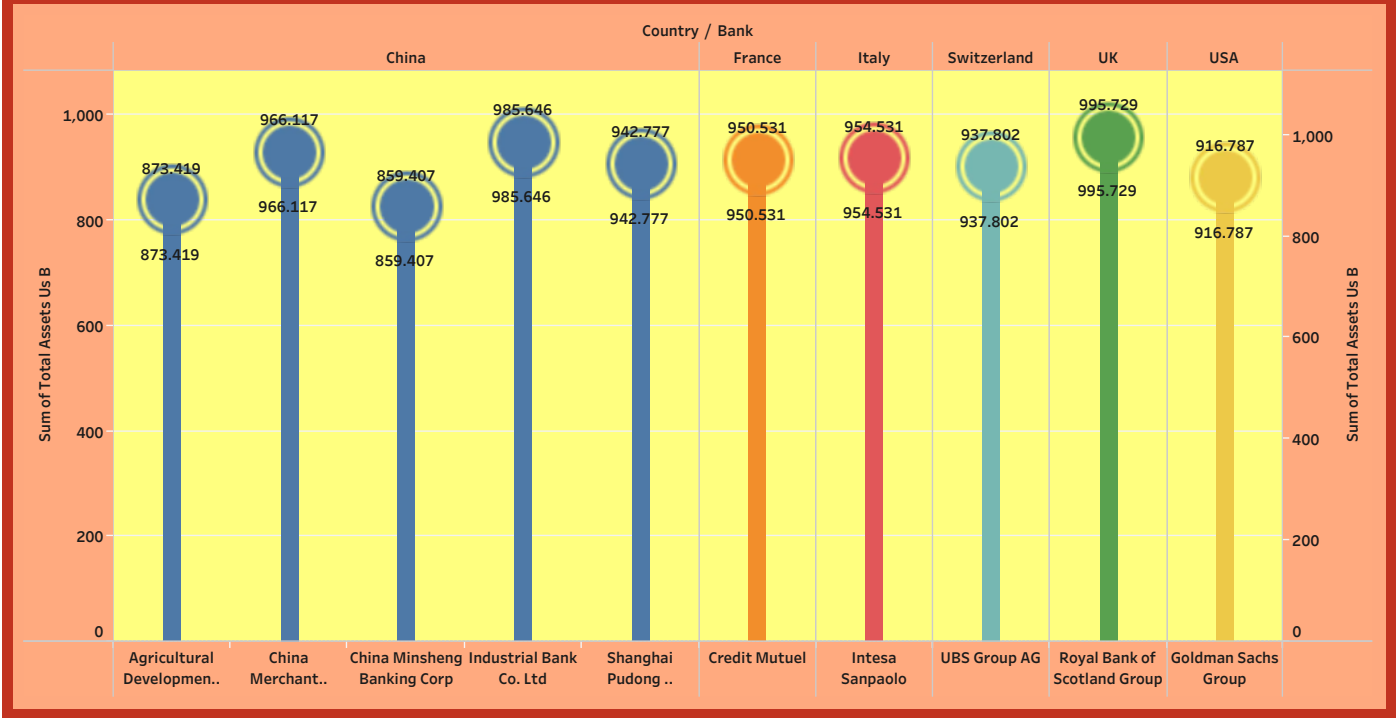
This graph explain about the top 25 bank..

This graph explain about the top banks a..

This graph explain about the top10 coun..

This graph explain about the total asset..

This graph explain about the total asset..



Story board

This graph explain
about the top 10 bank..

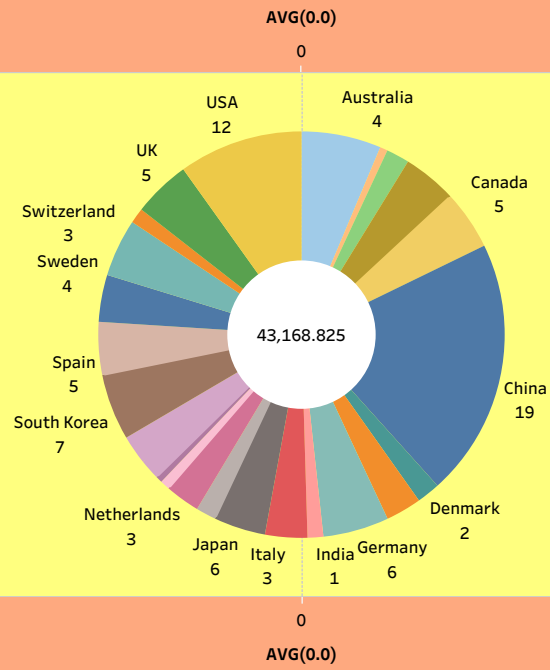
This graph explain
about the top 25 bank..

This graph explain
about the top banks a..

This graph explain
about the top10 coun..

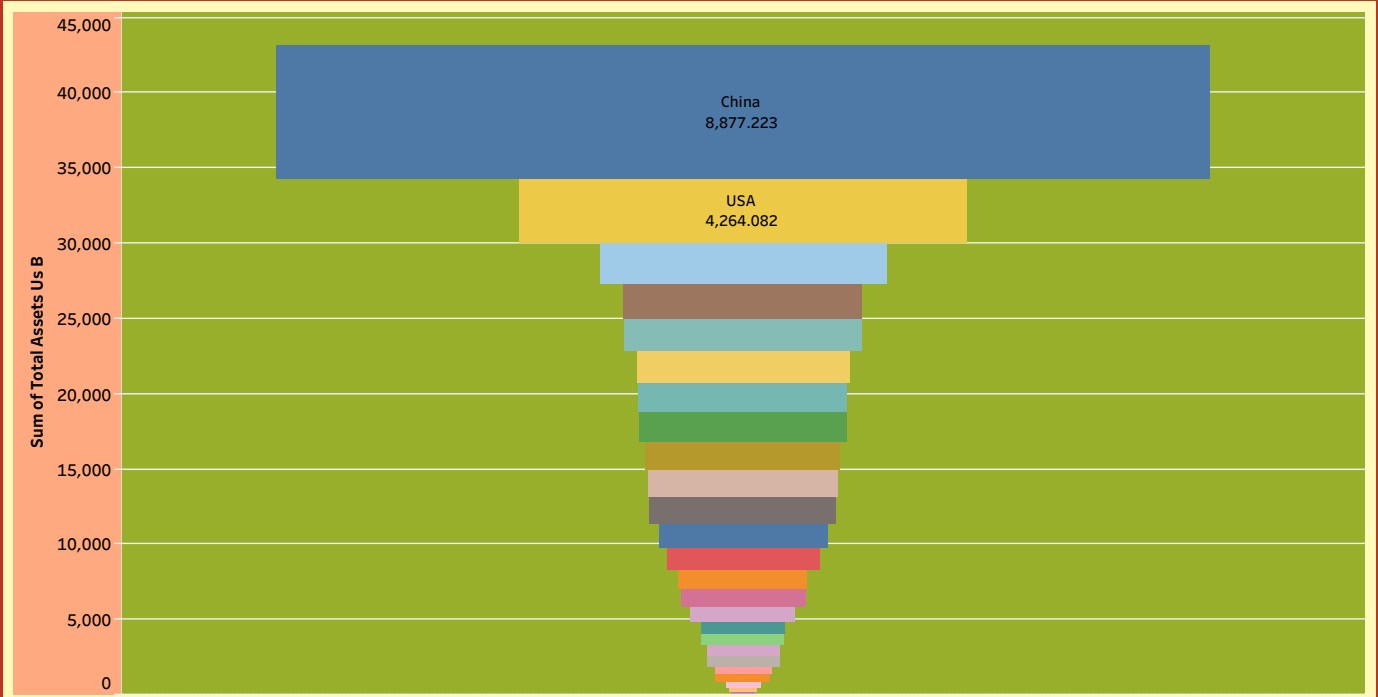
This graph explain
about the total asset..

This graph explain
about the total asset..



Story board

- This graph explain about the top 10 bank..
- This graph explain about the top 25 bank..
- This graph explain about the top banks a..
- This graph explain about the top10 coun..
- This graph explain about the total asset..
- This graph explain about the total asset..



Story board

This graph explain about the top 10 bank..

This graph explain about the top 25 bank..

This graph explain about the top banks a..

This graph explain about the top10 coun..

This graph explain about the total asset..

This graph explain about the total asset..

