











**FILTER**

region All  
division All  
customer All

**Top 10 Product**

All values in USD

Customers	2020	2021	21 vs 20
AQ Electron 4 360	3.0 M	19.4 M	 641.3%
AQ GT 21	0.8 M	4.4 M	 561.1%
AQ Home Allin1	0.7 M	5.2 M	 769.0%
AQ LION x1	0.0 M	0.8 M	 1719.5%
AQ LION x2	0.1 M	0.9 M	 1768.9%
AQ LION x3	0.1 M	1.2 M	 1792.3%
AQ Mx NB	0.0 M	1.4 M	 5723.5%
AQ Pen Drive DR	0.6 M	3.8 M	 587.7%
AQ Smash 2	0.4 M	11.2 M	 2589.5%
AQ Zion Saga	0.7 M	3.6 M	 528.5%
<b>Grand Total</b>	<b>6.4 M</b>	<b>52.0 M</b>	<b>808.0%</b>