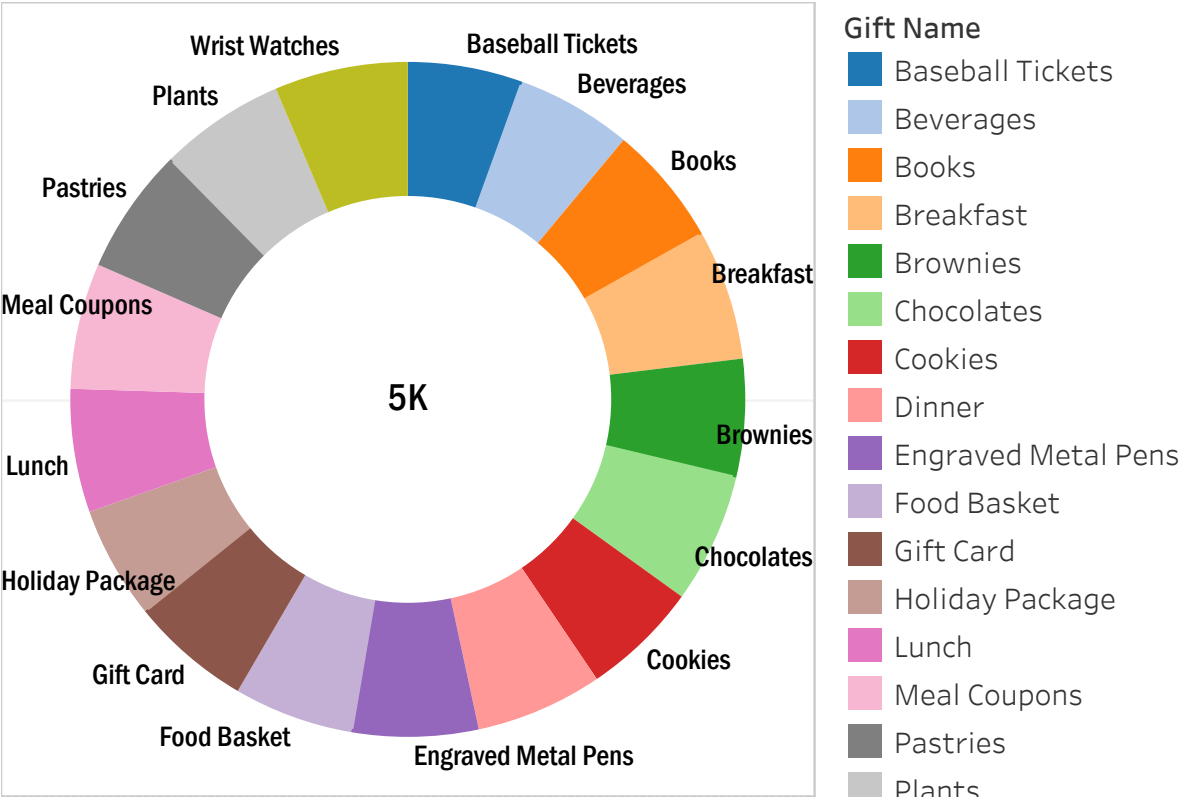
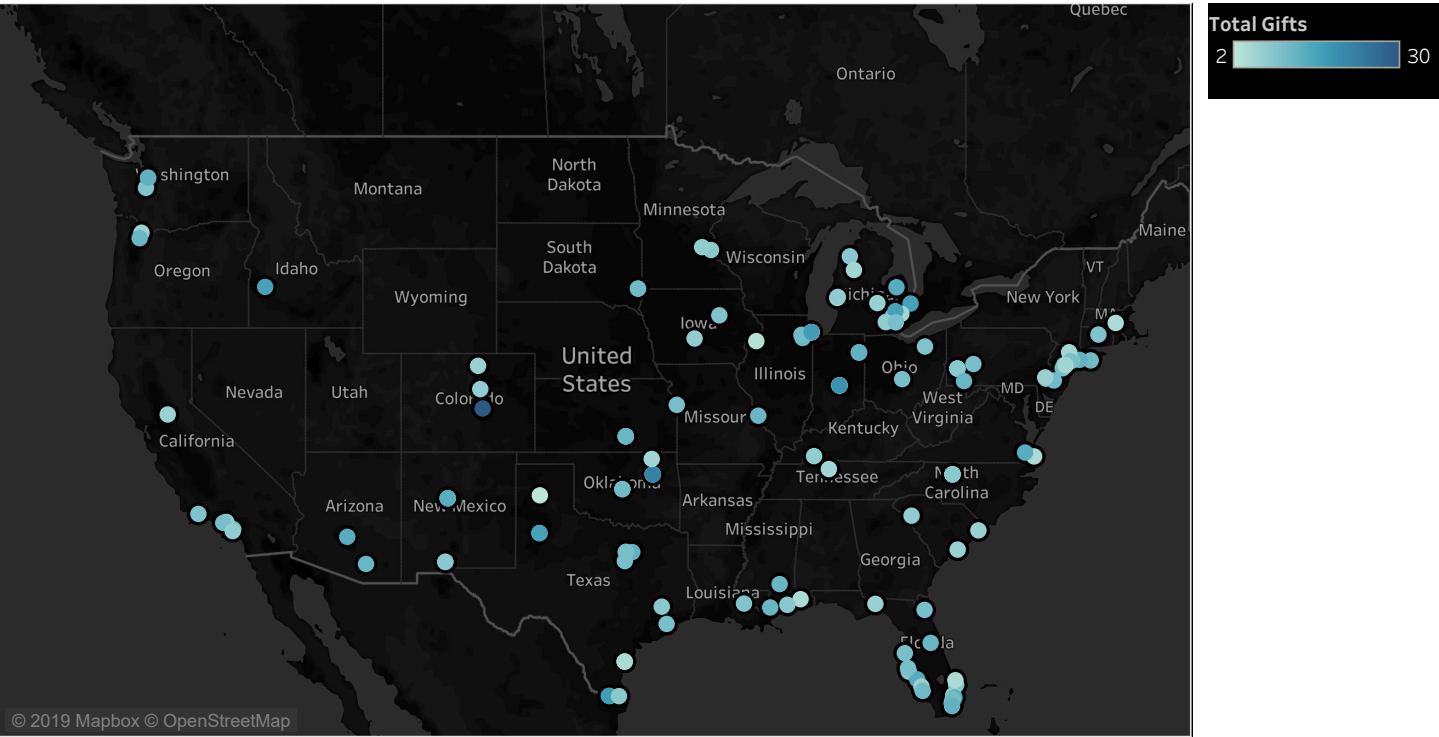


Gift Types



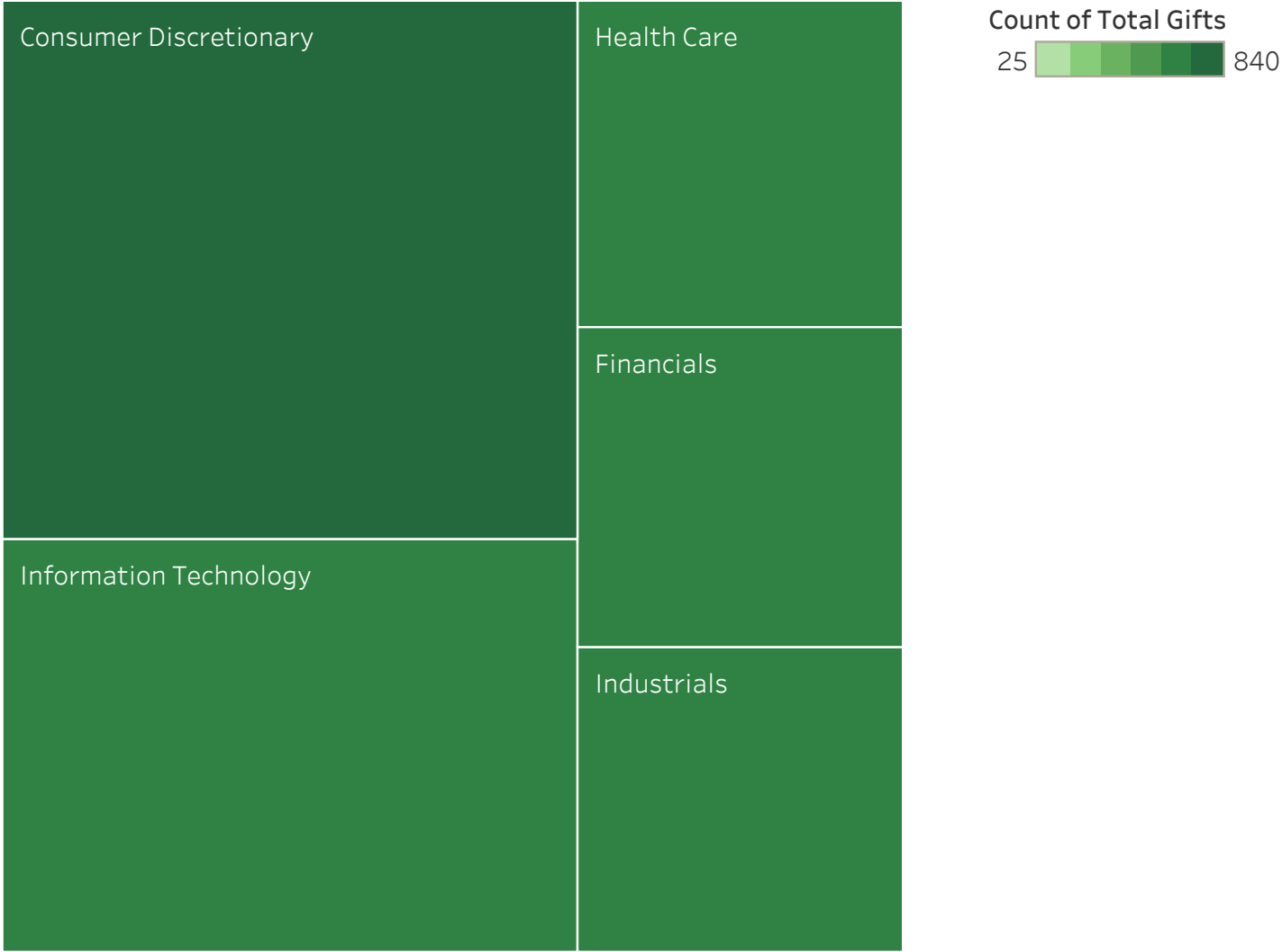
Minimum of Number of Records and minimum of Number of Records. For pane Minimum of Number of Records: Color shows details about Gift Name. The marks are labeled by Gift Name. For pane Minimum of Number of Records (2): The marks are labeled by sum of Number of Records.

Client Geographical Location



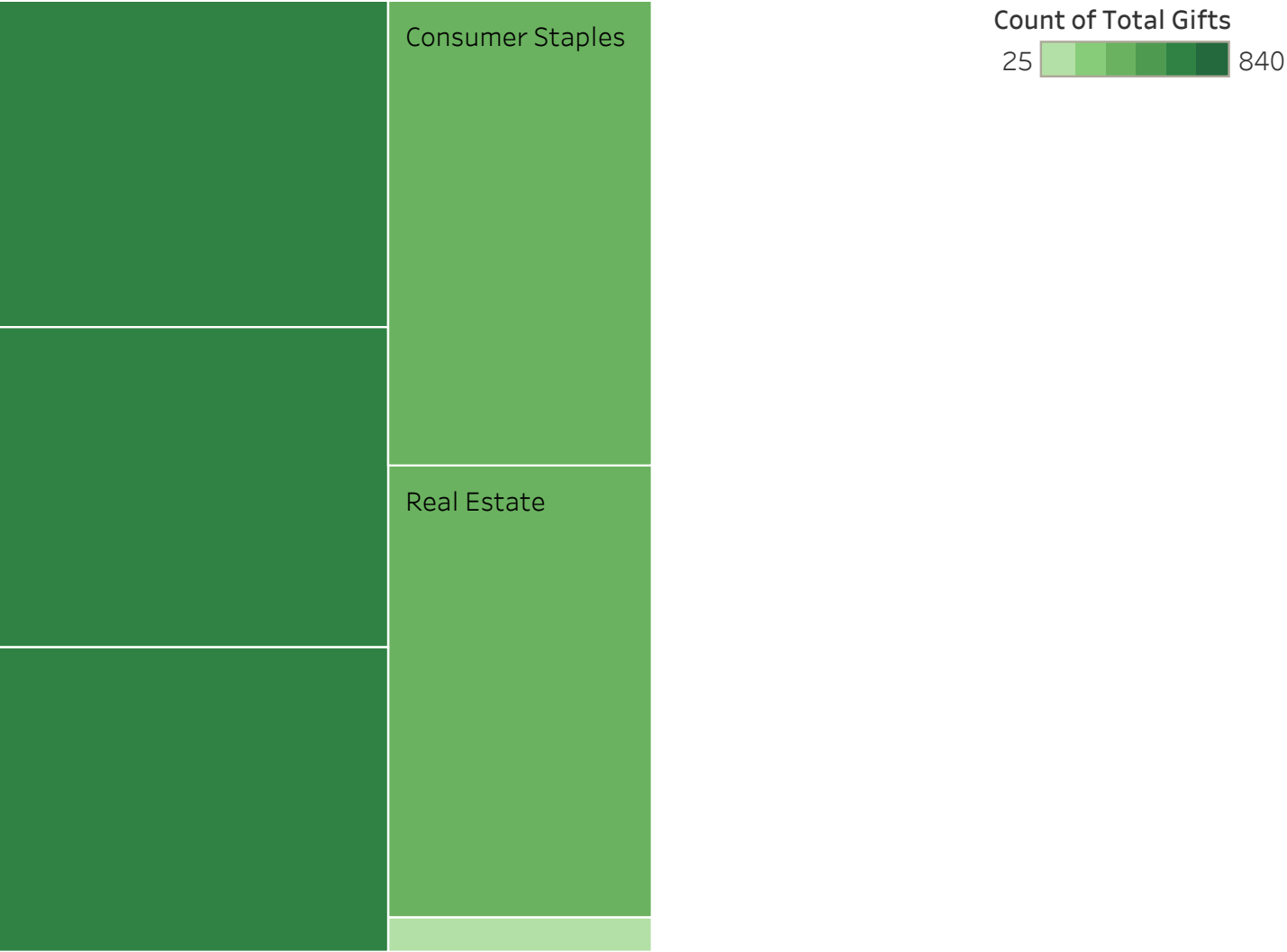
Map based on Longitude (generated) and Latitude (generated). Color shows count of Total Gifts. Details are shown for Client City and Client Sector. The view is filtered on Latitude (generated) and Longitude (generated). The Latitude (generated) filter keeps non-Null values only. The Longitude (generated) filter keeps non-Null values only.

Client Sector



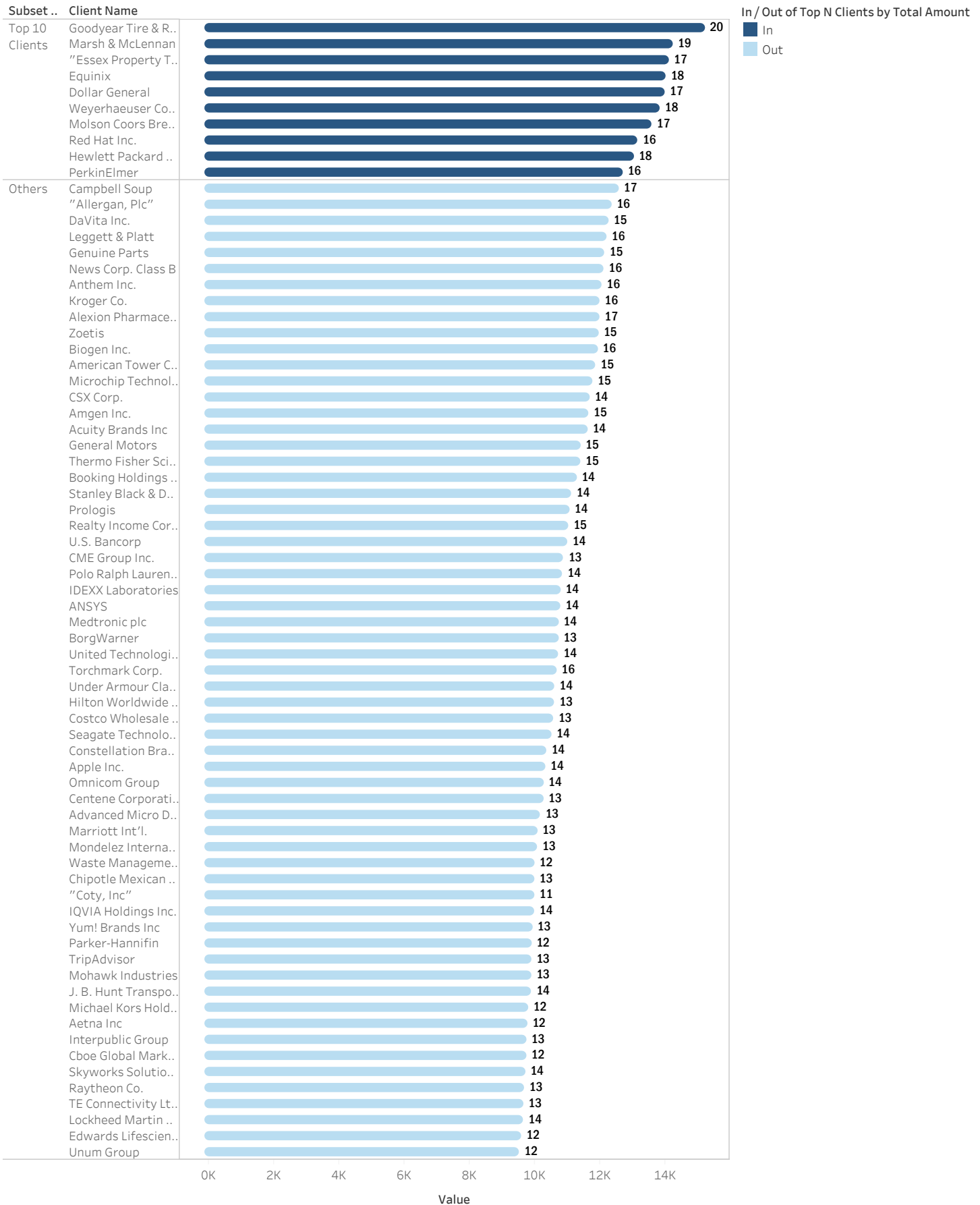
Client Sector. Color shows count of Total Gifts. Size shows count of Total Gifts. The marks are labeled by Client Sector.

Client Sector



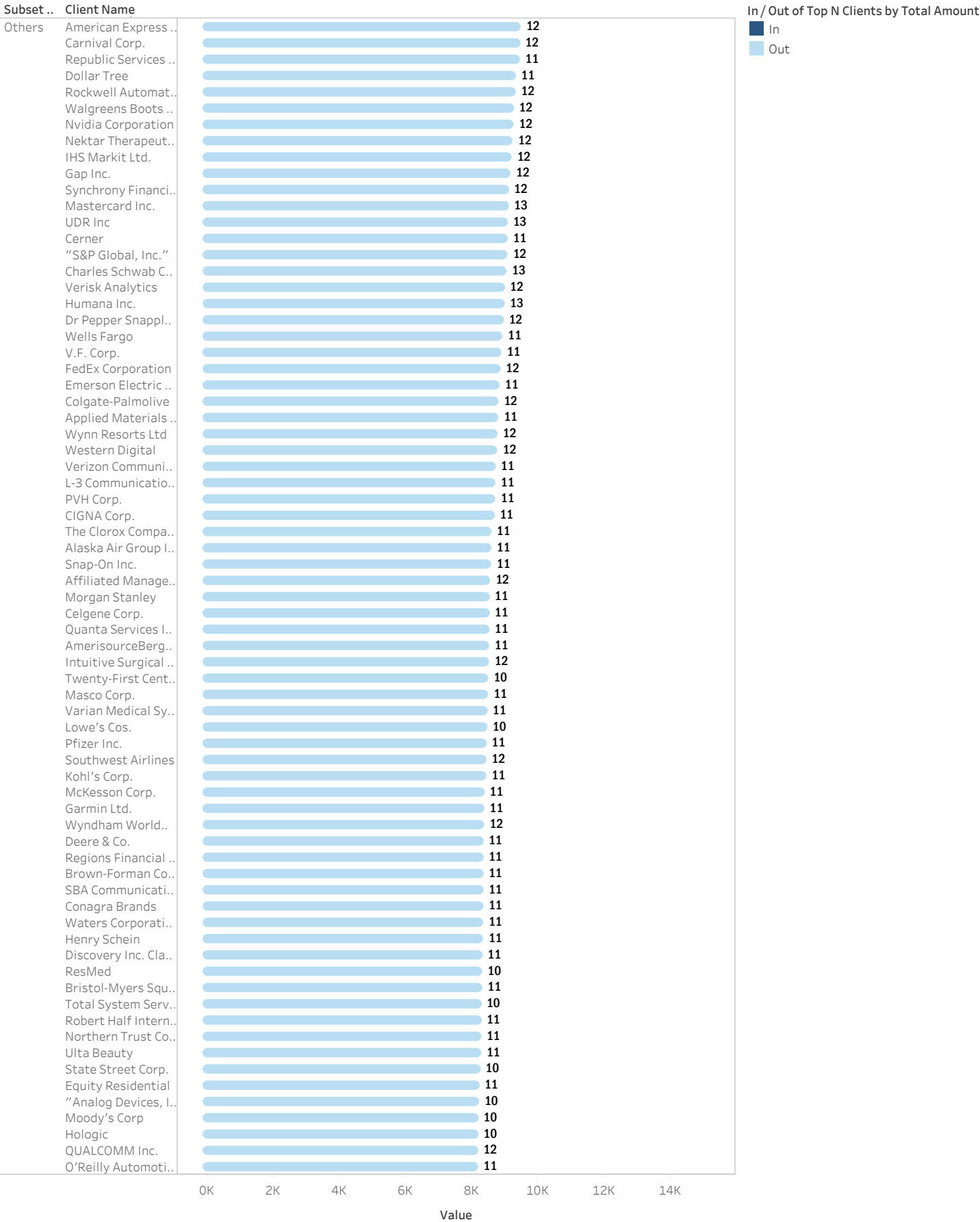
Client Sector. Color shows count of Total Gifts. Size shows count of Total Gifts.
The marks are labeled by Client Sector.

Top N Clients by Total Amount



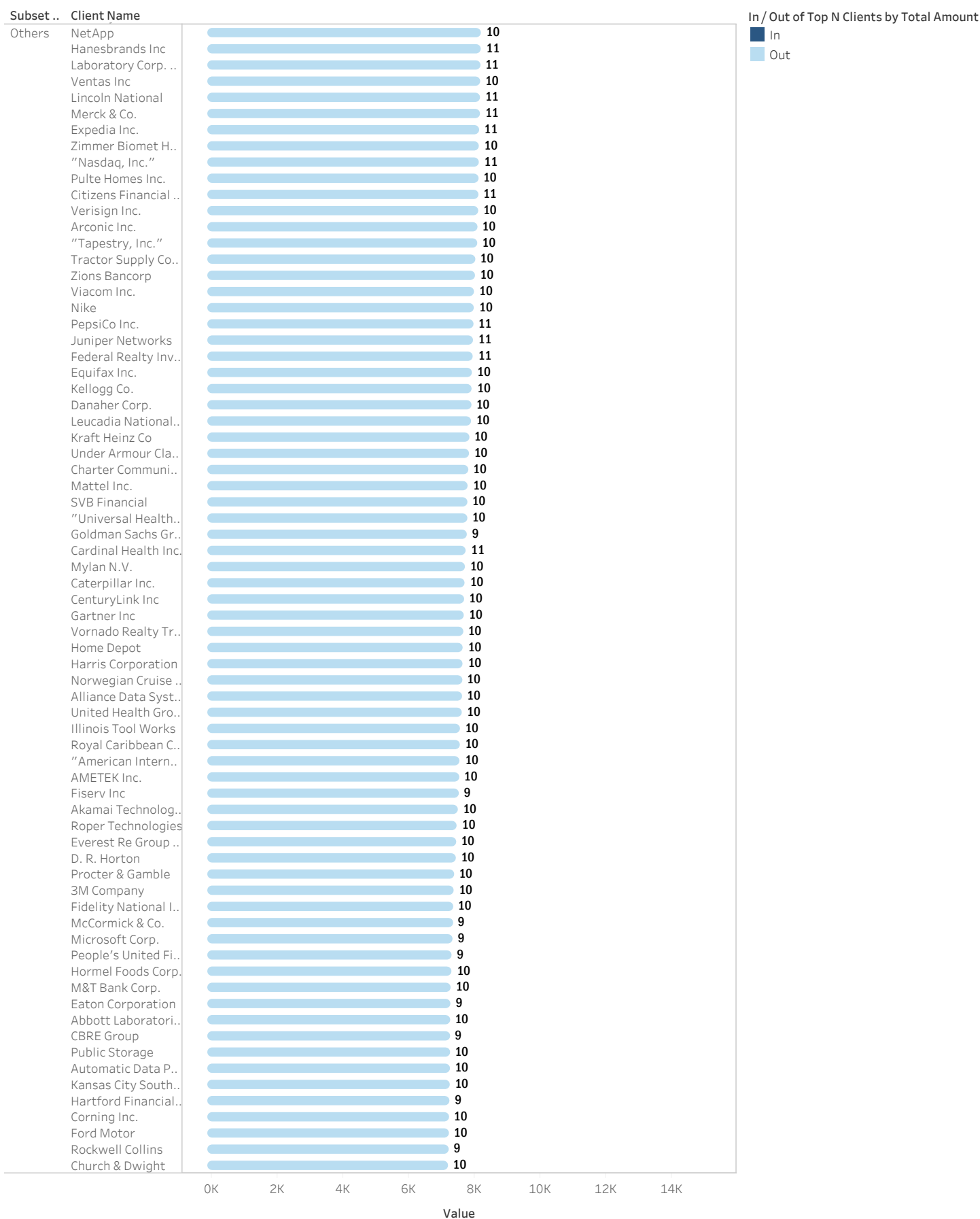
The trends of Total Amount and Zero for Client Name broken down by In / Out of Top N Clients by Total Amount and Subset Labels. Color shows details about In / Out of Top N Clients by Total Amount. The marks are labeled by count of Total Gifts.

Top N Clients by Total Amount




The trends of Total Amount and Zero for Client Name broken down by In / Out of Top N Clients by Total Amount and Subset Labels. Color shows details about In / Out of Top N Clients by Total Amount. The marks are labeled by count of Total Gifts.

Top N Clients by Total Amount



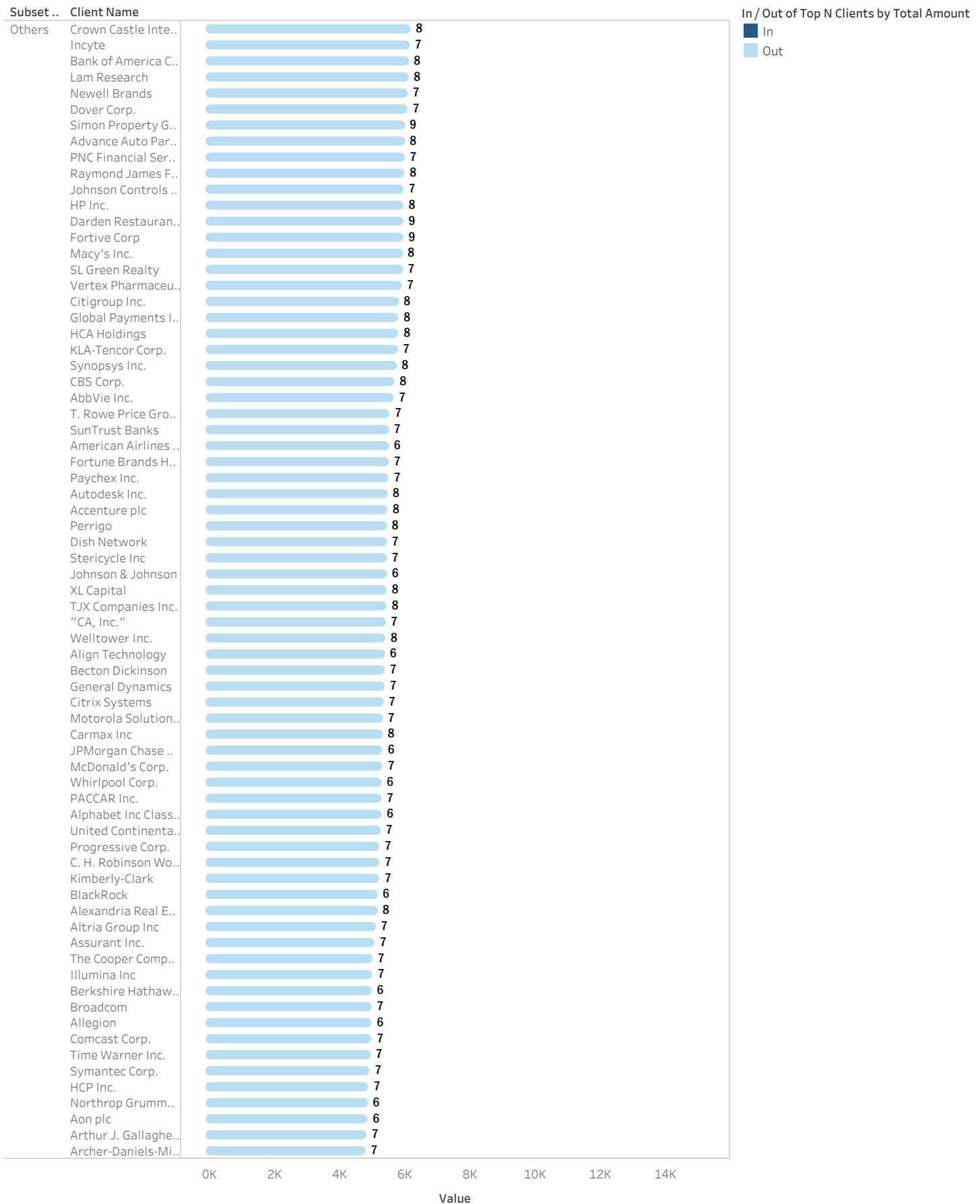
The trends of Total Amount and Zero for Client Name broken down by In / Out of Top N Clients by Total Amount and Subset Labels. Color shows details about In / Out of Top N Clients by Total Amount. The marks are labeled by count of Total Gifts.

Top N Clients by Total Amount



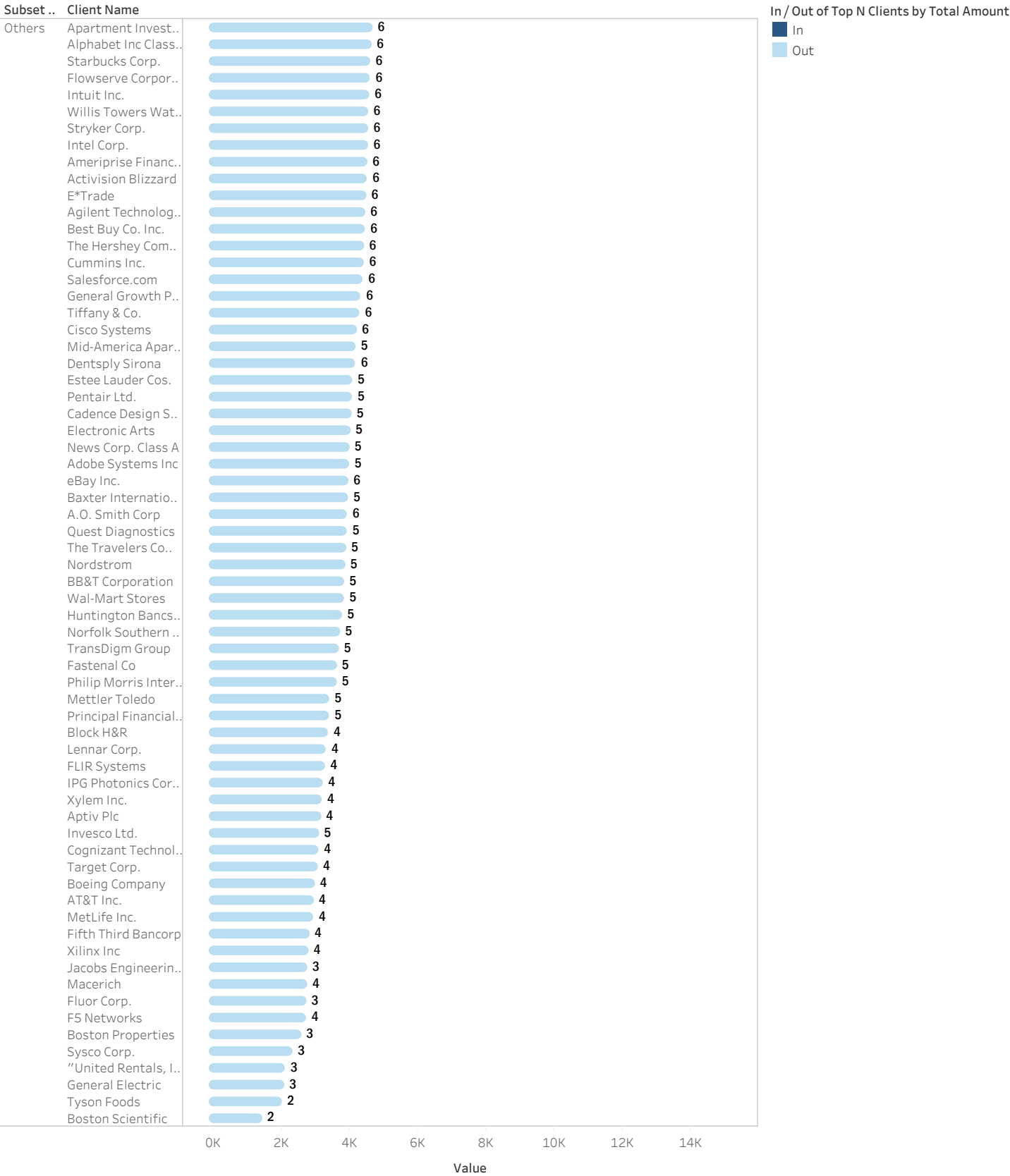
The trends of Total Amount and Zero for Client Name broken down by In / Out of Top N Clients by Total Amount and Subset Labels. Color shows details about In / Out of Top N Clients by Total Amount. The marks are labeled by count of Total Gifts.

Top N Clients by Total Amount



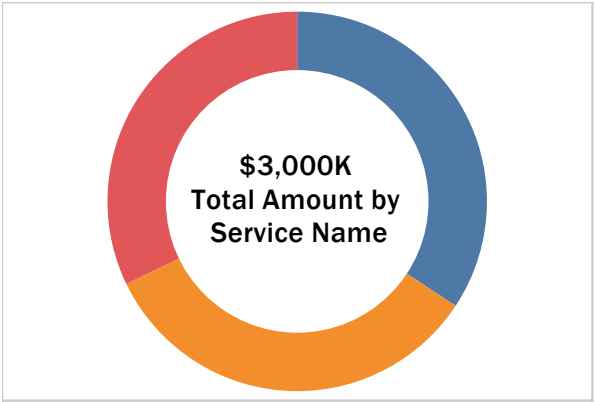
The trends of Total Amount and Zero for Client Name broken down by In / Out of Top N Clients by Total Amount and Subset Labels. Color shows details about In / Out of Top N Clients by Total Amount. The marks are labeled by count of Total Gifts.

Top N Clients by Total Amount



The trends of Total Amount and Zero for Client Name broken down by In / Out of Top N Clients by Total Amount and Subset Labels. Color shows details about In / Out of Top N Clients by Total Amount. The marks are labeled by count of Total Gifts.

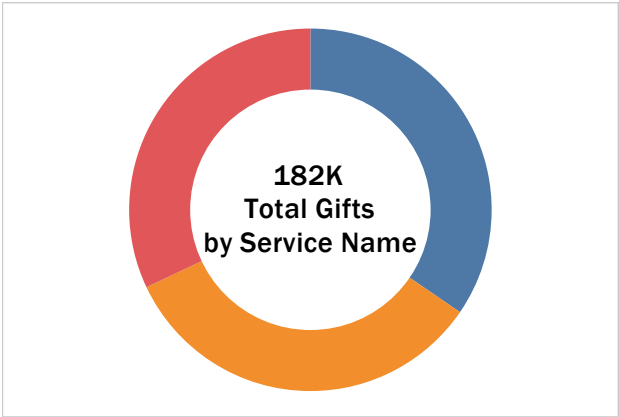
Total Amount by Service Name



- Service Name
- Measurement and Tracking
 - One to One Gifting
 - Swag Select

Minimum of 1 and minimum of 1. For pane
Minimum of 1: Color shows details about
Service Name. For pane Minimum of 1 (2):
The marks are labeled by sum of Total
Amount.

Total Gifts by Service Name



- Service Name
- Measurement and Tracking
 - One to One Gifting
 - Swag Select

Minimum of 1 and minimum of 1. For pane
Minimum of 1: Color shows details about
Service Name. For pane Minimum of 1 (2):
The marks are labeled by sum of Total Gifts.

Gifts Purchased by Clients

Recipient Name	Gift Name	Number of Records	Price	Quantity	Count of Quantity
3M Company	Meal Coupons	2.0	126.0	10.0	1  40
	Books	2.0	129.0	9.0	
	Cookies	1.0	65.0	7.0	
	Beverages	1.0	71.0	4.0	
	Wrist Watches	1.0	66.0	3.0	
	Breakfast	1.0	85.0	2.0	
	Holiday Package	1.0	91.0	1.0	
"Allergan, Plc"	Dinner	3.0	171.0	27.0	
	Chocolates	3.0	206.0	22.0	
	Holiday Package	2.0	170.0	11.0	
	Lunch	1.0	76.0	8.0	
	Pastries	1.0	69.0	6.0	
	Books	1.0	77.0	6.0	
	Plants	1.0	77.0	5.0	
	Meal Coupons	1.0	64.0	5.0	
	Wrist Watches	1.0	95.0	4.0	
	Cookies	1.0	58.0	1.0	
"American International Group, Inc."	Chocolates	3.0	218.0	16.0	
	Cookies	1.0	79.0	8.0	
	Holiday Package	2.0	166.0	7.0	
	Gift Card	1.0	92.0	6.0	
	Breakfast	1.0	82.0	4.0	
	Beverages	1.0	70.0	4.0	
	Lunch	1.0	93.0	3.0	
	Engraved Metal Pens	1.0	63.0	3.0	
"Analog Devices, Inc."	Meal Coupons	2.0	159.0	13.0	
	Engraved Metal Pens	2.0	152.0	13.0	
	Dinner	1.0	85.0	9.0	
	Beverages	1.0	49.0	9.0	
	Lunch	1.0	63.0	8.0	
	Books	1.0	85.0	8.0	
"AvalonBay Communities, Inc."	Baseball Tickets	2.0	151.0	14.0	
	Brownies	2.0	104.0	11.0	
	Books	2.0	100.0	10.0	
	Pastries	2.0	163.0	9.0	
	Wrist Watches	1.0	47.0	6.0	
	Plants	1.0	76.0	6.0	
	Chocolates	1.0	99.0	4.0	
	Holiday Package	1.0	54.0	2.0	
	Engraved Metal Pens	1.0	69.0	1.0	
"Baker Hughes, a	Plants	2.0	152.0	17.0	

Number of Records, Price and Quantity broken down by Recipient Name and Gift Name. Color shows count of Quantity.

Gifts Purchased by Clients

Recipient Name	Gift Name	Number of Records	Price	Quantity	Count of Quantity
"Baker Hughes, a GE Company"	Wrist Watches	1.0	78.0	9.0	<div><div></div><div>1</div><div>40</div></div>
	Holiday Package	2.0	135.0	7.0	
	Gift Card	1.0	77.0	7.0	
	Breakfast	1.0	77.0	7.0	
	Lunch	1.0	87.0	6.0	
	Beverages	1.0	93.0	2.0	
"CA, Inc."	Chocolates	5.0	362.0	33.0	
	Brownies	3.0	172.0	11.0	
	Baseball Tickets	2.0	114.0	9.0	
	Pastries	1.0	46.0	6.0	
	Breakfast	1.0	99.0	6.0	
	Wrist Watches	1.0	57.0	5.0	
	Gift Card	1.0	67.0	5.0	
	Beverages	1.0	94.0	4.0	
"Coty, Inc"	Books	3.0	206.0	19.0	
	Gift Card	2.0	133.0	14.0	
	Engraved Metal Pens	2.0	114.0	11.0	
	Meal Coupons	2.0	131.0	8.0	
	Chocolates	1.0	73.0	8.0	
	Lunch	1.0	75.0	7.0	
	Plants	1.0	57.0	5.0	
	Cookies	1.0	55.0	4.0	
	Baseball Tickets	1.0	67.0	4.0	
	Brownies	1.0	98.0	3.0	
	Wrist Watches	1.0	79.0	1.0	
"Essex Property Trust, Inc."	Meal Coupons	4.0	316.0	19.0	
	Wrist Watches	3.0	203.0	10.0	
	Dinner	2.0	135.0	10.0	
	Pastries	2.0	176.0	6.0	
	Beverages	1.0	72.0	5.0	
	Lunch	1.0	46.0	3.0	
"Facebook, Inc."	Engraved Metal Pens	2.0	117.0	11.0	
	Food Basket	1.0	55.0	9.0	
	Chocolates	1.0	83.0	9.0	
	Cookies	1.0	79.0	7.0	
	Books	1.0	97.0	7.0	
	Meal Coupons	1.0	71.0	6.0	
	Gift Card	1.0	71.0	6.0	
	Holiday Package	1.0	82.0	2.0	
	Dinner	1.0	66.0	2.0	
"Nasdaq, Inc."	Pastries	2.0	158.0	17.0	

Number of Records, Price and Quantity broken down by Recipient Name and Gift Name. Color shows count of Quantity.

Gifts Purchased by Clients

Recipient Name	Gift Name	Number of Records	Price	Quantity	Count of Quantity
"Nasdaq, Inc."	Cookies	2.0	126.0	12.0	<div><div></div><div>1</div><div>40</div></div>
	Meal Coupons	2.0	166.0	10.0	
	Engraved Metal Pens	1.0	67.0	6.0	
	Dinner	1.0	72.0	4.0	
	Beverages	1.0	46.0	4.0	
	Wrist Watches	1.0	75.0	3.0	
	Lunch	1.0	44.0	2.0	
	Breakfast	1.0	93.0	1.0	
"Tapestry, Inc."	Chocolates	5.0	319.0	38.0	
	Holiday Package	2.0	149.0	19.0	
	Dinner	2.0	178.0	9.0	
	Beverages	1.0	57.0	7.0	
	Engraved Metal Pens	1.0	66.0	5.0	
	Plants	1.0	65.0	4.0	
	Wrist Watches	1.0	93.0	2.0	
"United Rentals, Inc."	Chocolates	2.0	119.0	15.0	
	Books	2.0	101.0	12.0	
	Beverages	2.0	160.0	11.0	
	Holiday Package	1.0	54.0	10.0	
	Gift Card	2.0	149.0	10.0	
	Breakfast	2.0	135.0	10.0	
	Engraved Metal Pens	1.0	59.0	5.0	
	Food Basket	1.0	98.0	4.0	
"Universal Health Services, Inc."	Holiday Package	2.0	148.0	13.0	
	Food Basket	2.0	140.0	11.0	
	Gift Card	2.0	108.0	9.0	
	Chocolates	1.0	64.0	3.0	
A.O. Smith Corp	Food Basket	2.0	173.0	18.0	
	Pastries	1.0	64.0	10.0	
	Holiday Package	1.0	90.0	10.0	
	Brownies	1.0	75.0	10.0	
	Chocolates	1.0	48.0	9.0	
	Baseball Tickets	2.0	105.0	9.0	
	Beverages	1.0	48.0	8.0	
	Gift Card	1.0	46.0	3.0	
	Breakfast	1.0	90.0	1.0	
Abbott Laboratories	Wrist Watches	2.0	131.0	15.0	
	Lunch	1.0	48.0	9.0	
	Beverages	1.0	76.0	9.0	
	Baseball Tickets	1.0	83.0	9.0	
	Engraved Metal Pens	2.0	157.0	7.0	

Number of Records, Price and Quantity broken down by Recipient Name and Gift Name. Color shows count of Quantity.

Gifts Purchased by Clients

Recipient Name	Gift Name	Number of Records	Price	Quantity	Count of Quantity
Abbott Laboratories	Breakfast	1.0	92.0	7.0	<div><div></div><div>140</div></div>
	Plants	1.0	96.0	6.0	
	Books	2.0	124.0	5.0	
	Cookies	1.0	64.0	4.0	
AbbVie Inc.	Wrist Watches	3.0	241.0	11.0	
	Pastries	1.0	49.0	10.0	
	Books	1.0	85.0	10.0	
	Beverages	1.0	71.0	10.0	
	Engraved Metal Pens	1.0	74.0	9.0	
	Brownies	2.0	151.0	9.0	
	Gift Card	2.0	139.0	5.0	
	Meal Coupons	1.0	86.0	2.0	
Accenture plc	Engraved Metal Pens	3.0	195.0	21.0	
	Dinner	4.0	313.0	21.0	
	Wrist Watches	2.0	152.0	13.0	
	Chocolates	1.0	45.0	10.0	
	Beverages	2.0	179.0	10.0	
	Food Basket	1.0	48.0	8.0	
	Holiday Package	1.0	47.0	3.0	
Activision Blizzard	Lunch	1.0	80.0	9.0	
	Gift Card	1.0	90.0	9.0	
	Cookies	1.0	91.0	7.0	
	Breakfast	2.0	132.0	7.0	
	Books	1.0	68.0	7.0	
	Dinner	1.0	47.0	4.0	
	Wrist Watches	1.0	64.0	1.0	
Acuity Brands Inc	Dinner	2.0	184.0	15.0	
	Beverages	1.0	65.0	10.0	
	Chocolates	1.0	61.0	9.0	
	Gift Card	1.0	49.0	8.0	
	Baseball Tickets	1.0	76.0	5.0	
	Pastries	1.0	53.0	3.0	
	Cookies	1.0	71.0	3.0	
Adobe Systems Inc	Gift Card	3.0	190.0	14.0	
	Food Basket	2.0	136.0	14.0	
	Books	2.0	147.0	14.0	
	Wrist Watches	1.0	61.0	9.0	
	Dinner	1.0	96.0	6.0	
	Chocolates	1.0	48.0	3.0	
Advance Auto Parts	Wrist Watches	3.0	196.0	22.0	
	Breakfast	2.0	109.0	13.0	

Number of Records, Price and Quantity broken down by Recipient Name and Gift Name. Color shows count of Quantity.

Gifts Purchased by Clients

Recipient Name	Gift Name	Number of Records	Price	Quantity	Count of Quantity
Advance Auto Parts	Chocolates	1.0	93.0	9.0	1  40
	Engraved Metal Pens	2.0	106.0	4.0	
	Meal Coupons	1.0	45.0	3.0	
	Books	1.0	44.0	2.0	
	Food Basket	1.0	69.0	1.0	
Advanced Micro Devices Inc	Breakfast	3.0	182.0	13.0	
	Holiday Package	2.0	129.0	11.0	
	Wrist Watches	1.0	87.0	10.0	
	Engraved Metal Pens	1.0	66.0	9.0	
	Books	1.0	63.0	6.0	
	Brownies	1.0	49.0	5.0	
	Lunch	1.0	60.0	3.0	
AES Corp	Dinner	2.0	123.0	10.0	
	Chocolates	1.0	83.0	10.0	
	Cookies	2.0	128.0	8.0	
	Pastries	2.0	131.0	7.0	
	Books	1.0	75.0	7.0	
	Food Basket	1.0	71.0	6.0	
	Lunch	1.0	85.0	5.0	
	Wrist Watches	1.0	52.0	4.0	
	Meal Coupons	1.0	48.0	4.0	
	Beverages	1.0	94.0	4.0	
	Breakfast	1.0	70.0	3.0	
Aetna Inc	Chocolates	1.0	92.0	10.0	
	Pastries	1.0	73.0	9.0	
	Food Basket	1.0	53.0	8.0	
	Cookies	1.0	53.0	8.0	
	Gift Card	1.0	98.0	7.0	
	Wrist Watches	1.0	51.0	6.0	
	Breakfast	1.0	77.0	5.0	
	Plants	1.0	77.0	4.0	
	Engraved Metal Pens	1.0	91.0	4.0	
Affiliated Managers Group Inc	Meal Coupons	2.0	137.0	15.0	
	Beverages	2.0	171.0	11.0	
	Books	1.0	80.0	10.0	
	Chocolates	1.0	73.0	9.0	
	Wrist Watches	2.0	156.0	8.0	
	Breakfast	1.0	71.0	8.0	
	Pastries	1.0	93.0	6.0	
	Engraved Metal Pens	1.0	71.0	5.0	
	Lunch	1.0	87.0	4.0	

Number of Records, Price and Quantity broken down by Recipient Name and Gift Name. Color shows count of Quantity.

Gifts Purchased by Clients

Recipient Name	Gift Name	Number of Records	Price	Quantity	Count of Quantity
Affiliated Managers Group Inc	Brownies	1.0	58.0	4.0	<div><div></div><div>1</div><div>40</div></div>
	Baseball Tickets	1.0	77.0	4.0	
	Food Basket	1.0	80.0	2.0	
	Holiday Package	1.0	69.0	1.0	
AFLAC Inc	Food Basket	1.0	89.0	10.0	
	Plants	1.0	85.0	7.0	
	Brownies	1.0	65.0	6.0	
	Breakfast	1.0	88.0	5.0	
	Beverages	1.0	61.0	5.0	
	Meal Coupons	1.0	87.0	3.0	
	Cookies	2.0	102.0	3.0	
	Dinner	1.0	61.0	2.0	
	Engraved Metal Pens	1.0	44.0	1.0	
	Chocolates	1.0	93.0	1.0	
Agilent Technologies Inc	Engraved Metal Pens	3.0	213.0	22.0	
	Plants	2.0	165.0	11.0	
	Holiday Package	1.0	84.0	10.0	
	Food Basket	1.0	88.0	9.0	
	Chocolates	1.0	82.0	8.0	
	Beverages	1.0	69.0	8.0	
	Pastries	1.0	75.0	7.0	
	Breakfast	2.0	171.0	7.0	
	Baseball Tickets	1.0	97.0	5.0	
	Brownies	1.0	70.0	2.0	
	Books	1.0	58.0	1.0	
Air Products & Chemicals Inc	Plants	3.0	176.0	16.0	
	Chocolates	2.0	166.0	12.0	
	Gift Card	1.0	99.0	9.0	
	Holiday Package	1.0	80.0	8.0	
	Pastries	2.0	154.0	7.0	
	Lunch	2.0	140.0	7.0	
	Engraved Metal Pens	1.0	85.0	7.0	
	Food Basket	1.0	63.0	2.0	
Akamai Technologies Inc	Pastries	1.0	69.0	10.0	
	Wrist Watches	1.0	58.0	9.0	
	Engraved Metal Pens	1.0	97.0	9.0	
	Brownies	1.0	73.0	9.0	
	Gift Card	2.0	156.0	7.0	
	Breakfast	1.0	50.0	5.0	
	Chocolates	1.0	78.0	2.0	
Alaska Air Group Inc	Pastries	2.0	166.0	17.0	

Number of Records, Price and Quantity broken down by Recipient Name and Gift Name. Color shows count of Quantity.

Gifts Purchased by Clients

Recipient Name	Gift Name	Number of Records	Price	Quantity	Count of Quantity
Alaska Air Group Inc	Brownies	2.0	159.0	13.0	<div><div></div><div>1</div><div>40</div></div>
	Gift Card	1.0	92.0	10.0	
	Breakfast	1.0	67.0	10.0	
	Chocolates	1.0	68.0	8.0	
	Beverages	1.0	97.0	7.0	
	Food Basket	2.0	151.0	6.0	
	Books	1.0	90.0	6.0	
	Meal Coupons	1.0	48.0	5.0	
	Plants	1.0	57.0	2.0	
	Baseball Tickets	1.0	90.0	1.0	
Albemarle Corp	Food Basket	2.0	170.0	19.0	
	Baseball Tickets	1.0	84.0	10.0	
	Lunch	1.0	94.0	7.0	
	Gift Card	1.0	44.0	7.0	
	Dinner	1.0	93.0	7.0	
	Plants	1.0	66.0	5.0	
	Meal Coupons	2.0	134.0	4.0	
	Breakfast	1.0	80.0	4.0	
	Beverages	1.0	68.0	4.0	
	Chocolates	1.0	89.0	3.0	
Alexandria Real Estate Equities Inc	Gift Card	1.0	74.0	10.0	
	Dinner	2.0	141.0	9.0	
	Brownies	1.0	59.0	7.0	
	Baseball Tickets	1.0	57.0	5.0	
	Holiday Package	1.0	66.0	1.0	
Alexion Pharmaceuticals	Books	3.0	187.0	15.0	
	Dinner	1.0	96.0	10.0	
	Brownies	1.0	72.0	9.0	
	Chocolates	1.0	93.0	8.0	
	Pastries	2.0	171.0	5.0	
	Holiday Package	1.0	70.0	4.0	
	Gift Card	1.0	96.0	3.0	
	Cookies	1.0	72.0	2.0	
	Breakfast	1.0	67.0	2.0	
	Food Basket	1.0	76.0	1.0	
Align Technology	Chocolates	5.0	355.0	26.0	
	Food Basket	2.0	128.0	18.0	
	Lunch	2.0	151.0	15.0	
	Breakfast	2.0	143.0	12.0	
	Dinner	3.0	252.0	10.0	
	Wrist Watches	2.0	181.0	8.0	


Number of Records, Price and Quantity broken down by Recipient Name and Gift Name. Color shows count of Quantity.

Gifts Purchased by Clients

Recipient Name	Gift Name	Number of Records	Price	Quantity	Count of Quantity
Align Technology	Baseball Tickets	1.0	49.0	8.0	1  40
	Pastries	1.0	44.0	2.0	
	Cookies	1.0	63.0	1.0	
Allegion	Beverages	2.0	134.0	18.0	
	Lunch	3.0	197.0	11.0	
	Dinner	2.0	143.0	9.0	
	Wrist Watches	1.0	71.0	5.0	
	Engraved Metal Pens	1.0	86.0	3.0	
	Cookies	1.0	59.0	2.0	
	Breakfast	1.0	91.0	2.0	
	Books	1.0	88.0	1.0	
Alliance Data Systems	Breakfast	3.0	211.0	14.0	
	Engraved Metal Pens	3.0	254.0	13.0	
	Food Basket	1.0	45.0	10.0	
	Chocolates	1.0	66.0	6.0	
	Beverages	1.0	90.0	6.0	
	Meal Coupons	1.0	66.0	5.0	
	Brownies	1.0	98.0	5.0	
	Plants	1.0	59.0	3.0	
	Holiday Package	1.0	78.0	3.0	
Alliant Energy Corp	Engraved Metal Pens	2.0	157.0	19.0	
	Wrist Watches	2.0	95.0	10.0	
	Beverages	1.0	85.0	10.0	
	Holiday Package	1.0	60.0	8.0	
	Gift Card	2.0	135.0	7.0	
	Lunch	1.0	57.0	5.0	
	Food Basket	1.0	94.0	5.0	
	Dinner	1.0	78.0	4.0	
	Chocolates	1.0	72.0	2.0	
	Baseball Tickets	1.0	53.0	1.0	
Allstate Corp	Plants	1.0	50.0	10.0	
	Lunch	1.0	84.0	9.0	
	Chocolates	1.0	57.0	9.0	
	Food Basket	1.0	45.0	4.0	
	Wrist Watches	1.0	81.0	3.0	
	Dinner	1.0	48.0	2.0	
	Gift Card	1.0	51.0	1.0	
Alphabet Inc Class A	Meal Coupons	3.0	219.0	20.0	
	Wrist Watches	2.0	150.0	10.0	
	Engraved Metal Pens	1.0	88.0	10.0	
	Chocolates	1.0	80.0	7.0	

Number of Records, Price and Quantity broken down by Recipient Name and Gift Name. Color shows count of Quantity.

Gifts Purchased by Clients

Recipient Name	Gift Name	Number of Records	Price	Quantity	Count of Quantity
Alphabet Inc Class A	Breakfast	1.0	46.0	3.0	1  40
	Food Basket	1.0	83.0	1.0	
Alphabet Inc Class C	Food Basket	4.0	315.0	20.0	
	Baseball Tickets	2.0	191.0	17.0	
	Lunch	2.0	153.0	8.0	
	Chocolates	1.0	45.0	7.0	
	Pastries	1.0	74.0	6.0	
	Gift Card	1.0	49.0	2.0	
	Cookies	1.0	51.0	1.0	
Altria Group Inc	Engraved Metal Pens	4.0	304.0	27.0	
	Meal Coupons	2.0	118.0	10.0	
	Gift Card	2.0	133.0	9.0	
	Dinner	1.0	48.0	8.0	
	Cookies	1.0	70.0	8.0	
	Plants	1.0	48.0	6.0	
Amazon.com Inc.	Holiday Package	1.0	62.0	4.0	
	Pastries	1.0	50.0	2.0	
	Beverages	1.0	75.0	2.0	
	Breakfast	1.0	91.0	1.0	
Ameren Corp	Lunch	2.0	144.0	16.0	
	Baseball Tickets	1.0	89.0	10.0	
	Brownies	2.0	137.0	9.0	
	Plants	1.0	89.0	7.0	
	Pastries	1.0	56.0	6.0	
	Cookies	1.0	83.0	5.0	
	Food Basket	1.0	51.0	4.0	
	Chocolates	1.0	93.0	4.0	
	Meal Coupons	1.0	55.0	3.0	
American Airlines Group	Meal Coupons	3.0	213.0	16.0	
	Pastries	3.0	239.0	14.0	
	Brownies	2.0	158.0	14.0	
	Holiday Package	3.0	256.0	12.0	
	Gift Card	2.0	145.0	11.0	
	Lunch	2.0	128.0	10.0	
	Engraved Metal Pens	1.0	76.0	8.0	
	Beverages	1.0	92.0	6.0	
	Chocolates	1.0	45.0	4.0	
	Wrist Watches	1.0	66.0	2.0	
	Food Basket	1.0	66.0	1.0	
American Electric Power	Breakfast	4.0	267.0	20.0	
	Dinner	2.0	129.0	14.0	

Number of Records, Price and Quantity broken down by Recipient Name and Gift Name. Color shows count of Quantity.

Gifts Purchased by Clients

Recipient Name	Gift Name	Number of Records	Price	Quantity	Count of Quantity
American Electric Power	Meal Coupons	2.0	197.0	9.0	1  40
	Books	1.0	54.0	9.0	
	Plants	1.0	93.0	7.0	
	Wrist Watches	1.0	70.0	5.0	
	Lunch	1.0	67.0	5.0	
	Holiday Package	1.0	75.0	4.0	
	Baseball Tickets	1.0	88.0	3.0	
	Brownies	1.0	85.0	2.0	
American Express Co	Holiday Package	2.0	122.0	17.0	
	Brownies	2.0	157.0	12.0	
	Cookies	1.0	79.0	10.0	
	Breakfast	1.0	79.0	9.0	
	Dinner	2.0	162.0	7.0	
	Beverages	1.0	62.0	5.0	
	Gift Card	1.0	97.0	1.0	
	Books	1.0	66.0	1.0	
American Tower Corp A	Baseball Tickets	3.0	210.0	14.0	
	Wrist Watches	2.0	134.0	13.0	
	Brownies	2.0	149.0	9.0	
	Beverages	1.0	98.0	9.0	
	Lunch	2.0	119.0	8.0	
	Gift Card	1.0	57.0	8.0	
	Holiday Package	2.0	129.0	6.0	
	Food Basket	1.0	96.0	6.0	
	Cookies	1.0	66.0	5.0	
	Meal Coupons	1.0	57.0	3.0	
	Chocolates	1.0	97.0	3.0	
American Water Works Company Inc	Dinner	2.0	128.0	16.0	
	Brownies	1.0	51.0	10.0	
	Baseball Tickets	1.0	45.0	10.0	
	Pastries	1.0	87.0	8.0	
	Plants	1.0	82.0	3.0	
	Meal Coupons	1.0	51.0	1.0	
Ameriprise Financial	Food Basket	2.0	178.0	18.0	
	Lunch	2.0	187.0	16.0	
	Meal Coupons	2.0	124.0	15.0	
	Chocolates	2.0	171.0	15.0	
	Plants	2.0	137.0	8.0	
	Wrist Watches	1.0	66.0	7.0	
	Cookies	1.0	89.0	5.0	
	Engraved Metal Pens	1.0	74.0	4.0	


Number of Records, Price and Quantity broken down by Recipient Name and Gift Name. Color shows count of Quantity.

Gifts Purchased by Clients

Recipient Name	Gift Name	Number of Records	Price	Quantity	Count of Quantity
Ameriprise Financial	Dinner	1.0	80.0	4.0	<div><div></div><div>140</div></div>
	Pastries	1.0	68.0	3.0	
	Gift Card	1.0	83.0	1.0	
	Breakfast	1.0	91.0	1.0	
	Baseball Tickets	1.0	82.0	1.0	
AmerisourceBergen Corp	Plants	2.0	128.0	16.0	
	Engraved Metal Pens	3.0	209.0	15.0	
	Lunch	2.0	122.0	13.0	
	Gift Card	1.0	65.0	10.0	
	Dinner	1.0	86.0	10.0	
	Baseball Tickets	1.0	60.0	9.0	
	Meal Coupons	2.0	168.0	8.0	
	Beverages	1.0	44.0	7.0	
	Books	1.0	93.0	6.0	
	Brownies	1.0	84.0	4.0	
	Cookies	1.0	87.0	1.0	
AMETEK Inc.	Brownies	3.0	211.0	23.0	
	Dinner	2.0	143.0	18.0	
	Wrist Watches	1.0	45.0	10.0	
	Beverages	1.0	89.0	10.0	
	Meal Coupons	2.0	137.0	9.0	
	Food Basket	1.0	65.0	5.0	
	Engraved Metal Pens	2.0	132.0	4.0	
	Plants	1.0	75.0	3.0	
	Pastries	1.0	53.0	3.0	
Amgen Inc.	Meal Coupons	1.0	88.0	9.0	
	Baseball Tickets	1.0	66.0	9.0	
	Wrist Watches	1.0	48.0	7.0	
	Gift Card	1.0	72.0	7.0	
	Books	1.0	49.0	7.0	
	Plants	2.0	104.0	6.0	
	Beverages	1.0	53.0	2.0	
	Dinner	1.0	93.0	1.0	
Amphenol Corp	Wrist Watches	1.0	68.0	10.0	
	Baseball Tickets	1.0	48.0	10.0	
	Plants	1.0	78.0	7.0	
	Holiday Package	1.0	44.0	6.0	
	Lunch	1.0	48.0	5.0	
	Breakfast	1.0	77.0	5.0	
	Brownies	1.0	51.0	4.0	
	Cookies	1.0	77.0	2.0	

Number of Records, Price and Quantity broken down by Recipient Name and Gift Name. Color shows count of Quantity.

Gifts Purchased by Clients

Recipient Name	Gift Name	Number of Records	Price	Quantity	Count of Quantity
Amphenol Corp	Food Basket	1.0	72.0	1.0	1  40
	Engraved Metal Pens	1.0	68.0	1.0	
	Books	1.0	98.0	1.0	
Anadarko Petroleum Corp	Engraved Metal Pens	3.0	192.0	13.0	
	Food Basket	1.0	64.0	10.0	
	Chocolates	2.0	135.0	10.0	
	Books	2.0	153.0	9.0	
	Breakfast	1.0	49.0	7.0	
	Baseball Tickets	1.0	56.0	7.0	
	Holiday Package	1.0	68.0	6.0	
	Cookies	1.0	88.0	6.0	
	Gift Card	1.0	81.0	5.0	
Andeavor	Meal Coupons	1.0	77.0	10.0	
	Gift Card	2.0	136.0	10.0	
	Engraved Metal Pens	1.0	68.0	9.0	
	Baseball Tickets	2.0	124.0	8.0	
	Breakfast	1.0	64.0	3.0	
	Holiday Package	1.0	54.0	2.0	
	Food Basket	1.0	46.0	1.0	
ANSYS	Meal Coupons	2.0	123.0	17.0	
	Pastries	2.0	124.0	10.0	
	Holiday Package	2.0	124.0	10.0	
	Plants	1.0	61.0	8.0	
	Food Basket	2.0	108.0	5.0	
	Cookies	1.0	59.0	5.0	
	Beverages	1.0	83.0	1.0	
Anthem Inc.	Wrist Watches	2.0	147.0	14.0	
	Holiday Package	1.0	48.0	9.0	
	Gift Card	2.0	130.0	9.0	
	Breakfast	1.0	88.0	7.0	
	Cookies	1.0	85.0	6.0	
	Meal Coupons	2.0	156.0	5.0	
	Plants	1.0	97.0	3.0	
	Lunch	1.0	91.0	3.0	
Aon plc	Brownies	1.0	90.0	9.0	
	Books	1.0	44.0	9.0	
	Beverages	1.0	84.0	7.0	
	Gift Card	1.0	92.0	4.0	
	Wrist Watches	1.0	69.0	3.0	
	Meal Coupons	1.0	94.0	3.0	
	Lunch	1.0	45.0	3.0	

Number of Records, Price and Quantity broken down by Recipient Name and Gift Name. Color shows count of Quantity.

Gifts Purchased by Clients

Recipient Name	Gift Name	Number of Records	Price	Quantity	Count of Quantity
Aon plc	Pastries	1.0	66.0	2.0	<div>1<div></div>40</div>
Apache Corporation	Baseball Tickets	1.0	71.0	10.0	
	Holiday Package	1.0	70.0	9.0	
	Lunch	2.0	123.0	8.0	
	Plants	1.0	90.0	7.0	
	Gift Card	1.0	73.0	6.0	
	Food Basket	1.0	80.0	6.0	
	Wrist Watches	1.0	81.0	5.0	
	Chocolates	1.0	74.0	4.0	
	Pastries	1.0	80.0	3.0	
	Brownies	1.0	64.0	3.0	
	Books	1.0	62.0	3.0	
	Beverages	1.0	74.0	3.0	
	Engraved Metal Pens	1.0	50.0	1.0	
	Breakfast	1.0	93.0	1.0	
Apartment Investment & Management	Meal Coupons	3.0	221.0	19.0	
	Food Basket	3.0	178.0	19.0	
	Gift Card	3.0	181.0	12.0	
	Dinner	2.0	121.0	11.0	
	Holiday Package	2.0	125.0	10.0	
	Beverages	1.0	79.0	10.0	
	Baseball Tickets	1.0	95.0	9.0	
	Pastries	2.0	132.0	8.0	
	Breakfast	1.0	64.0	8.0	
	Cookies	2.0	135.0	6.0	
	Chocolates	1.0	94.0	4.0	
	Lunch	1.0	84.0	2.0	
Apple Inc.	Plants	3.0	200.0	20.0	
	Baseball Tickets	1.0	62.0	10.0	
	Lunch	1.0	81.0	6.0	
	Wrist Watches	1.0	69.0	4.0	
	Breakfast	1.0	47.0	1.0	
Applied Materials Inc.	Chocolates	2.0	151.0	11.0	
	Engraved Metal Pens	1.0	66.0	10.0	
	Beverages	1.0	59.0	6.0	
	Cookies	1.0	64.0	5.0	
	Brownies	1.0	46.0	2.0	
	Wrist Watches	1.0	44.0	1.0	
	Breakfast	1.0	63.0	1.0	
Aptiv Plc	Lunch	1.0	60.0	9.0	
	Plants	1.0	77.0	8.0	

Number of Records, Price and Quantity broken down by Recipient Name and Gift Name. Color shows count of Quantity.

Gifts Purchased by Clients

Recipient Name	Gift Name	Number of Records	Price	Quantity	Count of Quantity
Aptiv Plc	Baseball Tickets	1.0	77.0	7.0	<div><div></div><div>1</div><div>40</div></div>
	Wrist Watches	2.0	134.0	6.0	
	Pastries	1.0	68.0	3.0	
Archer-Daniels-Midland Co	Meal Coupons	2.0	178.0	17.0	
	Breakfast	1.0	82.0	7.0	
	Gift Card	1.0	53.0	6.0	
	Pastries	1.0	84.0	4.0	
Arconic Inc.	Brownies	2.0	130.0	14.0	
	Wrist Watches	2.0	133.0	11.0	
	Lunch	3.0	241.0	11.0	
	Breakfast	2.0	123.0	11.0	
	Pastries	2.0	182.0	10.0	
	Food Basket	1.0	56.0	3.0	
	Gift Card	1.0	89.0	2.0	
Arthur J. Gallagher & Co.	Gift Card	2.0	171.0	18.0	
	Engraved Metal Pens	1.0	61.0	9.0	
	Baseball Tickets	1.0	82.0	9.0	
	Food Basket	2.0	148.0	8.0	
	Wrist Watches	1.0	76.0	7.0	
	Brownies	1.0	94.0	7.0	
	Chocolates	1.0	82.0	6.0	
	Breakfast	1.0	66.0	5.0	
	Dinner	1.0	86.0	1.0	
	Cookies	1.0	99.0	1.0	
Assurant Inc.	Food Basket	1.0	56.0	7.0	
	Cookies	1.0	98.0	6.0	
	Chocolates	1.0	52.0	5.0	
	Books	1.0	90.0	5.0	
AT&T Inc.	Lunch	2.0	129.0	12.0	
	Chocolates	1.0	92.0	10.0	
	Food Basket	2.0	197.0	7.0	
	Pastries	1.0	64.0	2.0	
Autodesk Inc.	Holiday Package	2.0	156.0	11.0	
	Beverages	2.0	100.0	8.0	
	Food Basket	1.0	57.0	6.0	
	Cookies	1.0	80.0	6.0	
	Chocolates	1.0	92.0	4.0	
	Pastries	1.0	65.0	2.0	
	Meal Coupons	1.0	56.0	2.0	
	Dinner	2.0	143.0	2.0	
	Baseball Tickets	1.0	84.0	1.0	

Number of Records, Price and Quantity broken down by Recipient Name and Gift Name. Color shows count of Quantity.

Gifts Purchased by Clients

Recipient Name	Gift Name	Number of Records	Price	Quantity	Count of Quantity
Automatic Data Processing	Cookies	2.0	148.0	13.0	<div><div></div><div>1</div><div>40</div></div>
	Plants	1.0	98.0	9.0	
	Dinner	1.0	83.0	8.0	
	Beverages	2.0	121.0	7.0	
	Baseball Tickets	1.0	89.0	6.0	
	Pastries	2.0	152.0	5.0	
	Lunch	1.0	65.0	5.0	
	Wrist Watches	1.0	68.0	4.0	
	Gift Card	1.0	84.0	4.0	
	Holiday Package	1.0	53.0	3.0	
	Breakfast	1.0	76.0	1.0	
AutoZone Inc	Breakfast	3.0	216.0	20.0	
	Engraved Metal Pens	3.0	257.0	18.0	
	Chocolates	3.0	152.0	13.0	
	Beverages	1.0	67.0	10.0	
	Pastries	1.0	96.0	7.0	
	Holiday Package	1.0	51.0	7.0	
	Food Basket	1.0	80.0	6.0	
	Books	1.0	95.0	4.0	
	Baseball Tickets	2.0	175.0	4.0	
	Wrist Watches	1.0	52.0	3.0	
Avery Dennison Corp	Beverages	2.0	162.0	16.0	
	Dinner	2.0	148.0	14.0	
	Engraved Metal Pens	1.0	82.0	9.0	
	Food Basket	1.0	46.0	8.0	
	Lunch	1.0	73.0	6.0	
	Plants	1.0	97.0	1.0	
	Gift Card	1.0	56.0	1.0	
	Books	1.0	65.0	1.0	
Ball Corp	Baseball Tickets	2.0	138.0	14.0	
	Food Basket	1.0	59.0	10.0	
	Pastries	2.0	170.0	9.0	
	Chocolates	1.0	93.0	9.0	
	Brownies	1.0	47.0	9.0	
	Breakfast	1.0	61.0	9.0	
	Beverages	2.0	129.0	5.0	
	Plants	1.0	75.0	2.0	
	Books	1.0	66.0	1.0	
Bank of America Corp	Baseball Tickets	1.0	90.0	8.0	
	Gift Card	1.0	79.0	6.0	
	Chocolates	1.0	82.0	6.0	


Number of Records, Price and Quantity broken down by Recipient Name and Gift Name. Color shows count of Quantity.

Gifts Purchased by Clients

Recipient Name	Gift Name	Number of Records	Price	Quantity	Count of Quantity
Bank of America Corp	Meal Coupons	1.0	66.0	5.0	1  40
	Brownies	1.0	87.0	5.0	
	Wrist Watches	2.0	149.0	3.0	
	Beverages	1.0	98.0	3.0	
	Food Basket	1.0	88.0	1.0	
Baxter International Inc.	Wrist Watches	2.0	134.0	13.0	
	Cookies	1.0	87.0	8.0	
	Plants	1.0	63.0	7.0	
	Brownies	1.0	92.0	7.0	
	Beverages	1.0	84.0	7.0	
	Breakfast	1.0	72.0	4.0	
	Books	1.0	80.0	2.0	
	Gift Card	1.0	87.0	1.0	
BB&T Corporation	Wrist Watches	2.0	141.0	15.0	
	Baseball Tickets	3.0	206.0	14.0	
	Meal Coupons	1.0	77.0	9.0	
	Lunch	2.0	132.0	9.0	
	Breakfast	1.0	76.0	8.0	
	Pastries	1.0	70.0	7.0	
	Books	1.0	94.0	6.0	
	Dinner	2.0	125.0	5.0	
	Chocolates	2.0	153.0	4.0	
	Food Basket	1.0	91.0	2.0	
Becton Dickinson	Wrist Watches	4.0	336.0	12.0	
	Lunch	1.0	71.0	10.0	
	Gift Card	1.0	95.0	10.0	
	Brownies	1.0	71.0	10.0	
	Pastries	1.0	98.0	8.0	
	Engraved Metal Pens	2.0	151.0	7.0	
	Books	3.0	184.0	7.0	
	Plants	1.0	64.0	4.0	
	Chocolates	1.0	83.0	3.0	
	Meal Coupons	1.0	52.0	2.0	
	Holiday Package	1.0	63.0	1.0	
Berkshire Hathaway	Holiday Package	3.0	170.0	17.0	
	Breakfast	1.0	73.0	9.0	
	Books	3.0	239.0	8.0	
	Beverages	1.0	58.0	8.0	
	Meal Coupons	1.0	73.0	5.0	
	Gift Card	1.0	85.0	3.0	
	Pastries	1.0	78.0	2.0	

Number of Records, Price and Quantity broken down by Recipient Name and Gift Name. Color shows count of Quantity.

Gifts Purchased by Clients

Recipient Name	Gift Name	Number of Records	Price	Quantity	Count of Quantity
Berkshire Hathaway	Dinner	1.0	64.0	2.0	1  40
	Brownies	1.0	95.0	2.0	
	Baseball Tickets	1.0	88.0	2.0	
	Cookies	1.0	95.0	1.0	
Best Buy Co. Inc.	Wrist Watches	3.0	229.0	23.0	
	Food Basket	2.0	147.0	13.0	
	Meal Coupons	1.0	65.0	10.0	
	Engraved Metal Pens	1.0	66.0	10.0	
	Baseball Tickets	1.0	56.0	10.0	
	Gift Card	1.0	66.0	5.0	
	Plants	1.0	73.0	3.0	
	Brownies	1.0	60.0	2.0	
	Breakfast	1.0	44.0	2.0	
Biogen Inc.	Breakfast	2.0	142.0	14.0	
	Books	1.0	66.0	10.0	
	Brownies	1.0	61.0	8.0	
	Wrist Watches	1.0	85.0	7.0	
	Pastries	1.0	77.0	7.0	
	Lunch	1.0	77.0	6.0	
	Dinner	1.0	82.0	4.0	
	Beverages	1.0	79.0	3.0	
	Plants	1.0	64.0	2.0	
	Gift Card	1.0	78.0	1.0	
BlackRock	Pastries	2.0	158.0	13.0	
	Plants	1.0	49.0	7.0	
	Beverages	1.0	52.0	7.0	
	Cookies	1.0	58.0	6.0	
	Food Basket	1.0	74.0	1.0	
	Brownies	1.0	77.0	1.0	
Block H&R	Pastries	2.0	178.0	17.0	
	Lunch	2.0	149.0	10.0	
	Cookies	1.0	81.0	10.0	
	Brownies	1.0	93.0	9.0	
	Baseball Tickets	1.0	76.0	9.0	
	Holiday Package	2.0	108.0	8.0	
	Gift Card	1.0	81.0	8.0	
	Books	1.0	55.0	6.0	
	Breakfast	1.0	54.0	1.0	
Boeing Company	Baseball Tickets	2.0	145.0	11.0	
	Books	1.0	78.0	10.0	
	Food Basket	1.0	91.0	6.0	

Number of Records, Price and Quantity broken down by Recipient Name and Gift Name. Color shows count of Quantity.

Gifts Purchased by Clients

Recipient Name	Gift Name	Number of Records	Price	Quantity	Count of Quantity
Boeing Company	Dinner	1.0	65.0	4.0	1  40
	Pastries	1.0	80.0	2.0	
	Lunch	1.0	61.0	2.0	
Booking Holdings Inc	Gift Card	2.0	165.0	13.0	
	Pastries	1.0	53.0	10.0	
	Baseball Tickets	2.0	174.0	10.0	
	Chocolates	1.0	89.0	9.0	
	Beverages	1.0	57.0	9.0	
	Meal Coupons	1.0	77.0	7.0	
	Breakfast	2.0	137.0	7.0	
	Engraved Metal Pens	1.0	60.0	4.0	
BorgWarner	Books	2.0	110.0	13.0	
	Holiday Package	1.0	98.0	9.0	
	Engraved Metal Pens	1.0	62.0	9.0	
	Plants	1.0	59.0	7.0	
	Breakfast	1.0	66.0	7.0	
	Wrist Watches	1.0	80.0	3.0	
Boston Properties	Holiday Package	2.0	147.0	15.0	
	Pastries	2.0	125.0	13.0	
	Plants	1.0	56.0	10.0	
	Food Basket	1.0	53.0	9.0	
	Baseball Tickets	1.0	77.0	9.0	
	Gift Card	1.0	44.0	8.0	
	Beverages	2.0	139.0	8.0	
	Engraved Metal Pens	1.0	66.0	6.0	
	Chocolates	1.0	68.0	2.0	
	Books	1.0	90.0	1.0	
Boston Scientific	Meal Coupons	2.0	134.0	15.0	
	Baseball Tickets	1.0	73.0	8.0	
	Pastries	2.0	163.0	6.0	
	Holiday Package	1.0	96.0	5.0	
	Brownies	1.0	87.0	4.0	
	Breakfast	1.0	75.0	4.0	
	Beverages	1.0	84.0	4.0	
	Books	1.0	79.0	1.0	
Brighthouse Financial Inc	Cookies	1.0	99.0	9.0	
	Breakfast	1.0	86.0	8.0	
	Holiday Package	2.0	148.0	5.0	
	Dinner	1.0	87.0	5.0	
	Baseball Tickets	1.0	48.0	5.0	
	Pastries	1.0	84.0	4.0	

Number of Records, Price and Quantity broken down by Recipient Name and Gift Name. Color shows count of Quantity.

Gifts Purchased by Clients

Recipient Name	Gift Name	Number of Records	Price	Quantity	Count of Quantity
Brighthouse Financial Inc	Gift Card	1.0	89.0	4.0	<div><div></div><div>140</div></div>
	Wrist Watches	1.0	53.0	2.0	
	Food Basket	1.0	92.0	1.0	
	Beverages	1.0	64.0	1.0	
Bristol-Myers Squibb	Breakfast	3.0	163.0	15.0	
	Wrist Watches	1.0	97.0	10.0	
	Engraved Metal Pens	1.0	52.0	10.0	
	Food Basket	1.0	70.0	9.0	
	Cookies	1.0	54.0	8.0	
	Brownies	2.0	125.0	7.0	
	Holiday Package	1.0	56.0	6.0	
	Lunch	2.0	148.0	5.0	
	Meal Coupons	1.0	71.0	4.0	
	Pastries	2.0	141.0	3.0	
Broadcom	Holiday Package	2.0	160.0	14.0	
	Food Basket	1.0	53.0	8.0	
	Breakfast	1.0	78.0	8.0	
	Plants	1.0	97.0	7.0	
	Gift Card	1.0	44.0	6.0	
	Brownies	1.0	52.0	6.0	
	Meal Coupons	1.0	72.0	5.0	
	Cookies	1.0	71.0	5.0	
	Books	1.0	66.0	4.0	
	Wrist Watches	1.0	83.0	1.0	
Brown-Forman Corp	Breakfast	2.0	147.0	16.0	
	Holiday Package	2.0	169.0	12.0	
	Plants	2.0	147.0	9.0	
	Brownies	1.0	83.0	9.0	
	Pastries	1.0	55.0	7.0	
	Gift Card	1.0	47.0	6.0	
	Baseball Tickets	1.0	62.0	4.0	
C. H. Robinson Worldwide	Breakfast	2.0	163.0	14.0	
	Chocolates	2.0	122.0	13.0	
	Brownies	2.0	143.0	13.0	
	Baseball Tickets	1.0	89.0	9.0	
	Food Basket	2.0	133.0	7.0	
	Wrist Watches	1.0	49.0	5.0	
	Holiday Package	1.0	62.0	5.0	
	Pastries	1.0	96.0	2.0	
Cabot Oil & Gas	Beverages	4.0	260.0	28.0	
	Cookies	1.0	50.0	9.0	


Number of Records, Price and Quantity broken down by Recipient Name and Gift Name. Color shows count of Quantity.

Gifts Purchased by Clients

Recipient Name	Gift Name	Number of Records	Price	Quantity	Count of Quantity
Cabot Oil & Gas	Plants	1.0	94.0	8.0	1  40
	Lunch	1.0	57.0	8.0	
	Gift Card	1.0	80.0	8.0	
	Engraved Metal Pens	1.0	75.0	7.0	
	Meal Coupons	1.0	99.0	5.0	
	Dinner	1.0	46.0	2.0	
Cadence Design Systems	Lunch	2.0	153.0	13.0	
	Meal Coupons	2.0	133.0	9.0	
	Engraved Metal Pens	1.0	70.0	9.0	
	Dinner	2.0	134.0	8.0	
	Cookies	1.0	76.0	7.0	
	Books	1.0	67.0	6.0	
	Pastries	1.0	59.0	4.0	
	Baseball Tickets	1.0	88.0	4.0	
	Brownies	1.0	54.0	2.0	
Campbell Soup	Beverages	2.0	158.0	18.0	
	Plants	1.0	67.0	10.0	
	Pastries	1.0	51.0	10.0	
	Engraved Metal Pens	1.0	72.0	8.0	
	Baseball Tickets	1.0	58.0	8.0	
	Lunch	1.0	65.0	5.0	
	Cookies	1.0	88.0	4.0	
	Breakfast	1.0	53.0	3.0	
	Wrist Watches	1.0	81.0	2.0	
	Dinner	2.0	179.0	2.0	
	Brownies	1.0	95.0	2.0	
	Food Basket	1.0	97.0	1.0	
Capital One Financial	Plants	2.0	164.0	12.0	
	Holiday Package	1.0	62.0	9.0	
	Cookies	2.0	134.0	6.0	
	Beverages	1.0	88.0	5.0	
	Lunch	1.0	50.0	4.0	
	Engraved Metal Pens	2.0	130.0	4.0	
	Pastries	1.0	78.0	1.0	
Cardinal Health Inc.	Dinner	2.0	131.0	14.0	
	Baseball Tickets	3.0	172.0	13.0	
	Breakfast	1.0	97.0	10.0	
	Meal Coupons	1.0	52.0	9.0	
	Engraved Metal Pens	1.0	99.0	9.0	
	Plants	1.0	78.0	8.0	
	Holiday Package	1.0	91.0	8.0	

Number of Records, Price and Quantity broken down by Recipient Name and Gift Name. Color shows count of Quantity.

Gifts Purchased by Clients

Recipient Name	Gift Name	Number of Records	Price	Quantity	Count of Quantity
Cardinal Health Inc.	Lunch	2.0	134.0	7.0	1  40
	Books	1.0	68.0	6.0	
Carmax Inc	Lunch	2.0	124.0	10.0	
	Wrist Watches	2.0	151.0	9.0	
	Pastries	2.0	136.0	9.0	
	Gift Card	4.0	296.0	9.0	
	Food Basket	2.0	152.0	9.0	
	Brownies	1.0	95.0	7.0	
	Cookies	1.0	86.0	6.0	
	Beverages	1.0	46.0	5.0	
	Baseball Tickets	1.0	59.0	5.0	
	Plants	1.0	62.0	3.0	
	Holiday Package	1.0	94.0	3.0	
Carnival Corp	Lunch	2.0	148.0	9.0	
	Wrist Watches	1.0	65.0	7.0	
	Plants	1.0	49.0	6.0	
	Cookies	1.0	82.0	6.0	
	Engraved Metal Pens	1.0	72.0	5.0	
	Books	1.0	45.0	5.0	
	Gift Card	2.0	148.0	3.0	
	Meal Coupons	1.0	46.0	2.0	
	Chocolates	1.0	76.0	1.0	
	Breakfast	1.0	54.0	1.0	
Caterpillar Inc.	Cookies	3.0	223.0	16.0	
	Chocolates	2.0	141.0	13.0	
	Gift Card	1.0	62.0	10.0	
	Brownies	1.0	48.0	9.0	
	Breakfast	2.0	143.0	8.0	
	Lunch	2.0	118.0	6.0	
	Beverages	1.0	45.0	6.0	
	Plants	1.0	64.0	3.0	
	Baseball Tickets	1.0	82.0	3.0	
	Pastries	1.0	94.0	1.0	
Cboe Global Markets	Chocolates	2.0	148.0	12.0	
	Plants	2.0	142.0	10.0	
	Breakfast	1.0	48.0	9.0	
	Books	3.0	183.0	7.0	
	Pastries	1.0	99.0	6.0	
	Lunch	1.0	63.0	6.0	
	Meal Coupons	1.0	87.0	1.0	
CBRE Group	Plants	1.0	64.0	8.0	

Number of Records, Price and Quantity broken down by Recipient Name and Gift Name. Color shows count of Quantity.

Gifts Purchased by Clients

Recipient Name	Gift Name	Number of Records	Price	Quantity	Count of Quantity
CBRE Group	Chocolates	1.0	70.0	8.0	<div><div></div><div>1</div><div>40</div></div>
	Engraved Metal Pens	1.0	97.0	6.0	
	Lunch	2.0	134.0	4.0	
	Gift Card	1.0	85.0	4.0	
	Pastries	1.0	99.0	3.0	
	Meal Coupons	1.0	54.0	3.0	
	Dinner	1.0	84.0	2.0	
CBS Corp	Meal Coupons	2.0	122.0	12.0	
	Gift Card	2.0	180.0	12.0	
	Cookies	1.0	44.0	9.0	
	Lunch	1.0	93.0	8.0	
	Plants	1.0	49.0	7.0	
	Baseball Tickets	1.0	71.0	5.0	
	Pastries	1.0	81.0	1.0	
Celgene Corp	Meal Coupons	3.0	210.0	16.0	
	Pastries	1.0	72.0	10.0	
	Dinner	1.0	45.0	9.0	
	Chocolates	1.0	60.0	9.0	
	Baseball Tickets	2.0	136.0	9.0	
	Gift Card	1.0	79.0	5.0	
	Plants	1.0	45.0	4.0	
	Food Basket	1.0	46.0	4.0	
Centene Corporation	Lunch	2.0	167.0	15.0	
	Wrist Watches	2.0	129.0	8.0	
	Food Basket	2.0	148.0	5.0	
	Brownies	1.0	60.0	5.0	
	Plants	1.0	76.0	1.0	
CenterPoint Energy	Dinner	3.0	211.0	19.0	
	Brownies	2.0	149.0	15.0	
	Books	2.0	142.0	14.0	
	Gift Card	1.0	66.0	9.0	
	Wrist Watches	1.0	77.0	7.0	
	Holiday Package	1.0	50.0	6.0	
	Baseball Tickets	1.0	68.0	4.0	
	Meal Coupons	1.0	45.0	3.0	
CenturyLink Inc	Chocolates	2.0	106.0	10.0	
	Books	1.0	73.0	10.0	
	Lunch	1.0	96.0	9.0	
	Food Basket	1.0	99.0	8.0	
	Gift Card	1.0	60.0	7.0	
	Holiday Package	2.0	120.0	6.0	

Number of Records, Price and Quantity broken down by Recipient Name and Gift Name. Color shows count of Quantity.

Gifts Purchased by Clients

Recipient Name	Gift Name	Number of Records	Price	Quantity	Count of Quantity
CenturyLink Inc	Beverages	1.0	71.0	6.0	<div>1<div></div>40</div>
Cerner	Breakfast	3.0	204.0	24.0	
	Chocolates	2.0	159.0	14.0	
	Food Basket	1.0	54.0	10.0	
	Engraved Metal Pens	1.0	47.0	10.0	
	Beverages	2.0	153.0	8.0	
	Meal Coupons	1.0	98.0	7.0	
	Wrist Watches	1.0	93.0	6.0	
	Dinner	1.0	91.0	5.0	
	Baseball Tickets	1.0	61.0	5.0	
	Pastries	1.0	94.0	4.0	
	Brownies	1.0	96.0	4.0	
	Plants	1.0	67.0	3.0	
	Books	1.0	91.0	3.0	
	Cookies	1.0	86.0	2.0	
CF Industries Holdings Inc	Plants	2.0	102.0	16.0	
	Wrist Watches	2.0	158.0	14.0	
	Engraved Metal Pens	1.0	45.0	10.0	
	Cookies	2.0	170.0	9.0	
	Holiday Package	1.0	87.0	8.0	
	Books	1.0	79.0	8.0	
	Beverages	1.0	76.0	4.0	
	Breakfast	1.0	51.0	2.0	
	Baseball Tickets	1.0	52.0	1.0	
Charles Schwab Corporation	Wrist Watches	2.0	98.0	11.0	<div>1<div></div>40</div>
	Plants	2.0	189.0	8.0	
	Cookies	1.0	46.0	8.0	
	Chocolates	2.0	127.0	5.0	
	Baseball Tickets	1.0	45.0	5.0	
	Engraved Metal Pens	1.0	88.0	4.0	
	Breakfast	1.0	99.0	4.0	
	Books	1.0	65.0	3.0	
	Gift Card	1.0	75.0	2.0	
	Brownies	1.0	72.0	2.0	
Charter Communications	Breakfast	2.0	140.0	13.0	
	Gift Card	1.0	85.0	10.0	
	Engraved Metal Pens	1.0	84.0	6.0	
	Chocolates	1.0	90.0	5.0	
	Meal Coupons	1.0	74.0	3.0	
	Dinner	1.0	72.0	2.0	
	Holiday Package	1.0	65.0	1.0	

Number of Records, Price and Quantity broken down by Recipient Name and Gift Name. Color shows count of Quantity.

Gifts Purchased by Clients

Recipient Name	Gift Name	Number of Records	Price	Quantity	Count of Quantity
Charter Communications	Food Basket	1.0	79.0	1.0	1  40
	Baseball Tickets	1.0	78.0	1.0	
Chevron Corp	Cookies	2.0	144.0	15.0	
	Chocolates	2.0	178.0	14.0	
	Wrist Watches	2.0	175.0	11.0	
	Engraved Metal Pens	1.0	92.0	7.0	
	Brownies	1.0	53.0	7.0	
	Beverages	1.0	91.0	7.0	
	Dinner	1.0	87.0	6.0	
Chipotle Mexican Grill	Gift Card	2.0	154.0	15.0	
	Dinner	2.0	119.0	14.0	
	Plants	3.0	213.0	13.0	
	Food Basket	2.0	155.0	11.0	
	Engraved Metal Pens	1.0	87.0	10.0	
	Brownies	1.0	88.0	10.0	
	Cookies	1.0	45.0	6.0	
	Holiday Package	1.0	44.0	4.0	
	Wrist Watches	1.0	73.0	3.0	
	Beverages	1.0	76.0	2.0	
	Meal Coupons	1.0	87.0	1.0	
Chubb Limited	Plants	3.0	186.0	13.0	
	Books	1.0	52.0	10.0	
	Pastries	2.0	114.0	8.0	
	Gift Card	1.0	65.0	7.0	
	Cookies	2.0	116.0	7.0	
	Baseball Tickets	2.0	151.0	7.0	
	Brownies	2.0	172.0	6.0	
	Food Basket	1.0	94.0	3.0	
	Dinner	1.0	92.0	1.0	
	Chocolates	1.0	83.0	1.0	
Church & Dwight	Beverages	3.0	223.0	18.0	
	Food Basket	2.0	135.0	16.0	
	Lunch	2.0	119.0	14.0	
	Holiday Package	2.0	124.0	13.0	
	Books	1.0	77.0	5.0	
	Dinner	1.0	70.0	3.0	
	Wrist Watches	1.0	58.0	2.0	
	Plants	1.0	91.0	1.0	
CIGNA Corp	Engraved Metal Pens	2.0	154.0	15.0	
	Pastries	2.0	149.0	13.0	
	Chocolates	2.0	150.0	11.0	

Number of Records, Price and Quantity broken down by Recipient Name and Gift Name. Color shows count of Quantity.

Gifts Purchased by Clients

Recipient Name	Gift Name	Number of Records	Price	Quantity	Count of Quantity
CIGNA Corp	Baseball Tickets	1.0	93.0	10.0	<div><div></div><div>1</div><div>40</div></div>
	Plants	1.0	71.0	8.0	
	Food Basket	2.0	154.0	6.0	
	Beverages	1.0	76.0	3.0	
	Books	1.0	69.0	2.0	
Cimarex Energy	Chocolates	2.0	167.0	12.0	<div><div></div><div>1</div><div>40</div></div>
	Holiday Package	1.0	54.0	10.0	
	Engraved Metal Pens	1.0	95.0	8.0	
	Meal Coupons	1.0	69.0	7.0	
	Breakfast	1.0	53.0	3.0	
	Baseball Tickets	1.0	70.0	3.0	
Cincinnati Financial	Books	2.0	159.0	18.0	
	Chocolates	2.0	175.0	13.0	
	Food Basket	1.0	69.0	10.0	
	Baseball Tickets	1.0	85.0	9.0	
	Cookies	1.0	73.0	8.0	
	Beverages	1.0	47.0	3.0	
	Wrist Watches	1.0	98.0	1.0	
	Brownies	1.0	83.0	1.0	
Cintas Corporation	Engraved Metal Pens	2.0	141.0	18.0	
	Brownies	1.0	87.0	10.0	
	Baseball Tickets	1.0	51.0	7.0	
	Dinner	1.0	68.0	4.0	
	Lunch	1.0	51.0	3.0	
	Cookies	1.0	74.0	2.0	
Cisco Systems	Pastries	2.0	162.0	17.0	
	Food Basket	2.0	149.0	17.0	
	Baseball Tickets	2.0	116.0	14.0	
	Brownies	1.0	71.0	10.0	
	Wrist Watches	1.0	68.0	5.0	
	Dinner	1.0	49.0	5.0	
	Cookies	1.0	48.0	5.0	
	Books	1.0	47.0	5.0	
	Chocolates	1.0	90.0	3.0	
Citigroup Inc.	Cookies	2.0	135.0	11.0	
	Wrist Watches	1.0	99.0	10.0	
	Chocolates	2.0	125.0	9.0	
	Plants	1.0	59.0	8.0	
	Pastries	1.0	86.0	7.0	
	Engraved Metal Pens	2.0	158.0	7.0	
	Lunch	1.0	71.0	4.0	

Number of Records, Price and Quantity broken down by Recipient Name and Gift Name. Color shows count of Quantity.

Gifts Purchased by Clients

Recipient Name	Gift Name	Number of Records	Price	Quantity	Count of Quantity
Citigroup Inc.	Food Basket	1.0	65.0	4.0	1  40
	Dinner	2.0	173.0	3.0	
Citizens Financial Group	Engraved Metal Pens	2.0	155.0	9.0	
	Pastries	1.0	52.0	8.0	
	Dinner	1.0	91.0	8.0	
	Brownies	1.0	96.0	8.0	
	Baseball Tickets	1.0	87.0	8.0	
	Meal Coupons	1.0	64.0	7.0	
	Food Basket	2.0	118.0	5.0	
	Wrist Watches	1.0	51.0	4.0	
	Lunch	1.0	77.0	4.0	
	Beverages	1.0	75.0	2.0	
	Holiday Package	1.0	55.0	1.0	
	Chocolates	1.0	79.0	1.0	
Citrix Systems	Pastries	3.0	212.0	20.0	
	Wrist Watches	1.0	55.0	8.0	
	Lunch	1.0	51.0	8.0	
	Dinner	1.0	79.0	8.0	
	Chocolates	1.0	86.0	8.0	
	Books	2.0	155.0	7.0	
	Beverages	1.0	79.0	5.0	
	Food Basket	1.0	90.0	4.0	
	Holiday Package	1.0	68.0	3.0	
	Cookies	1.0	79.0	3.0	
CME Group Inc.	Breakfast	1.0	56.0	8.0	
	Beverages	1.0	46.0	8.0	
	Cookies	1.0	97.0	4.0	
CMS Energy	Wrist Watches	3.0	157.0	10.0	
	Pastries	1.0	79.0	9.0	
	Breakfast	1.0	95.0	9.0	
	Food Basket	1.0	96.0	8.0	
	Dinner	1.0	96.0	8.0	
	Plants	1.0	66.0	7.0	
	Gift Card	1.0	60.0	5.0	
	Cookies	1.0	51.0	3.0	
	Brownies	1.0	66.0	3.0	
Coca-Cola Company (The)	Wrist Watches	2.0	165.0	10.0	
	Pastries	1.0	68.0	7.0	
	Lunch	1.0	63.0	5.0	
	Brownies	1.0	62.0	5.0	
	Food Basket	2.0	138.0	4.0	

Number of Records, Price and Quantity broken down by Recipient Name and Gift Name. Color shows count of Quantity.

Gifts Purchased by Clients

Recipient Name	Gift Name	Number of Records	Price	Quantity	Count of Quantity
Coca-Cola Company (The)	Gift Card	1.0	48.0	1.0	<div><div></div><div>1</div><div>40</div></div>
	Chocolates	1.0	62.0	1.0	
Cognizant Technology Solutions	Gift Card	3.0	239.0	20.0	
	Dinner	1.0	79.0	9.0	
	Cookies	1.0	81.0	9.0	
	Brownies	1.0	64.0	9.0	
	Chocolates	1.0	59.0	8.0	
	Wrist Watches	2.0	137.0	6.0	
	Engraved Metal Pens	1.0	99.0	4.0	
	Plants	2.0	139.0	3.0	
	Meal Coupons	1.0	51.0	3.0	
	Lunch	1.0	80.0	1.0	
Colgate-Palmolive	Plants	1.0	67.0	9.0	
	Pastries	1.0	97.0	9.0	
	Gift Card	1.0	62.0	8.0	
	Chocolates	2.0	176.0	8.0	
	Wrist Watches	1.0	53.0	5.0	
	Cookies	1.0	81.0	2.0	
Comcast Corp	Pastries	3.0	204.0	14.0	
	Breakfast	1.0	91.0	10.0	
	Food Basket	1.0	68.0	8.0	
	Baseball Tickets	1.0	46.0	7.0	
	Wrist Watches	1.0	55.0	5.0	
	Meal Coupons	1.0	75.0	4.0	
	Beverages	1.0	94.0	2.0	
	Lunch	1.0	45.0	1.0	
	Dinner	1.0	80.0	1.0	
	Chocolates	1.0	82.0	1.0	
Comerica Inc.	Beverages	4.0	245.0	20.0	
	Books	1.0	50.0	9.0	
	Holiday Package	1.0	58.0	4.0	
	Dinner	1.0	50.0	1.0	
	Brownies	1.0	83.0	1.0	
Conagra Brands	Holiday Package	2.0	173.0	15.0	
	Breakfast	2.0	147.0	14.0	
	Baseball Tickets	1.0	89.0	10.0	
	Gift Card	1.0	47.0	9.0	
	Wrist Watches	1.0	77.0	5.0	
	Meal Coupons	1.0	67.0	2.0	
	Lunch	1.0	74.0	1.0	
Concho Resources	Dinner	2.0	130.0	19.0	

Number of Records, Price and Quantity broken down by Recipient Name and Gift Name. Color shows count of Quantity.

Gifts Purchased by Clients

Recipient Name	Gift Name	Number of Records	Price	Quantity	Count of Quantity
Concho Resources	Wrist Watches	2.0	124.0	10.0	<div><div></div><div>1</div><div>40</div></div>
	Food Basket	1.0	45.0	10.0	
	Gift Card	1.0	47.0	9.0	
	Chocolates	1.0	64.0	8.0	
	Breakfast	2.0	175.0	8.0	
	Plants	1.0	84.0	7.0	
	Meal Coupons	1.0	97.0	7.0	
	Baseball Tickets	1.0	98.0	4.0	
	Brownies	1.0	55.0	2.0	
ConocoPhillips	Wrist Watches	3.0	286.0	26.0	
	Breakfast	1.0	44.0	9.0	
	Gift Card	1.0	67.0	7.0	
	Books	1.0	91.0	7.0	
	Baseball Tickets	1.0	64.0	7.0	
	Holiday Package	2.0	154.0	5.0	
	Lunch	1.0	58.0	4.0	
	Pastries	1.0	83.0	1.0	
	Engraved Metal Pens	1.0	66.0	1.0	
	Brownies	1.0	66.0	1.0	
Consolidated Edison	Dinner	2.0	127.0	18.0	
	Brownies	1.0	52.0	9.0	
	Meal Coupons	2.0	134.0	8.0	
	Holiday Package	1.0	79.0	8.0	
	Food Basket	1.0	86.0	8.0	
	Books	2.0	168.0	8.0	
	Engraved Metal Pens	1.0	66.0	7.0	
	Cookies	1.0	76.0	7.0	
	Wrist Watches	1.0	78.0	6.0	
	Gift Card	1.0	45.0	5.0	
	Breakfast	1.0	87.0	5.0	
	Baseball Tickets	1.0	69.0	5.0	
	Pastries	1.0	96.0	4.0	
	Plants	1.0	46.0	1.0	
Constellation Brands	Holiday Package	2.0	115.0	12.0	
	Beverages	1.0	83.0	10.0	
	Plants	1.0	71.0	8.0	
	Gift Card	1.0	86.0	8.0	
	Baseball Tickets	1.0	91.0	7.0	
	Breakfast	1.0	71.0	6.0	
	Engraved Metal Pens	1.0	59.0	5.0	
	Dinner	1.0	71.0	4.0	

Number of Records, Price and Quantity broken down by Recipient Name and Gift Name. Color shows count of Quantity.

Gifts Purchased by Clients

Recipient Name	Gift Name	Number of Records	Price	Quantity	Count of Quantity
Constellation Brands	Wrist Watches	1.0	92.0	3.0	<div><div></div><div>1</div><div>40</div></div>
	Meal Coupons	1.0	94.0	3.0	
	Brownies	1.0	94.0	3.0	
	Books	1.0	45.0	3.0	
Corning Inc.	Beverages	3.0	245.0	16.0	
	Food Basket	2.0	177.0	15.0	
	Pastries	1.0	69.0	10.0	
	Lunch	1.0	67.0	10.0	
	Brownies	1.0	74.0	10.0	
	Dinner	1.0	86.0	9.0	
	Plants	1.0	73.0	8.0	
	Holiday Package	1.0	54.0	7.0	
	Engraved Metal Pens	1.0	57.0	6.0	
	Cookies	1.0	95.0	6.0	
	Wrist Watches	1.0	61.0	5.0	
	Breakfast	1.0	84.0	2.0	
Costco Wholesale Corp	Lunch	2.0	153.0	13.0	
	Brownies	1.0	91.0	10.0	
	Books	1.0	52.0	10.0	
	Beverages	1.0	99.0	8.0	
	Engraved Metal Pens	2.0	179.0	3.0	
	Plants	1.0	79.0	2.0	
Crown Castle International Corp	Plants	2.0	178.0	11.0	
	Pastries	1.0	73.0	9.0	
	Holiday Package	2.0	117.0	8.0	
	Gift Card	1.0	77.0	8.0	
	Brownies	1.0	81.0	8.0	
	Chocolates	2.0	150.0	6.0	
	Books	1.0	90.0	6.0	
	Wrist Watches	1.0	55.0	5.0	
	Dinner	1.0	51.0	3.0	
CSRA Inc.	Meal Coupons	1.0	55.0	10.0	
	Pastries	2.0	190.0	8.0	
	Breakfast	1.0	71.0	7.0	
	Baseball Tickets	2.0	157.0	7.0	
	Wrist Watches	1.0	92.0	5.0	
	Plants	1.0	61.0	5.0	
	Gift Card	3.0	216.0	4.0	
	Dinner	1.0	70.0	4.0	
	Chocolates	1.0	78.0	4.0	
	Books	1.0	48.0	2.0	


Number of Records, Price and Quantity broken down by Recipient Name and Gift Name. Color shows count of Quantity.

Gifts Purchased by Clients

Recipient Name	Gift Name	Number of Records	Price	Quantity	Count of Quantity
CSRA Inc.	Holiday Package	1.0	62.0	1.0	1  40
	Engraved Metal Pens	1.0	51.0	1.0	
CSX Corp	Lunch	1.0	86.0	10.0	
	Chocolates	2.0	156.0	9.0	
	Baseball Tickets	1.0	68.0	9.0	
	Brownies	1.0	94.0	7.0	
	Wrist Watches	1.0	86.0	6.0	
	Holiday Package	1.0	61.0	6.0	
	Food Basket	1.0	72.0	2.0	
	Meal Coupons	1.0	74.0	1.0	
	Gift Card	1.0	79.0	1.0	
Cummins Inc.	Wrist Watches	2.0	167.0	18.0	
	Baseball Tickets	2.0	171.0	13.0	
	Plants	2.0	140.0	11.0	
	Meal Coupons	1.0	63.0	10.0	
	Food Basket	4.0	277.0	10.0	
	Chocolates	2.0	153.0	6.0	
	Lunch	1.0	94.0	5.0	
	Engraved Metal Pens	1.0	60.0	5.0	
	Books	1.0	98.0	5.0	
	Pastries	1.0	89.0	3.0	
CVS Health	Holiday Package	1.0	98.0	8.0	
	Dinner	1.0	48.0	8.0	
	Baseball Tickets	1.0	60.0	6.0	
	Cookies	1.0	79.0	5.0	
D. R. Horton	Meal Coupons	3.0	207.0	23.0	
	Books	2.0	120.0	15.0	
	Gift Card	2.0	175.0	11.0	
	Plants	1.0	76.0	10.0	
	Chocolates	1.0	76.0	9.0	
	Brownies	1.0	53.0	9.0	
	Pastries	2.0	149.0	8.0	
	Food Basket	1.0	64.0	6.0	
	Dinner	1.0	89.0	4.0	
	Baseball Tickets	1.0	46.0	2.0	
Danaher Corp	Breakfast	2.0	155.0	15.0	
	Lunch	1.0	59.0	10.0	
	Gift Card	1.0	55.0	9.0	
	Plants	1.0	79.0	8.0	
	Cookies	1.0	86.0	6.0	
	Brownies	1.0	57.0	5.0	


Number of Records, Price and Quantity broken down by Recipient Name and Gift Name. Color shows count of Quantity.

Gifts Purchased by Clients

Recipient Name	Gift Name	Number of Records	Price	Quantity	Count of Quantity
Danaher Corp	Books	1.0	92.0	4.0	1  40
	Engraved Metal Pens	1.0	81.0	2.0	
	Pastries	1.0	68.0	1.0	
Darden Restaurants	Breakfast	3.0	221.0	26.0	
	Engraved Metal Pens	3.0	221.0	10.0	
	Cookies	1.0	45.0	10.0	
	Wrist Watches	1.0	73.0	9.0	
	Plants	1.0	88.0	9.0	
	Food Basket	1.0	45.0	8.0	
	Holiday Package	1.0	66.0	7.0	
	Books	1.0	84.0	7.0	
	Baseball Tickets	1.0	90.0	7.0	
	Meal Coupons	1.0	75.0	6.0	
	Pastries	1.0	62.0	3.0	
DaVita Inc.	Plants	4.0	276.0	21.0	
	Books	2.0	112.0	18.0	
	Baseball Tickets	2.0	106.0	12.0	
	Breakfast	1.0	61.0	9.0	
	Cookies	1.0	77.0	8.0	
	Lunch	1.0	66.0	5.0	
	Dinner	1.0	53.0	4.0	
	Brownies	1.0	73.0	4.0	
Deere & Co.	Lunch	4.0	332.0	25.0	
	Wrist Watches	2.0	159.0	12.0	
	Brownies	1.0	96.0	5.0	
	Books	2.0	136.0	5.0	
	Breakfast	1.0	44.0	4.0	
	Beverages	1.0	71.0	4.0	
	Plants	1.0	62.0	2.0	
Delta Air Lines Inc.	Wrist Watches	5.0	340.0	25.0	
	Pastries	3.0	196.0	24.0	
	Beverages	2.0	171.0	14.0	
	Chocolates	2.0	153.0	10.0	
	Lunch	2.0	152.0	8.0	
	Engraved Metal Pens	1.0	56.0	8.0	
	Brownies	1.0	94.0	8.0	
	Breakfast	1.0	72.0	3.0	
Dentsply Sirona	Wrist Watches	2.0	136.0	12.0	
	Food Basket	1.0	95.0	8.0	
	Chocolates	1.0	88.0	8.0	
	Breakfast	1.0	69.0	5.0	

Number of Records, Price and Quantity broken down by Recipient Name and Gift Name. Color shows count of Quantity.

Gifts Purchased by Clients

Recipient Name	Gift Name	Number of Records	Price	Quantity	Count of Quantity
Dentsply Sirona	Plants	1.0	85.0	3.0	1  40
	Lunch	2.0	177.0	3.0	
	Gift Card	2.0	189.0	3.0	
	Engraved Metal Pens	1.0	64.0	3.0	
	Books	1.0	67.0	2.0	
Devon Energy Corp	Food Basket	2.0	135.0	15.0	
	Pastries	1.0	55.0	10.0	
	Holiday Package	1.0	62.0	9.0	
	Dinner	1.0	63.0	9.0	
	Breakfast	1.0	48.0	7.0	
	Engraved Metal Pens	1.0	53.0	3.0	
	Plants	1.0	64.0	1.0	
Digital Realty Trust Inc	Food Basket	2.0	155.0	14.0	
	Breakfast	3.0	253.0	13.0	
	Pastries	2.0	142.0	12.0	
	Chocolates	1.0	98.0	7.0	
	Beverages	1.0	91.0	6.0	
	Wrist Watches	1.0	90.0	5.0	
	Holiday Package	1.0	83.0	5.0	
	Dinner	1.0	74.0	5.0	
	Plants	1.0	47.0	2.0	
Discover Financial Services	Beverages	2.0	115.0	16.0	
	Meal Coupons	1.0	55.0	9.0	
	Breakfast	1.0	86.0	9.0	
	Lunch	1.0	90.0	8.0	
	Plants	1.0	65.0	7.0	
	Chocolates	1.0	87.0	7.0	
	Engraved Metal Pens	1.0	77.0	6.0	
	Wrist Watches	1.0	63.0	5.0	
	Food Basket	2.0	158.0	5.0	
	Brownies	1.0	95.0	4.0	
	Baseball Tickets	1.0	98.0	1.0	
Discovery Inc. Class A	Baseball Tickets	3.0	247.0	25.0	
	Chocolates	2.0	166.0	19.0	
	Books	3.0	188.0	15.0	
	Lunch	2.0	164.0	14.0	
	Cookies	1.0	81.0	7.0	
	Breakfast	1.0	92.0	4.0	
	Wrist Watches	1.0	71.0	3.0	
	Meal Coupons	1.0	69.0	3.0	
Discovery Inc. Class	Dinner	1.0	78.0	10.0	

Number of Records, Price and Quantity broken down by Recipient Name and Gift Name. Color shows count of Quantity.

Gifts Purchased by Clients

Recipient Name	Gift Name	Number of Records	Price	Quantity	Count of Quantity
Discovery Inc. Class C	Baseball Tickets	1.0	46.0	9.0	<div><div></div><div>1</div><div>40</div></div>
	Lunch	1.0	61.0	7.0	
	Engraved Metal Pens	1.0	88.0	6.0	
	Food Basket	2.0	134.0	5.0	
	Wrist Watches	1.0	90.0	2.0	
	Holiday Package	1.0	71.0	2.0	
	Cookies	2.0	181.0	2.0	
Dish Network	Meal Coupons	2.0	197.0	15.0	
	Books	2.0	156.0	12.0	
	Baseball Tickets	1.0	54.0	10.0	
	Gift Card	1.0	75.0	9.0	
	Chocolates	1.0	82.0	7.0	
	Wrist Watches	2.0	141.0	6.0	
	Holiday Package	1.0	57.0	2.0	
	Beverages	1.0	70.0	2.0	
	Cookies	1.0	97.0	1.0	
Dollar General	Food Basket	2.0	141.0	14.0	
	Pastries	3.0	246.0	13.0	
	Wrist Watches	1.0	69.0	10.0	
	Dinner	1.0	86.0	10.0	
	Baseball Tickets	2.0	140.0	10.0	
	Plants	1.0	52.0	8.0	
	Holiday Package	2.0	107.0	5.0	
	Breakfast	1.0	59.0	5.0	
	Cookies	1.0	87.0	4.0	
	Meal Coupons	1.0	87.0	2.0	
	Lunch	1.0	50.0	1.0	
Dollar Tree	Food Basket	2.0	140.0	11.0	
	Engraved Metal Pens	1.0	79.0	9.0	
	Beverages	1.0	61.0	8.0	
	Baseball Tickets	1.0	55.0	8.0	
	Holiday Package	1.0	98.0	2.0	
Dominion Energy	Dinner	2.0	164.0	14.0	
	Cookies	2.0	164.0	14.0	
	Breakfast	2.0	121.0	14.0	
	Chocolates	2.0	104.0	12.0	
	Gift Card	1.0	53.0	10.0	
	Beverages	1.0	52.0	9.0	
	Wrist Watches	1.0	53.0	8.0	
	Engraved Metal Pens	1.0	61.0	8.0	
	Food Basket	1.0	76.0	6.0	

Number of Records, Price and Quantity broken down by Recipient Name and Gift Name. Color shows count of Quantity.

Gifts Purchased by Clients

Recipient Name	Gift Name	Number of Records	Price	Quantity	Count of Quantity
Dominion Energy	Baseball Tickets	1.0	73.0	2.0	<div>1<div></div>40</div>
Dover Corp	Lunch	4.0	264.0	18.0	
	Plants	1.0	78.0	10.0	
	Chocolates	1.0	47.0	9.0	
	Beverages	1.0	59.0	7.0	
	Wrist Watches	1.0	61.0	6.0	
	Dinner	1.0	47.0	6.0	
	Meal Coupons	1.0	61.0	3.0	
	Engraved Metal Pens	1.0	45.0	3.0	
	Books	1.0	83.0	2.0	
	Food Basket	1.0	50.0	1.0	
DowDuPont	Dinner	4.0	308.0	26.0	
	Lunch	3.0	211.0	15.0	
	Pastries	2.0	169.0	14.0	
	Engraved Metal Pens	2.0	146.0	12.0	
	Food Basket	1.0	69.0	10.0	
	Meal Coupons	1.0	85.0	8.0	
	Gift Card	1.0	79.0	8.0	
	Breakfast	1.0	67.0	8.0	
	Books	1.0	86.0	7.0	
	Cookies	1.0	53.0	3.0	
	Chocolates	1.0	83.0	1.0	
Dr Pepper Snapple Group	Meal Coupons	2.0	149.0	10.0	
	Pastries	1.0	64.0	9.0	
	Gift Card	1.0	45.0	9.0	
	Books	2.0	152.0	9.0	
	Cookies	1.0	47.0	8.0	
	Chocolates	1.0	84.0	8.0	
	Lunch	1.0	47.0	7.0	
	Food Basket	1.0	71.0	7.0	
	Dinner	1.0	62.0	5.0	
	Baseball Tickets	1.0	63.0	3.0	
DTE Energy Co.	Lunch	2.0	146.0	12.0	
	Baseball Tickets	2.0	164.0	10.0	
	Brownies	1.0	91.0	9.0	
	Beverages	1.0	54.0	9.0	
	Wrist Watches	1.0	51.0	8.0	
	Dinner	1.0	57.0	7.0	
	Pastries	1.0	65.0	6.0	
	Engraved Metal Pens	1.0	45.0	5.0	
	Cookies	1.0	77.0	5.0	

Number of Records, Price and Quantity broken down by Recipient Name and Gift Name. Color shows count of Quantity.

Gifts Purchased by Clients

Recipient Name	Gift Name	Number of Records	Price	Quantity	Count of Quantity
DTE Energy Co.	Gift Card	1.0	71.0	1.0	<div>1<div></div>40</div>
Duke Energy	Breakfast	2.0	159.0	16.0	
	Food Basket	2.0	159.0	14.0	
	Lunch	1.0	51.0	8.0	
	Holiday Package	2.0	135.0	8.0	
	Chocolates	1.0	49.0	8.0	
	Pastries	1.0	97.0	5.0	
	Engraved Metal Pens	1.0	80.0	1.0	
Duke Realty Corp	Beverages	1.0	59.0	10.0	
	Meal Coupons	2.0	160.0	9.0	
	Gift Card	1.0	94.0	7.0	
	Dinner	1.0	81.0	6.0	
	Food Basket	1.0	96.0	5.0	
	Cookies	1.0	47.0	3.0	
	Brownies	1.0	48.0	2.0	
DXC Technology	Gift Card	2.0	177.0	18.0	
	Breakfast	3.0	148.0	12.0	
	Lunch	2.0	134.0	8.0	
	Meal Coupons	1.0	66.0	7.0	
	Cookies	1.0	45.0	5.0	
	Chocolates	1.0	80.0	5.0	
	Beverages	1.0	48.0	5.0	
E*Trade	Plants	3.0	201.0	26.0	
	Beverages	3.0	183.0	25.0	
	Meal Coupons	3.0	222.0	18.0	
	Engraved Metal Pens	4.0	309.0	15.0	
	Brownies	1.0	91.0	9.0	
	Baseball Tickets	1.0	64.0	9.0	
	Pastries	1.0	47.0	6.0	
	Holiday Package	1.0	90.0	6.0	
	Gift Card	1.0	88.0	3.0	
	Lunch	1.0	69.0	1.0	
	Cookies	1.0	68.0	1.0	
	Chocolates	1.0	70.0	1.0	
Eastman Chemical	Holiday Package	1.0	90.0	10.0	
	Dinner	2.0	109.0	10.0	
	Brownies	1.0	90.0	10.0	
	Gift Card	1.0	93.0	7.0	
	Chocolates	1.0	76.0	7.0	
	Wrist Watches	1.0	80.0	6.0	
	Food Basket	1.0	76.0	6.0	

Number of Records, Price and Quantity broken down by Recipient Name and Gift Name. Color shows count of Quantity.

Gifts Purchased by Clients

Recipient Name	Gift Name	Number of Records	Price	Quantity	Count of Quantity
Eastman Chemical	Beverages	1.0	57.0	4.0	<div><div></div><div>140</div></div>
	Books	1.0	49.0	3.0	
	Lunch	1.0	57.0	1.0	
Eaton Corporation	Books	3.0	195.0	19.0	<div><div></div><div>140</div></div>
	Beverages	2.0	146.0	12.0	
	Cookies	2.0	170.0	11.0	
	Brownies	1.0	61.0	10.0	
	Breakfast	1.0	86.0	10.0	
	Baseball Tickets	1.0	96.0	10.0	
	Gift Card	1.0	83.0	7.0	
	Lunch	1.0	95.0	2.0	
	Wrist Watches	1.0	69.0	1.0	
	Food Basket	1.0	83.0	1.0	
	Dinner	1.0	68.0	1.0	
eBay Inc.	Gift Card	3.0	181.0	17.0	<div><div></div><div>140</div></div>
	Chocolates	2.0	177.0	10.0	
	Breakfast	1.0	96.0	10.0	
	Wrist Watches	1.0	51.0	9.0	
	Plants	2.0	177.0	9.0	
	Engraved Metal Pens	1.0	59.0	9.0	
	Brownies	1.0	71.0	7.0	
	Baseball Tickets	1.0	89.0	6.0	
	Meal Coupons	1.0	84.0	5.0	
	Beverages	1.0	63.0	4.0	
Ecolab Inc.	Beverages	2.0	120.0	16.0	<div><div></div><div>140</div></div>
	Breakfast	1.0	77.0	7.0	
	Books	1.0	77.0	7.0	
	Plants	1.0	87.0	6.0	
	Engraved Metal Pens	1.0	85.0	5.0	
	Gift Card	1.0	47.0	1.0	
Edison Int'l	Beverages	2.0	159.0	16.0	<div><div></div><div>140</div></div>
	Holiday Package	2.0	143.0	13.0	
	Chocolates	1.0	62.0	10.0	
	Pastries	2.0	141.0	7.0	
	Meal Coupons	1.0	89.0	7.0	
	Brownies	1.0	85.0	7.0	
	Books	1.0	82.0	5.0	
	Plants	1.0	75.0	3.0	
	Dinner	2.0	146.0	3.0	
	Lunch	1.0	59.0	2.0	
	Engraved Metal Pens	1.0	68.0	2.0	

Number of Records, Price and Quantity broken down by Recipient Name and Gift Name. Color shows count of Quantity.

Gifts Purchased by Clients

Recipient Name	Gift Name	Number of Records	Price	Quantity	Count of Quantity
Edwards Lifesciences	Plants	2.0	162.0	13.0	<div><div></div><div>140</div></div>
	Gift Card	1.0	71.0	10.0	
	Food Basket	2.0	161.0	10.0	
	Engraved Metal Pens	1.0	94.0	8.0	
	Chocolates	1.0	99.0	8.0	
	Holiday Package	1.0	89.0	7.0	
	Beverages	1.0	77.0	4.0	
	Books	1.0	68.0	1.0	
Electronic Arts	Food Basket	1.0	88.0	10.0	<div><div></div><div>140</div></div>
	Cookies	1.0	60.0	8.0	
	Meal Coupons	1.0	95.0	5.0	
Emerson Electric Company	Engraved Metal Pens	3.0	199.0	21.0	
	Pastries	2.0	112.0	10.0	
	Food Basket	1.0	64.0	9.0	
	Chocolates	1.0	95.0	9.0	
	Breakfast	1.0	44.0	7.0	
	Baseball Tickets	1.0	61.0	6.0	
	Meal Coupons	1.0	62.0	4.0	
	Gift Card	1.0	81.0	4.0	
	Beverages	1.0	67.0	4.0	
	Wrist Watches	1.0	58.0	1.0	
	Plants	1.0	57.0	1.0	
	Lunch	1.0	74.0	1.0	
	Cookies	1.0	84.0	1.0	
Entergy Corp	Meal Coupons	1.0	93.0	8.0	<div><div></div><div>140</div></div>
	Food Basket	1.0	53.0	8.0	
	Pastries	1.0	54.0	7.0	
	Plants	1.0	53.0	6.0	
	Gift Card	1.0	74.0	6.0	
	Engraved Metal Pens	1.0	65.0	4.0	
Envision Healthcare	Pastries	2.0	140.0	15.0	<div><div></div><div>140</div></div>
	Chocolates	2.0	150.0	10.0	
	Breakfast	2.0	150.0	10.0	
	Meal Coupons	1.0	59.0	9.0	
	Cookies	1.0	99.0	7.0	
	Brownies	1.0	52.0	7.0	
	Books	1.0	79.0	7.0	
	Gift Card	1.0	59.0	6.0	
	Dinner	1.0	93.0	2.0	
	Beverages	1.0	75.0	2.0	
EOG Resources	Meal Coupons	3.0	188.0	14.0	<div><div></div><div>140</div></div>


Number of Records, Price and Quantity broken down by Recipient Name and Gift Name. Color shows count of Quantity.

Gifts Purchased by Clients

Recipient Name	Gift Name	Number of Records	Price	Quantity	Count of Quantity
EOG Resources	Brownies	2.0	102.0	13.0	<div><div></div><div>1</div><div>40</div></div>
	Holiday Package	1.0	64.0	8.0	
	Cookies	1.0	88.0	8.0	
	Pastries	1.0	51.0	7.0	
	Chocolates	1.0	86.0	2.0	
	Beverages	1.0	79.0	2.0	
	Dinner	1.0	57.0	1.0	
	Baseball Tickets	1.0	88.0	1.0	
EQT Corporation	Baseball Tickets	2.0	109.0	17.0	
	Gift Card	2.0	141.0	13.0	
	Beverages	1.0	72.0	6.0	
	Breakfast	1.0	96.0	5.0	
	Pastries	1.0	48.0	3.0	
	Lunch	1.0	44.0	3.0	
	Engraved Metal Pens	1.0	70.0	2.0	
Equifax Inc.	Plants	3.0	174.0	21.0	
	Pastries	2.0	109.0	19.0	
	Gift Card	3.0	224.0	14.0	
	Baseball Tickets	3.0	231.0	10.0	
	Cookies	1.0	60.0	8.0	
	Breakfast	1.0	51.0	7.0	
	Engraved Metal Pens	1.0	54.0	4.0	
Equinix	Plants	3.0	234.0	19.0	
	Pastries	1.0	85.0	9.0	
	Cookies	2.0	135.0	9.0	
	Wrist Watches	1.0	80.0	8.0	
	Food Basket	2.0	184.0	8.0	
	Brownies	1.0	99.0	7.0	
	Beverages	1.0	65.0	2.0	
Equity Residential	Plants	3.0	208.0	22.0	
	Food Basket	1.0	66.0	10.0	
	Brownies	1.0	78.0	7.0	
	Lunch	2.0	137.0	6.0	
	Breakfast	1.0	45.0	5.0	
	Engraved Metal Pens	1.0	69.0	4.0	
	Beverages	1.0	54.0	1.0	
Estee Lauder Cos.	Dinner	2.0	136.0	19.0	
	Brownies	2.0	110.0	10.0	
	Pastries	1.0	99.0	9.0	
	Cookies	1.0	52.0	9.0	
	Holiday Package	1.0	99.0	8.0	

Number of Records, Price and Quantity broken down by Recipient Name and Gift Name. Color shows count of Quantity.

Gifts Purchased by Clients

Recipient Name	Gift Name	Number of Records	Price	Quantity	Count of Quantity
Estee Lauder Cos.	Books	1.0	69.0	7.0	1  40
	Lunch	1.0	92.0	6.0	
	Chocolates	2.0	180.0	6.0	
	Baseball Tickets	2.0	134.0	6.0	
	Beverages	1.0	72.0	5.0	
	Engraved Metal Pens	1.0	81.0	1.0	
Everest Re Group Ltd.	Plants	1.0	92.0	10.0	
	Lunch	1.0	95.0	9.0	
	Pastries	1.0	72.0	8.0	
	Wrist Watches	1.0	65.0	5.0	
	Dinner	1.0	76.0	5.0	
	Engraved Metal Pens	1.0	83.0	3.0	
Eversource Energy	Baseball Tickets	2.0	134.0	14.0	
	Plants	1.0	98.0	10.0	
	Cookies	2.0	128.0	10.0	
	Chocolates	1.0	81.0	10.0	
	Meal Coupons	1.0	98.0	8.0	
	Pastries	3.0	222.0	6.0	
	Brownies	1.0	98.0	6.0	
	Breakfast	1.0	86.0	6.0	
	Beverages	1.0	50.0	5.0	
Exelon Corp	Beverages	2.0	120.0	15.0	
	Lunch	1.0	82.0	9.0	
	Books	1.0	80.0	9.0	
	Pastries	1.0	83.0	8.0	
	Meal Coupons	1.0	80.0	8.0	
	Food Basket	1.0	84.0	7.0	
	Plants	1.0	95.0	5.0	
	Breakfast	1.0	72.0	4.0	
	Cookies	1.0	56.0	3.0	
	Chocolates	2.0	106.0	3.0	
Expedia Inc.	Breakfast	3.0	240.0	18.0	
	Wrist Watches	1.0	93.0	9.0	
	Cookies	2.0	137.0	9.0	
	Books	1.0	90.0	9.0	
	Gift Card	1.0	79.0	7.0	
	Lunch	1.0	87.0	4.0	
	Meal Coupons	1.0	48.0	3.0	
	Brownies	1.0	55.0	3.0	
	Beverages	1.0	67.0	2.0	
Expeditors	Food Basket	2.0	143.0	13.0	

Number of Records, Price and Quantity broken down by Recipient Name and Gift Name. Color shows count of Quantity.

Gifts Purchased by Clients

Recipient Name	Gift Name	Number of Records	Price	Quantity	Count of Quantity
Expeditors International	Engraved Metal Pens	2.0	144.0	10.0	<div><div></div><div>1</div><div>40</div></div>
	Brownies	1.0	56.0	9.0	
	Cookies	1.0	64.0	8.0	
	Meal Coupons	2.0	126.0	7.0	
	Breakfast	2.0	128.0	7.0	
	Chocolates	1.0	62.0	6.0	
	Holiday Package	1.0	60.0	2.0	
	Baseball Tickets	1.0	44.0	2.0	
Express Scripts	Books	2.0	111.0	11.0	
	Meal Coupons	1.0	57.0	10.0	
	Pastries	1.0	53.0	9.0	
	Engraved Metal Pens	1.0	76.0	9.0	
	Lunch	1.0	53.0	8.0	
	Dinner	1.0	60.0	7.0	
	Plants	1.0	55.0	6.0	
	Baseball Tickets	2.0	134.0	6.0	
	Chocolates	1.0	59.0	5.0	
	Brownies	1.0	75.0	2.0	
	Beverages	1.0	63.0	2.0	
Extra Space Storage	Lunch	2.0	149.0	16.0	
	Pastries	2.0	145.0	13.0	
	Brownies	2.0	106.0	12.0	
	Chocolates	2.0	158.0	9.0	
	Meal Coupons	1.0	91.0	6.0	
	Plants	1.0	79.0	5.0	
	Books	1.0	92.0	3.0	
	Breakfast	1.0	80.0	2.0	
Exxon Mobil Corp	Wrist Watches	2.0	112.0	14.0	
	Plants	2.0	157.0	13.0	
	Dinner	2.0	114.0	13.0	
	Chocolates	2.0	125.0	12.0	
	Pastries	1.0	44.0	10.0	
	Brownies	2.0	119.0	10.0	
	Books	1.0	80.0	10.0	
	Gift Card	2.0	131.0	9.0	
	Breakfast	2.0	180.0	5.0	
	Baseball Tickets	1.0	49.0	4.0	
	Lunch	1.0	49.0	1.0	
F5 Networks	Wrist Watches	2.0	124.0	15.0	
	Cookies	2.0	154.0	12.0	
	Lunch	2.0	128.0	9.0	

Number of Records, Price and Quantity broken down by Recipient Name and Gift Name. Color shows count of Quantity.

Gifts Purchased by Clients

Recipient Name	Gift Name	Number of Records	Price	Quantity	Count of Quantity
F5 Networks	Plants	1.0	45.0	8.0	1  40
	Meal Coupons	3.0	206.0	7.0	
	Brownies	1.0	96.0	7.0	
	Breakfast	1.0	77.0	6.0	
	Chocolates	1.0	48.0	3.0	
	Baseball Tickets	1.0	46.0	2.0	
	Dinner	1.0	44.0	1.0	
Fastenal Co	Baseball Tickets	3.0	199.0	23.0	
	Brownies	1.0	90.0	9.0	
	Meal Coupons	1.0	71.0	8.0	
	Gift Card	1.0	95.0	4.0	
	Breakfast	2.0	168.0	4.0	
Federal Realty Investment Trust	Engraved Metal Pens	2.0	144.0	18.0	
	Brownies	3.0	186.0	14.0	
	Plants	2.0	161.0	12.0	
	Food Basket	2.0	135.0	12.0	
	Wrist Watches	1.0	79.0	10.0	
	Baseball Tickets	2.0	154.0	9.0	
	Cookies	1.0	81.0	7.0	
	Pastries	1.0	68.0	3.0	
	Books	1.0	44.0	3.0	
FedEx Corporation	Pastries	1.0	67.0	10.0	
	Holiday Package	1.0	52.0	9.0	
	Baseball Tickets	1.0	74.0	9.0	
	Brownies	2.0	121.0	7.0	
	Gift Card	1.0	87.0	4.0	
	Beverages	1.0	68.0	3.0	
	Plants	1.0	58.0	2.0	
	Engraved Metal Pens	1.0	79.0	2.0	
	Cookies	1.0	92.0	1.0	
Fidelity National Information Services	Brownies	3.0	226.0	24.0	
	Food Basket	1.0	68.0	10.0	
	Baseball Tickets	1.0	66.0	10.0	
	Chocolates	1.0	77.0	7.0	
	Dinner	2.0	138.0	6.0	
	Books	1.0	92.0	6.0	
	Cookies	1.0	63.0	3.0	
	Plants	1.0	44.0	2.0	
	Holiday Package	1.0	62.0	1.0	
Fifth Third Bancorp	Dinner	2.0	152.0	11.0	
	Brownies	1.0	60.0	9.0	

Number of Records, Price and Quantity broken down by Recipient Name and Gift Name. Color shows count of Quantity.

Gifts Purchased by Clients

Recipient Name	Gift Name	Number of Records	Price	Quantity	Count of Quantity
Fifth Third Bancorp	Gift Card	1.0	60.0	7.0	<div><div></div><div>1</div><div>40</div></div>
	Food Basket	1.0	64.0	6.0	
	Plants	1.0	55.0	4.0	
	Pastries	1.0	88.0	3.0	
	Breakfast	1.0	79.0	2.0	
FirstEnergy Corp	Pastries	1.0	70.0	10.0	
	Gift Card	1.0	50.0	10.0	
	Food Basket	1.0	76.0	10.0	
	Engraved Metal Pens	1.0	75.0	10.0	
	Beverages	3.0	142.0	10.0	
	Wrist Watches	1.0	85.0	8.0	
	Dinner	1.0	81.0	8.0	
	Books	2.0	175.0	7.0	
	Meal Coupons	1.0	97.0	3.0	
	Holiday Package	1.0	98.0	3.0	
	Breakfast	1.0	86.0	3.0	
	Cookies	1.0	57.0	2.0	
	Brownies	1.0	64.0	2.0	
Fiserv Inc	Beverages	3.0	208.0	17.0	
	Wrist Watches	2.0	133.0	11.0	
	Holiday Package	1.0	81.0	10.0	
	Books	1.0	98.0	10.0	
	Baseball Tickets	1.0	72.0	10.0	
	Brownies	1.0	66.0	9.0	
	Breakfast	1.0	65.0	8.0	
	Chocolates	1.0	53.0	7.0	
	Cookies	1.0	94.0	4.0	
	Gift Card	1.0	73.0	2.0	
	Lunch	1.0	72.0	1.0	
FLIR Systems	Brownies	3.0	244.0	21.0	
	Breakfast	2.0	167.0	15.0	
	Plants	2.0	180.0	11.0	
	Lunch	2.0	168.0	11.0	
	Food Basket	2.0	141.0	10.0	
	Holiday Package	1.0	45.0	8.0	
	Chocolates	2.0	166.0	8.0	
	Pastries	1.0	55.0	4.0	
	Beverages	1.0	54.0	3.0	
	Engraved Metal Pens	1.0	57.0	2.0	
	Dinner	1.0	90.0	1.0	
	Books	1.0	58.0	1.0	


Number of Records, Price and Quantity broken down by Recipient Name and Gift Name. Color shows count of Quantity.

Gifts Purchased by Clients

Recipient Name	Gift Name	Number of Records	Price	Quantity	Count of Quantity
Flowserve Corporation	Books	2.0	136.0	17.0	<div><div></div><div>1</div><div>40</div></div>
	Meal Coupons	2.0	160.0	14.0	
	Wrist Watches	1.0	69.0	9.0	
	Gift Card	1.0	70.0	9.0	
	Dinner	2.0	178.0	9.0	
	Breakfast	1.0	91.0	9.0	
	Food Basket	2.0	151.0	5.0	
	Brownies	1.0	51.0	5.0	
	Chocolates	1.0	53.0	1.0	
Fluor Corp	Pastries	2.0	150.0	13.0	
	Chocolates	2.0	136.0	10.0	
	Wrist Watches	1.0	45.0	9.0	
	Lunch	1.0	94.0	8.0	
	Food Basket	1.0	97.0	7.0	
	Dinner	1.0	83.0	2.0	
	Breakfast	1.0	77.0	2.0	
	Baseball Tickets	1.0	86.0	2.0	
FMC Corporation	Food Basket	1.0	55.0	9.0	
	Holiday Package	1.0	90.0	8.0	
	Brownies	1.0	94.0	8.0	
	Cookies	1.0	77.0	7.0	
	Wrist Watches	1.0	88.0	5.0	
	Plants	1.0	91.0	5.0	
	Dinner	1.0	62.0	5.0	
Foot Locker Inc	Meal Coupons	2.0	154.0	16.0	
	Brownies	1.0	91.0	9.0	
	Engraved Metal Pens	1.0	90.0	5.0	
	Breakfast	1.0	67.0	5.0	
	Dinner	2.0	127.0	3.0	
	Gift Card	1.0	83.0	2.0	
	Chocolates	1.0	84.0	2.0	
	Cookies	1.0	85.0	1.0	
Ford Motor	Dinner	2.0	145.0	14.0	
	Pastries	1.0	62.0	10.0	
	Gift Card	1.0	52.0	10.0	
	Meal Coupons	1.0	61.0	9.0	
	Holiday Package	1.0	99.0	9.0	
	Engraved Metal Pens	1.0	99.0	8.0	
	Brownies	1.0	69.0	6.0	
	Wrist Watches	1.0	81.0	5.0	
	Food Basket	1.0	94.0	5.0	


Number of Records, Price and Quantity broken down by Recipient Name and Gift Name. Color shows count of Quantity.

Gifts Purchased by Clients

Recipient Name	Gift Name	Number of Records	Price	Quantity	Count of Quantity
Ford Motor	Lunch	1.0	73.0	1.0	1 
	Baseball Tickets	1.0	56.0	1.0	
Fortive Corp	Gift Card	1.0	51.0	10.0	
	Cookies	1.0	89.0	10.0	
	Meal Coupons	1.0	79.0	9.0	
	Books	1.0	46.0	8.0	
	Beverages	1.0	66.0	7.0	
	Engraved Metal Pens	1.0	94.0	6.0	
	Breakfast	1.0	61.0	4.0	
	Holiday Package	1.0	79.0	3.0	
	Baseball Tickets	1.0	76.0	1.0	
Fortune Brands Home & Security	Plants	4.0	245.0	35.0	
	Lunch	2.0	115.0	15.0	
	Chocolates	2.0	173.0	14.0	
	Meal Coupons	2.0	138.0	9.0	
	Beverages	1.0	68.0	8.0	
	Cookies	1.0	70.0	7.0	
Franklin Resources	Books	3.0	226.0	24.0	
	Breakfast	2.0	147.0	17.0	
	Pastries	2.0	149.0	13.0	
	Meal Coupons	2.0	125.0	12.0	
	Wrist Watches	1.0	77.0	10.0	
	Engraved Metal Pens	1.0	90.0	8.0	
	Baseball Tickets	2.0	123.0	8.0	
	Brownies	1.0	63.0	7.0	
	Cookies	1.0	77.0	5.0	
	Dinner	1.0	51.0	4.0	
	Beverages	1.0	89.0	4.0	
Freeport-McMoRan Inc.	Beverages	2.0	156.0	11.0	
	Meal Coupons	1.0	53.0	10.0	
	Engraved Metal Pens	1.0	61.0	10.0	
	Pastries	1.0	67.0	9.0	
	Chocolates	1.0	90.0	9.0	
	Brownies	1.0	94.0	9.0	
	Plants	1.0	73.0	6.0	
	Lunch	2.0	166.0	6.0	
	Food Basket	1.0	74.0	5.0	
	Holiday Package	1.0	56.0	4.0	
Gap Inc.	Chocolates	3.0	241.0	13.0	
	Meal Coupons	1.0	86.0	10.0	
	Wrist Watches	1.0	62.0	8.0	

Number of Records, Price and Quantity broken down by Recipient Name and Gift Name. Color shows count of Quantity.

Gifts Purchased by Clients

Recipient Name	Gift Name	Number of Records	Price	Quantity	Count of Quantity
Gap Inc.	Breakfast	1.0	97.0	4.0	1  40
	Books	1.0	67.0	4.0	
Garmin Ltd.	Brownies	2.0	159.0	17.0	
	Baseball Tickets	1.0	68.0	10.0	
	Gift Card	1.0	47.0	9.0	
	Dinner	1.0	72.0	8.0	
	Breakfast	1.0	47.0	8.0	
	Engraved Metal Pens	2.0	167.0	4.0	
	Pastries	1.0	87.0	3.0	
	Beverages	1.0	64.0	2.0	
	Meal Coupons	1.0	69.0	1.0	
Gartner Inc	Baseball Tickets	4.0	220.0	14.0	
	Meal Coupons	2.0	169.0	13.0	
	Pastries	1.0	67.0	10.0	
	Beverages	1.0	78.0	8.0	
	Plants	2.0	171.0	2.0	
General Dynamics	Beverages	2.0	150.0	10.0	
	Plants	1.0	68.0	9.0	
	Breakfast	1.0	47.0	7.0	
	Gift Card	2.0	120.0	6.0	
	Engraved Metal Pens	1.0	55.0	5.0	
	Books	1.0	99.0	5.0	
	Food Basket	1.0	95.0	4.0	
	Lunch	1.0	92.0	1.0	
General Electric	Pastries	2.0	129.0	15.0	
	Dinner	2.0	137.0	15.0	
	Chocolates	2.0	141.0	12.0	
	Books	1.0	48.0	10.0	
	Meal Coupons	1.0	95.0	9.0	
	Baseball Tickets	1.0	77.0	8.0	
	Gift Card	2.0	165.0	7.0	
	Engraved Metal Pens	1.0	79.0	5.0	
	Beverages	1.0	88.0	5.0	
	Wrist Watches	1.0	98.0	2.0	
	Cookies	1.0	64.0	1.0	
General Growth Properties Inc.	Cookies	2.0	150.0	15.0	
	Plants	2.0	147.0	14.0	
	Beverages	1.0	93.0	10.0	
	Dinner	2.0	118.0	8.0	
	Food Basket	1.0	85.0	5.0	
	Holiday Package	1.0	61.0	3.0	

Number of Records, Price and Quantity broken down by Recipient Name and Gift Name. Color shows count of Quantity.

Gifts Purchased by Clients

Recipient Name	Gift Name	Number of Records	Price	Quantity	Count of Quantity
General Growth Properties Inc.	Breakfast	1.0	61.0	3.0	<div><div></div><div>1</div><div>40</div></div>
	Lunch	1.0	56.0	2.0	
	Brownies	1.0	70.0	2.0	
	Wrist Watches	1.0	84.0	1.0	
General Mills	Holiday Package	4.0	302.0	15.0	
	Food Basket	1.0	98.0	9.0	
	Lunch	1.0	83.0	7.0	
	Meal Coupons	1.0	66.0	5.0	
	Chocolates	1.0	79.0	4.0	
	Brownies	1.0	97.0	4.0	
	Breakfast	2.0	156.0	4.0	
	Books	1.0	50.0	1.0	
General Motors	Food Basket	2.0	134.0	15.0	
	Cookies	2.0	153.0	12.0	
	Chocolates	1.0	46.0	10.0	
	Breakfast	1.0	94.0	7.0	
	Wrist Watches	1.0	59.0	6.0	
	Pastries	1.0	74.0	6.0	
	Brownies	1.0	93.0	5.0	
	Beverages	1.0	88.0	3.0	
	Lunch	1.0	60.0	2.0	
	Gift Card	1.0	93.0	1.0	
Genuine Parts	Beverages	5.0	365.0	36.0	
	Pastries	2.0	155.0	13.0	
	Engraved Metal Pens	3.0	274.0	13.0	
	Dinner	2.0	157.0	10.0	
	Brownies	1.0	76.0	10.0	
	Holiday Package	1.0	74.0	6.0	
	Food Basket	1.0	79.0	5.0	
	Wrist Watches	1.0	61.0	4.0	
	Cookies	1.0	93.0	4.0	
	Lunch	2.0	99.0	3.0	
	Gift Card	1.0	76.0	2.0	
Gilead Sciences	Breakfast	2.0	141.0	11.0	
	Pastries	1.0	44.0	10.0	
	Baseball Tickets	1.0	91.0	10.0	
	Beverages	1.0	79.0	7.0	
	Gift Card	1.0	92.0	5.0	
	Meal Coupons	1.0	83.0	2.0	
	Food Basket	1.0	71.0	2.0	
	Brownies	1.0	80.0	1.0	

Number of Records, Price and Quantity broken down by Recipient Name and Gift Name. Color shows count of Quantity.

Gifts Purchased by Clients

Recipient Name	Gift Name	Number of Records	Price	Quantity	Count of Quantity
Global Payments Inc.	Meal Coupons	2.0	150.0	10.0	1  40
	Breakfast	2.0	133.0	10.0	
	Chocolates	1.0	56.0	9.0	
	Beverages	1.0	71.0	8.0	
	Holiday Package	1.0	92.0	7.0	
	Plants	1.0	95.0	5.0	
	Books	1.0	91.0	5.0	
Goldman Sachs Group	Meal Coupons	2.0	162.0	13.0	
	Plants	2.0	100.0	7.0	
	Pastries	2.0	138.0	5.0	
	Dinner	1.0	73.0	5.0	
	Brownies	1.0	77.0	2.0	
	Wrist Watches	1.0	70.0	1.0	
	Beverages	1.0	58.0	1.0	
Goodyear Tire & Rubber	Pastries	3.0	219.0	19.0	
	Lunch	2.0	185.0	16.0	
	Meal Coupons	1.0	86.0	9.0	
	Food Basket	1.0	68.0	9.0	
	Dinner	1.0	95.0	9.0	
	Holiday Package	1.0	50.0	4.0	
	Chocolates	1.0	76.0	3.0	
	Brownies	1.0	48.0	3.0	
	Engraved Metal Pens	1.0	59.0	2.0	
	Breakfast	1.0	87.0	2.0	
	Books	1.0	93.0	2.0	
	Plants	1.0	69.0	1.0	
Grainger (W.W.) Inc.	Pastries	3.0	211.0	23.0	
	Wrist Watches	2.0	139.0	17.0	
	Cookies	2.0	176.0	17.0	
	Chocolates	1.0	80.0	7.0	
	Gift Card	1.0	64.0	6.0	
	Beverages	1.0	95.0	5.0	
	Dinner	1.0	94.0	4.0	
Halliburton Co.	Books	1.0	44.0	8.0	
	Meal Coupons	2.0	182.0	7.0	
	Dinner	1.0	96.0	7.0	
	Wrist Watches	1.0	99.0	6.0	
	Gift Card	1.0	80.0	6.0	
	Lunch	1.0	92.0	5.0	
	Holiday Package	1.0	65.0	5.0	
	Cookies	1.0	78.0	5.0	

Number of Records, Price and Quantity broken down by Recipient Name and Gift Name. Color shows count of Quantity.

Gifts Purchased by Clients

Recipient Name	Gift Name	Number of Records	Price	Quantity	Count of Quantity
Halliburton Co.	Plants	1.0	57.0	4.0	1  40
	Chocolates	1.0	45.0	4.0	
	Pastries	1.0	79.0	2.0	
Hanesbrands Inc	Wrist Watches	2.0	163.0	11.0	
	Meal Coupons	1.0	66.0	6.0	
	Plants	1.0	90.0	4.0	
	Engraved Metal Pens	1.0	66.0	2.0	
	Cookies	1.0	68.0	2.0	
Harley-Davidson	Plants	1.0	44.0	10.0	
	Food Basket	2.0	161.0	9.0	
	Chocolates	1.0	47.0	8.0	
	Engraved Metal Pens	1.0	90.0	7.0	
	Cookies	1.0	84.0	7.0	
	Holiday Package	1.0	55.0	6.0	
	Lunch	1.0	95.0	2.0	
	Books	1.0	68.0	1.0	
Harris Corporation	Meal Coupons	2.0	152.0	9.0	
	Beverages	1.0	87.0	9.0	
	Lunch	1.0	85.0	8.0	
	Dinner	2.0	124.0	7.0	
	Wrist Watches	1.0	66.0	4.0	
	Holiday Package	1.0	52.0	3.0	
	Books	1.0	65.0	3.0	
	Plants	1.0	70.0	1.0	
Hartford Financial Svc.Gp.	Holiday Package	1.0	51.0	9.0	
	Engraved Metal Pens	1.0	64.0	9.0	
	Gift Card	2.0	146.0	8.0	
	Books	1.0	79.0	7.0	
	Chocolates	1.0	48.0	6.0	
	Dinner	1.0	95.0	5.0	
	Baseball Tickets	1.0	60.0	5.0	
	Wrist Watches	1.0	45.0	1.0	
Hasbro Inc.	Plants	3.0	169.0	26.0	
	Breakfast	3.0	244.0	20.0	
	Meal Coupons	2.0	134.0	18.0	
	Engraved Metal Pens	1.0	52.0	10.0	
	Food Basket	2.0	152.0	8.0	
	Brownies	1.0	73.0	7.0	
	Beverages	1.0	62.0	5.0	
	Dinner	1.0	79.0	3.0	
	Holiday Package	1.0	96.0	2.0	

Number of Records, Price and Quantity broken down by Recipient Name and Gift Name. Color shows count of Quantity.

Gifts Purchased by Clients

Recipient Name	Gift Name	Number of Records	Price	Quantity	Count of Quantity
Hasbro Inc.	Pastries	1.0	97.0	1.0	<div><div></div><div>1</div><div>40</div></div>
	Books	1.0	82.0	1.0	
HCA Holdings	Engraved Metal Pens	3.0	249.0	24.0	
	Gift Card	2.0	99.0	15.0	
	Meal Coupons	2.0	119.0	8.0	
	Wrist Watches	1.0	96.0	7.0	
	Cookies	1.0	70.0	5.0	
	Beverages	1.0	94.0	5.0	
	Baseball Tickets	1.0	54.0	5.0	
	Dinner	1.0	92.0	4.0	
	Breakfast	1.0	78.0	2.0	
	Food Basket	1.0	67.0	1.0	
HCP Inc.	Pastries	2.0	167.0	11.0	
	Gift Card	2.0	149.0	10.0	
	Engraved Metal Pens	1.0	56.0	10.0	
	Wrist Watches	1.0	82.0	9.0	
	Chocolates	1.0	49.0	6.0	
	Books	1.0	79.0	6.0	
	Plants	1.0	69.0	3.0	
	Meal Coupons	1.0	75.0	3.0	
	Baseball Tickets	1.0	85.0	2.0	
Helmerich & Payne	Pastries	2.0	133.0	16.0	
	Holiday Package	2.0	167.0	15.0	
	Brownies	1.0	74.0	8.0	
	Chocolates	1.0	89.0	7.0	
	Cookies	1.0	84.0	6.0	
	Lunch	1.0	86.0	2.0	
	Dinner	1.0	55.0	2.0	
	Baseball Tickets	1.0	76.0	2.0	
	Beverages	1.0	97.0	1.0	
Henry Schein	Breakfast	3.0	186.0	18.0	
	Beverages	1.0	52.0	10.0	
	Holiday Package	1.0	84.0	9.0	
	Brownies	1.0	90.0	6.0	
	Pastries	1.0	92.0	5.0	
	Wrist Watches	1.0	52.0	4.0	
	Cookies	1.0	79.0	4.0	
	Books	1.0	81.0	3.0	
	Meal Coupons	1.0	96.0	2.0	
	Lunch	1.0	98.0	1.0	
Hess Corporation	Books	3.0	226.0	20.0	

Number of Records, Price and Quantity broken down by Recipient Name and Gift Name. Color shows count of Quantity.

Gifts Purchased by Clients

Recipient Name	Gift Name	Number of Records	Price	Quantity	Count of Quantity
Hess Corporation	Cookies	1.0	56.0	10.0	<div><div></div><div>1</div><div>40</div></div>
	Beverages	1.0	44.0	10.0	
	Wrist Watches	2.0	112.0	9.0	
	Pastries	1.0	53.0	8.0	
	Plants	1.0	79.0	7.0	
	Holiday Package	1.0	56.0	7.0	
	Gift Card	1.0	87.0	7.0	
	Brownies	1.0	59.0	6.0	
	Lunch	1.0	51.0	4.0	
	Breakfast	1.0	81.0	1.0	
Hewlett Packard Enterprise	Books	3.0	227.0	20.0	<div><div></div><div>1</div><div>40</div></div>
	Brownies	1.0	85.0	9.0	
	Chocolates	1.0	61.0	7.0	
	Dinner	1.0	93.0	6.0	
	Plants	1.0	61.0	4.0	
	Baseball Tickets	2.0	118.0	4.0	
	Wrist Watches	1.0	68.0	2.0	
Hilton Worldwide Holdings Inc	Dinner	3.0	229.0	19.0	
	Brownies	2.0	144.0	12.0	
	Plants	1.0	97.0	10.0	
	Lunch	1.0	78.0	10.0	
	Breakfast	1.0	85.0	6.0	
	Cookies	1.0	77.0	4.0	
	Gift Card	1.0	55.0	2.0	
Hologic	Lunch	2.0	152.0	15.0	
	Books	1.0	46.0	9.0	
	Wrist Watches	1.0	83.0	7.0	
	Cookies	1.0	75.0	7.0	
	Breakfast	2.0	151.0	6.0	
	Food Basket	1.0	44.0	5.0	
	Brownies	1.0	51.0	3.0	
	Plants	1.0	62.0	2.0	
	Meal Coupons	1.0	47.0	2.0	
Home Depot	Meal Coupons	2.0	120.0	19.0	<div><div></div><div>1</div><div>40</div></div>
	Dinner	1.0	95.0	8.0	
	Wrist Watches	1.0	73.0	7.0	
	Books	1.0	73.0	7.0	
	Beverages	1.0	53.0	4.0	
	Food Basket	1.0	91.0	3.0	
	Engraved Metal Pens	1.0	66.0	2.0	
Honeywell Int’l Inc.	Books	1.0	61.0	10.0	

Number of Records, Price and Quantity broken down by Recipient Name and Gift Name. Color shows count of Quantity.

Gifts Purchased by Clients

Recipient Name	Gift Name	Number of Records	Price	Quantity	Count of Quantity
Honeywell Int’l Inc.	Cookies	1.0	89.0	8.0	<div><div></div><div>1</div><div>40</div></div>
	Brownies	1.0	52.0	6.0	
	Breakfast	1.0	68.0	4.0	
	Gift Card	1.0	65.0	3.0	
	Dinner	1.0	67.0	2.0	
Hormel Foods Corp	Gift Card	2.0	107.0	17.0	<div><div></div><div>1</div><div>40</div></div>
	Pastries	2.0	166.0	9.0	
	Books	3.0	202.0	9.0	
	Wrist Watches	1.0	76.0	6.0	
	Brownies	1.0	57.0	6.0	
	Meal Coupons	1.0	65.0	3.0	
	Cookies	1.0	47.0	3.0	
	Food Basket	1.0	75.0	1.0	
Host Hotels & Resorts	Plants	2.0	153.0	9.0	
	Food Basket	1.0	82.0	8.0	
	Lunch	2.0	103.0	7.0	
	Holiday Package	2.0	171.0	6.0	
	Brownies	1.0	58.0	5.0	
	Baseball Tickets	1.0	71.0	3.0	
HP Inc.	Baseball Tickets	2.0	103.0	16.0	
	Engraved Metal Pens	2.0	150.0	12.0	
	Lunch	2.0	129.0	10.0	
	Books	1.0	49.0	10.0	
	Cookies	1.0	78.0	9.0	
	Breakfast	1.0	60.0	9.0	
	Food Basket	1.0	72.0	8.0	
	Plants	1.0	79.0	6.0	
	Brownies	1.0	53.0	5.0	
	Gift Card	1.0	79.0	4.0	
Humana Inc.	Cookies	3.0	215.0	11.0	
	Engraved Metal Pens	1.0	75.0	9.0	
	Breakfast	2.0	129.0	9.0	
	Gift Card	1.0	60.0	7.0	
	Brownies	1.0	61.0	7.0	
	Dinner	2.0	109.0	6.0	
	Holiday Package	2.0	175.0	4.0	
	Wrist Watches	1.0	97.0	3.0	
	Baseball Tickets	1.0	92.0	3.0	
	Pastries	1.0	52.0	2.0	
	Food Basket	1.0	79.0	2.0	
Huntington	Gift Card	3.0	202.0	24.0	

Number of Records, Price and Quantity broken down by Recipient Name and Gift Name. Color shows count of Quantity.

Gifts Purchased by Clients

Recipient Name	Gift Name	Number of Records	Price	Quantity	Count of Quantity
Huntington Bancshares	Brownies	2.0	155.0	10.0	<div><div></div><div>1</div><div>40</div></div>
	Baseball Tickets	1.0	68.0	10.0	
	Books	1.0	93.0	8.0	
	Chocolates	1.0	76.0	6.0	
	Holiday Package	1.0	56.0	5.0	
	Plants	1.0	63.0	4.0	
	Food Basket	1.0	68.0	4.0	
	Beverages	1.0	76.0	3.0	
	Wrist Watches	1.0	58.0	1.0	
Huntington Ingalls Industries	Dinner	2.0	133.0	14.0	
	Books	2.0	153.0	11.0	
	Gift Card	1.0	95.0	9.0	
	Wrist Watches	1.0	62.0	8.0	
	Pastries	1.0	77.0	8.0	
	Meal Coupons	2.0	138.0	7.0	
	Food Basket	1.0	87.0	7.0	
	Baseball Tickets	1.0	58.0	1.0	
IDEXX Laboratories	Dinner	3.0	211.0	15.0	
	Food Basket	1.0	78.0	10.0	
	Chocolates	2.0	163.0	10.0	
	Breakfast	1.0	60.0	9.0	
	Books	1.0	77.0	9.0	
	Brownies	1.0	63.0	8.0	
	Gift Card	2.0	156.0	7.0	
	Baseball Tickets	1.0	73.0	5.0	
	Pastries	1.0	69.0	4.0	
IHS Markit Ltd.	Breakfast	2.0	130.0	17.0	
	Books	2.0	156.0	14.0	
	Baseball Tickets	2.0	133.0	14.0	
	Engraved Metal Pens	1.0	62.0	10.0	
	Wrist Watches	1.0	85.0	8.0	
	Gift Card	1.0	76.0	8.0	
	Food Basket	1.0	80.0	5.0	
	Pastries	1.0	73.0	3.0	
	Dinner	1.0	49.0	3.0	
	Chocolates	1.0	61.0	1.0	
Illinois Tool Works	Plants	3.0	160.0	25.0	
	Brownies	2.0	178.0	16.0	
	Dinner	1.0	91.0	10.0	
	Chocolates	1.0	92.0	10.0	
	Breakfast	1.0	73.0	9.0	




Number of Records, Price and Quantity broken down by Recipient Name and Gift Name. Color shows count of Quantity.

Gifts Purchased by Clients

Recipient Name	Gift Name	Number of Records	Price	Quantity	Count of Quantity
Illinois Tool Works	Gift Card	1.0	48.0	8.0	1  40
	Holiday Package	1.0	51.0	6.0	
	Books	1.0	44.0	3.0	
	Cookies	2.0	164.0	2.0	
	Beverages	1.0	54.0	1.0	
Illumina Inc	Engraved Metal Pens	1.0	80.0	9.0	
	Meal Coupons	2.0	118.0	7.0	
	Cookies	1.0	50.0	7.0	
	Holiday Package	1.0	96.0	6.0	
	Books	2.0	183.0	5.0	
	Pastries	2.0	171.0	4.0	
	Dinner	1.0	58.0	3.0	
	Wrist Watches	1.0	59.0	2.0	
	Breakfast	1.0	72.0	2.0	
	Lunch	1.0	97.0	1.0	
	Brownies	1.0	65.0	1.0	
Incyte	Plants	5.0	349.0	34.0	
	Books	3.0	244.0	21.0	
	Gift Card	3.0	242.0	18.0	
	Meal Coupons	2.0	144.0	11.0	
	Engraved Metal Pens	1.0	47.0	10.0	
	Holiday Package	1.0	55.0	9.0	
	Cookies	1.0	64.0	2.0	
	Brownies	1.0	91.0	1.0	
Ingersoll-Rand PLC	Engraved Metal Pens	3.0	238.0	22.0	
	Breakfast	2.0	151.0	15.0	
	Pastries	2.0	90.0	10.0	
	Gift Card	1.0	59.0	6.0	
	Brownies	1.0	73.0	6.0	
	Baseball Tickets	1.0	88.0	5.0	
	Dinner	1.0	44.0	4.0	
	Cookies	1.0	58.0	3.0	
	Holiday Package	1.0	49.0	2.0	
	Books	1.0	49.0	2.0	
Intel Corp	Food Basket	2.0	104.0	16.0	
	Gift Card	3.0	226.0	14.0	
	Baseball Tickets	2.0	100.0	13.0	
	Chocolates	2.0	150.0	12.0	
	Lunch	2.0	163.0	10.0	
	Holiday Package	1.0	96.0	10.0	
	Plants	1.0	59.0	9.0	


Number of Records, Price and Quantity broken down by Recipient Name and Gift Name. Color shows count of Quantity.

Gifts Purchased by Clients

Recipient Name	Gift Name	Number of Records	Price	Quantity	Count of Quantity
Intel Corp	Pastries	1.0	69.0	6.0	1  40
	Breakfast	1.0	83.0	4.0	
	Wrist Watches	1.0	87.0	3.0	
	Brownies	1.0	98.0	3.0	
	Beverages	1.0	80.0	2.0	
	Books	1.0	76.0	1.0	
Intercontinental Exchange	Pastries	1.0	74.0	6.0	1  40
	Cookies	1.0	45.0	5.0	
	Breakfast	1.0	66.0	5.0	
	Lunch	1.0	50.0	4.0	
	Beverages	1.0	69.0	4.0	
	Wrist Watches	1.0	60.0	3.0	
	Dinner	1.0	98.0	2.0	
International Business Machines	Books	2.0	174.0	19.0	
	Brownies	2.0	160.0	18.0	
	Chocolates	2.0	151.0	14.0	
	Beverages	2.0	114.0	13.0	
	Meal Coupons	2.0	135.0	9.0	
	Cookies	1.0	95.0	8.0	
	Baseball Tickets	1.0	71.0	6.0	
	Engraved Metal Pens	1.0	48.0	4.0	
	Dinner	1.0	65.0	3.0	
International Paper	Chocolates	2.0	150.0	13.0	
	Meal Coupons	2.0	176.0	12.0	
	Dinner	2.0	180.0	8.0	
	Plants	2.0	122.0	7.0	
	Cookies	1.0	83.0	6.0	
	Beverages	1.0	73.0	6.0	
	Brownies	2.0	173.0	5.0	
	Breakfast	1.0	86.0	2.0	
Interpublic Group	Gift Card	3.0	257.0	16.0	1  40
	Engraved Metal Pens	2.0	169.0	11.0	
	Cookies	1.0	46.0	10.0	
	Meal Coupons	1.0	47.0	7.0	
	Plants	1.0	92.0	6.0	
	Holiday Package	1.0	59.0	5.0	
	Brownies	1.0	56.0	5.0	
	Lunch	1.0	61.0	1.0	
	Baseball Tickets	1.0	75.0	1.0	
Intl Flavors & Fragrances	Meal Coupons	3.0	237.0	21.0	
	Gift Card	2.0	125.0	13.0	

Number of Records, Price and Quantity broken down by Recipient Name and Gift Name. Color shows count of Quantity.

Gifts Purchased by Clients

Recipient Name	Gift Name	Number of Records	Price	Quantity	Count of Quantity
Intl Flavors & Fragrances	Lunch	2.0	102.0	11.0	1  40
	Wrist Watches	1.0	77.0	3.0	
	Chocolates	1.0	63.0	1.0	
Intuit Inc.	Meal Coupons	4.0	352.0	25.0	
	Books	2.0	153.0	19.0	
	Beverages	1.0	54.0	9.0	
	Pastries	1.0	50.0	6.0	
	Holiday Package	1.0	72.0	6.0	
	Lunch	1.0	91.0	5.0	
	Cookies	1.0	63.0	5.0	
	Dinner	1.0	93.0	1.0	
Intuitive Surgical Inc.	Baseball Tickets	2.0	147.0	13.0	
	Wrist Watches	2.0	157.0	10.0	
	Brownies	1.0	72.0	10.0	
	Lunch	1.0	84.0	9.0	
	Gift Card	1.0	67.0	9.0	
	Cookies	1.0	90.0	9.0	
	Breakfast	1.0	90.0	6.0	
	Dinner	1.0	69.0	5.0	
	Chocolates	1.0	73.0	5.0	
Invesco Ltd.	Pastries	2.0	122.0	18.0	
	Holiday Package	3.0	231.0	17.0	
	Engraved Metal Pens	2.0	160.0	10.0	
	Chocolates	1.0	46.0	9.0	
	Books	1.0	45.0	8.0	
	Gift Card	2.0	103.0	6.0	
	Plants	1.0	55.0	5.0	
	Breakfast	2.0	124.0	5.0	
	Dinner	2.0	173.0	4.0	
	Beverages	1.0	80.0	4.0	
	Wrist Watches	1.0	84.0	2.0	
	Food Basket	1.0	86.0	1.0	
IPG Photonics Corp	Holiday Package	1.0	55.0	10.0	
	Wrist Watches	2.0	170.0	9.0	
	Pastries	1.0	64.0	9.0	
	Baseball Tickets	2.0	144.0	8.0	
	Cookies	1.0	71.0	2.0	
IQVIA Holdings Inc.	Cookies	4.0	259.0	28.0	
	Plants	3.0	182.0	19.0	
	Holiday Package	1.0	49.0	10.0	
	Beverages	1.0	75.0	9.0	

Number of Records, Price and Quantity broken down by Recipient Name and Gift Name. Color shows count of Quantity.

Gifts Purchased by Clients

Recipient Name	Gift Name	Number of Records	Price	Quantity	Count of Quantity
IQVIA Holdings Inc.	Chocolates	1.0	49.0	7.0	1  40
	Pastries	1.0	79.0	5.0	
	Meal Coupons	1.0	96.0	5.0	
	Baseball Tickets	1.0	56.0	4.0	
	Lunch	1.0	82.0	1.0	
Iron Mountain Incorporated	Lunch	3.0	193.0	17.0	
	Brownies	2.0	122.0	7.0	
	Books	1.0	96.0	7.0	
	Holiday Package	1.0	56.0	5.0	
	Pastries	1.0	71.0	2.0	
	Beverages	1.0	97.0	2.0	
J. B. Hunt Transport Services	Engraved Metal Pens	2.0	153.0	17.0	
	Holiday Package	2.0	145.0	12.0	
	Lunch	2.0	146.0	11.0	
	Plants	1.0	84.0	10.0	
	Baseball Tickets	2.0	166.0	10.0	
	Brownies	1.0	91.0	7.0	
	Food Basket	1.0	68.0	6.0	
	Cookies	1.0	81.0	6.0	
	Books	1.0	55.0	5.0	
	Wrist Watches	1.0	44.0	4.0	
	Gift Card	1.0	48.0	4.0	
	Pastries	1.0	92.0	3.0	
	Breakfast	1.0	61.0	3.0	
Jacobs Engineering Group	Lunch	2.0	156.0	13.0	
	Food Basket	2.0	160.0	8.0	
	Gift Card	1.0	79.0	7.0	
	Cookies	1.0	60.0	5.0	
	Brownies	2.0	172.0	3.0	
	Meal Coupons	1.0	57.0	1.0	
	Chocolates	1.0	97.0	1.0	
JM Smucker	Baseball Tickets	3.0	201.0	17.0	
	Wrist Watches	1.0	75.0	9.0	
	Lunch	1.0	72.0	8.0	
	Plants	1.0	44.0	6.0	
	Cookies	1.0	84.0	6.0	
	Meal Coupons	1.0	76.0	3.0	
	Breakfast	2.0	134.0	3.0	
Johnson & Johnson	Food Basket	2.0	145.0	15.0	
	Plants	1.0	85.0	9.0	
	Engraved Metal Pens	2.0	135.0	9.0	

Number of Records, Price and Quantity broken down by Recipient Name and Gift Name. Color shows count of Quantity.

Gifts Purchased by Clients

Recipient Name	Gift Name	Number of Records	Price	Quantity	Count of Quantity
Johnson & Johnson	Holiday Package	1.0	49.0	8.0	<div><div></div><div>1</div><div>40</div></div>
	Dinner	1.0	67.0	6.0	
	Brownies	1.0	68.0	5.0	
	Beverages	1.0	84.0	4.0	
	Meal Coupons	1.0	49.0	3.0	
	Books	1.0	90.0	2.0	
	Lunch	1.0	47.0	1.0	
Johnson Controls International	Gift Card	2.0	136.0	10.0	<div><div></div><div>1</div><div>40</div></div>
	Books	1.0	77.0	9.0	
	Beverages	1.0	55.0	8.0	
	Pastries	1.0	93.0	6.0	
	Engraved Metal Pens	1.0	99.0	4.0	
	Breakfast	1.0	57.0	3.0	
JPMorgan Chase & Co.	Pastries	3.0	163.0	15.0	
	Cookies	1.0	46.0	6.0	
	Plants	1.0	73.0	4.0	
	Holiday Package	1.0	55.0	2.0	
Juniper Networks	Gift Card	3.0	176.0	14.0	
	Plants	2.0	154.0	13.0	
	Food Basket	2.0	144.0	11.0	
	Engraved Metal Pens	1.0	82.0	9.0	
	Brownies	1.0	44.0	8.0	
	Dinner	1.0	66.0	7.0	
	Beverages	1.0	77.0	4.0	
	Holiday Package	1.0	75.0	2.0	
	Breakfast	1.0	52.0	2.0	
Kansas City Southern	Wrist Watches	2.0	162.0	11.0	
	Brownies	2.0	131.0	9.0	
	Dinner	1.0	99.0	8.0	
	Meal Coupons	1.0	64.0	5.0	
	Food Basket	1.0	63.0	5.0	
	Books	2.0	156.0	5.0	
	Chocolates	1.0	80.0	3.0	
	Gift Card	1.0	58.0	2.0	
	Beverages	1.0	97.0	2.0	
	Engraved Metal Pens	1.0	71.0	1.0	
Kellogg Co.	Wrist Watches	2.0	136.0	13.0	
	Lunch	2.0	144.0	13.0	
	Plants	1.0	82.0	10.0	
	Books	1.0	60.0	10.0	
	Baseball Tickets	1.0	83.0	9.0	

Number of Records, Price and Quantity broken down by Recipient Name and Gift Name. Color shows count of Quantity.

Gifts Purchased by Clients

Recipient Name	Gift Name	Number of Records	Price	Quantity	Count of Quantity
Kellogg Co.	Brownies	1.0	68.0	7.0	<div><div></div><div>1</div><div>40</div></div>
	Holiday Package	1.0	60.0	5.0	
	Beverages	1.0	97.0	5.0	
	Food Basket	1.0	80.0	3.0	
	Cookies	1.0	53.0	2.0	
	Chocolates	1.0	59.0	1.0	
KeyCorp	Holiday Package	2.0	179.0	19.0	
	Plants	3.0	243.0	18.0	
	Meal Coupons	1.0	98.0	10.0	
	Wrist Watches	1.0	52.0	4.0	
	Cookies	1.0	87.0	4.0	
	Beverages	1.0	75.0	2.0	
Kimberly-Clark	Beverages	2.0	112.0	18.0	
	Meal Coupons	2.0	119.0	14.0	
	Dinner	2.0	106.0	11.0	
	Engraved Metal Pens	1.0	77.0	8.0	
	Breakfast	1.0	50.0	8.0	
	Food Basket	1.0	61.0	7.0	
	Books	3.0	227.0	6.0	
	Plants	1.0	88.0	4.0	
	Wrist Watches	1.0	51.0	2.0	
Kimco Realty	Wrist Watches	3.0	235.0	16.0	
	Beverages	1.0	75.0	8.0	
	Engraved Metal Pens	2.0	137.0	6.0	
	Cookies	1.0	79.0	2.0	
Kinder Morgan	Pastries	2.0	163.0	12.0	
	Books	2.0	137.0	10.0	
	Holiday Package	1.0	83.0	9.0	
	Cookies	1.0	91.0	8.0	
	Beverages	1.0	58.0	8.0	
	Chocolates	1.0	58.0	6.0	
	Baseball Tickets	1.0	74.0	6.0	
	Lunch	1.0	64.0	5.0	
	Wrist Watches	1.0	56.0	3.0	
	Food Basket	2.0	157.0	3.0	
	Dinner	1.0	79.0	3.0	
KLA-Tencor Corp	Wrist Watches	1.0	73.0	9.0	
	Dinner	2.0	153.0	9.0	
	Brownies	1.0	45.0	9.0	
	Holiday Package	1.0	66.0	8.0	
	Gift Card	1.0	84.0	6.0	

Number of Records, Price and Quantity broken down by Recipient Name and Gift Name. Color shows count of Quantity.

Gifts Purchased by Clients

Recipient Name	Gift Name	Number of Records	Price	Quantity	Count of Quantity
KLA-Tencor Corp	Pastries	1.0	82.0	5.0	<div><div></div><div>140</div></div>
Kohl’s Corp	Lunch	2.0	146.0	17.0	
	Dinner	2.0	141.0	15.0	
	Engraved Metal Pens	3.0	211.0	14.0	
	Breakfast	2.0	154.0	13.0	
	Wrist Watches	1.0	45.0	9.0	
	Plants	1.0	73.0	9.0	
	Cookies	1.0	94.0	9.0	
	Chocolates	2.0	175.0	9.0	
	Brownies	1.0	97.0	9.0	
	Pastries	1.0	49.0	5.0	
	Books	1.0	69.0	4.0	
	Holiday Package	1.0	46.0	2.0	
Kraft Heinz Co	Cookies	2.0	147.0	11.0	
	Wrist Watches	1.0	70.0	10.0	
	Engraved Metal Pens	1.0	72.0	9.0	
	Breakfast	1.0	62.0	9.0	
	Meal Coupons	1.0	83.0	6.0	
	Beverages	1.0	67.0	5.0	
	Food Basket	1.0	73.0	4.0	
Kroger Co.	Chocolates	2.0	159.0	12.0	
	Gift Card	1.0	99.0	10.0	
	Engraved Metal Pens	1.0	48.0	10.0	
	Wrist Watches	1.0	86.0	9.0	
	Beverages	1.0	71.0	8.0	
	Holiday Package	1.0	78.0	7.0	
	Brownies	1.0	85.0	3.0	
	Breakfast	1.0	73.0	3.0	
	Pastries	1.0	87.0	2.0	
L Brands Inc.	Brownies	2.0	189.0	12.0	
	Beverages	1.0	49.0	9.0	
	Baseball Tickets	1.0	78.0	9.0	
	Meal Coupons	1.0	50.0	7.0	
	Food Basket	1.0	95.0	6.0	
	Lunch	1.0	88.0	2.0	
L-3 Communications Holdings	Chocolates	3.0	192.0	17.0	
	Dinner	4.0	247.0	13.0	
	Brownies	3.0	171.0	9.0	
	Holiday Package	1.0	51.0	7.0	
	Gift Card	1.0	56.0	7.0	
	Food Basket	1.0	48.0	6.0	


Number of Records, Price and Quantity broken down by Recipient Name and Gift Name. Color shows count of Quantity.

Gifts Purchased by Clients

Recipient Name	Gift Name	Number of Records	Price	Quantity	Count of Quantity
L-3 Communications Holdings	Books	1.0	59.0	6.0	<div><div></div><div>1</div><div>40</div></div>
	Plants	1.0	73.0	5.0	
	Breakfast	1.0	47.0	5.0	
Laboratory Corp of America Holding	Cookies	2.0	163.0	18.0	
	Brownies	2.0	151.0	14.0	
	Baseball Tickets	2.0	150.0	12.0	
	Lunch	1.0	62.0	10.0	
	Meal Coupons	3.0	243.0	9.0	
	Dinner	1.0	79.0	7.0	
	Beverages	1.0	61.0	7.0	
	Chocolates	1.0	53.0	2.0	
	Engraved Metal Pens	1.0	91.0	1.0	
Lam Research	Pastries	1.0	94.0	7.0	
	Brownies	2.0	125.0	7.0	
	Engraved Metal Pens	1.0	95.0	6.0	
	Lunch	2.0	150.0	5.0	
	Holiday Package	1.0	45.0	5.0	
	Books	1.0	50.0	4.0	
	Gift Card	3.0	220.0	3.0	
Leggett & Platt	Food Basket	2.0	128.0	14.0	
	Lunch	2.0	171.0	13.0	
	Breakfast	1.0	48.0	10.0	
	Pastries	1.0	94.0	9.0	
	Holiday Package	2.0	158.0	7.0	
	Brownies	1.0	45.0	6.0	
	Wrist Watches	2.0	155.0	4.0	
	Meal Coupons	1.0	97.0	3.0	
	Gift Card	1.0	70.0	1.0	
Lennar Corp	Cookies	2.0	134.0	17.0	
	Books	2.0	150.0	17.0	
	Wrist Watches	2.0	114.0	5.0	
	Meal Coupons	1.0	56.0	4.0	
	Food Basket	1.0	71.0	4.0	
	Holiday Package	1.0	72.0	2.0	
	Pastries	1.0	95.0	1.0	
	Lunch	1.0	87.0	1.0	
Leucadia National Corp	Books	3.0	206.0	28.0	
	Plants	3.0	170.0	22.0	
	Chocolates	4.0	333.0	18.0	
	Engraved Metal Pens	1.0	96.0	7.0	
	Food Basket	1.0	57.0	6.0	

Number of Records, Price and Quantity broken down by Recipient Name and Gift Name. Color shows count of Quantity.

Gifts Purchased by Clients

Recipient Name	Gift Name	Number of Records	Price	Quantity	Count of Quantity
Leucadia National Corp	Cookies	1.0	54.0	6.0	1  40
	Baseball Tickets	1.0	97.0	4.0	
	Holiday Package	1.0	51.0	3.0	
Lilly (Eli) & Co.	Wrist Watches	1.0	52.0	10.0	
	Chocolates	1.0	71.0	10.0	
	Baseball Tickets	1.0	80.0	10.0	
	Engraved Metal Pens	1.0	81.0	9.0	
	Food Basket	1.0	76.0	8.0	
	Meal Coupons	1.0	69.0	7.0	
	Books	1.0	55.0	7.0	
	Brownies	1.0	64.0	6.0	
	Cookies	2.0	127.0	5.0	
	Plants	1.0	75.0	2.0	
	Gift Card	1.0	76.0	2.0	
Lincoln National	Beverages	2.0	120.0	14.0	
	Plants	1.0	69.0	8.0	
	Brownies	1.0	73.0	8.0	
	Breakfast	1.0	83.0	8.0	
	Dinner	1.0	50.0	7.0	
	Pastries	2.0	167.0	6.0	
	Lunch	1.0	65.0	6.0	
LKQ Corporation	Breakfast	2.0	143.0	13.0	
	Engraved Metal Pens	1.0	50.0	6.0	
	Books	1.0	51.0	6.0	
	Baseball Tickets	1.0	77.0	5.0	
	Chocolates	1.0	80.0	4.0	
	Lunch	1.0	77.0	3.0	
	Brownies	1.0	88.0	3.0	
	Cookies	1.0	46.0	2.0	
Lockheed Martin Corp	Gift Card	3.0	209.0	16.0	
	Beverages	2.0	119.0	14.0	
	Breakfast	2.0	153.0	12.0	
	Holiday Package	2.0	143.0	11.0	
	Food Basket	2.0	172.0	11.0	
	Cookies	2.0	169.0	10.0	
	Baseball Tickets	1.0	92.0	10.0	
	Engraved Metal Pens	2.0	138.0	6.0	
	Dinner	1.0	58.0	5.0	
	Wrist Watches	1.0	53.0	1.0	
	Brownies	1.0	98.0	1.0	
Loews Corp	Dinner	2.0	106.0	12.0	

Number of Records, Price and Quantity broken down by Recipient Name and Gift Name. Color shows count of Quantity.

Gifts Purchased by Clients

Recipient Name	Gift Name	Number of Records	Price	Quantity	Count of Quantity
Loews Corp	Plants	1.0	74.0	10.0	<div><div></div><div>140</div></div>
	Chocolates	2.0	105.0	10.0	
	Gift Card	1.0	74.0	9.0	
	Meal Coupons	2.0	119.0	8.0	
	Engraved Metal Pens	2.0	170.0	7.0	
	Wrist Watches	1.0	56.0	6.0	
Lowe’s Cos.	Dinner	3.0	216.0	26.0	
	Holiday Package	2.0	152.0	15.0	
	Gift Card	1.0	99.0	9.0	
	Books	2.0	150.0	9.0	
	Brownies	1.0	68.0	8.0	
	Beverages	1.0	69.0	7.0	
	Breakfast	1.0	57.0	6.0	
	Lunch	1.0	90.0	4.0	
	Engraved Metal Pens	1.0	53.0	1.0	
LyondellBasell	Gift Card	2.0	106.0	14.0	
	Chocolates	2.0	165.0	14.0	
	Engraved Metal Pens	2.0	138.0	13.0	
	Holiday Package	1.0	82.0	6.0	
	Cookies	2.0	157.0	6.0	
	Wrist Watches	1.0	99.0	4.0	
	Books	1.0	86.0	3.0	
	Plants	1.0	49.0	1.0	
M&T Bank Corp	Engraved Metal Pens	2.0	111.0	16.0	
	Breakfast	2.0	136.0	16.0	
	Meal Coupons	2.0	153.0	13.0	
	Gift Card	1.0	72.0	10.0	
	Chocolates	1.0	92.0	7.0	
	Baseball Tickets	2.0	170.0	7.0	
	Dinner	1.0	46.0	5.0	
	Lunch	1.0	76.0	4.0	
	Beverages	1.0	82.0	4.0	
Macerich	Beverages	2.0	177.0	18.0	
	Meal Coupons	2.0	169.0	14.0	
	Books	2.0	168.0	11.0	
	Wrist Watches	1.0	60.0	9.0	
	Baseball Tickets	1.0	92.0	8.0	
	Brownies	2.0	167.0	7.0	
	Plants	1.0	81.0	6.0	
	Engraved Metal Pens	2.0	163.0	6.0	
	Pastries	1.0	66.0	4.0	

Number of Records, Price and Quantity broken down by Recipient Name and Gift Name. Color shows count of Quantity.

Gifts Purchased by Clients

Recipient Name	Gift Name	Number of Records	Price	Quantity	Count of Quantity
Macerich	Lunch	1.0	96.0	3.0	1  40
	Chocolates	1.0	77.0	1.0	
Macy's Inc.	Plants	2.0	144.0	12.0	
	Wrist Watches	1.0	62.0	10.0	
	Meal Coupons	1.0	52.0	8.0	
	Beverages	1.0	72.0	8.0	
	Pastries	1.0	84.0	6.0	
	Chocolates	1.0	94.0	5.0	
	Breakfast	1.0	65.0	3.0	
Marathon Oil Corp	Lunch	3.0	208.0	22.0	
	Breakfast	1.0	70.0	10.0	
	Beverages	1.0	98.0	10.0	
	Gift Card	1.0	64.0	9.0	
	Wrist Watches	2.0	156.0	7.0	
	Baseball Tickets	1.0	98.0	7.0	
	Chocolates	1.0	97.0	6.0	
	Holiday Package	1.0	46.0	3.0	
	Books	1.0	74.0	1.0	
Marathon Petroleum	Cookies	5.0	379.0	28.0	
	Lunch	2.0	144.0	13.0	
	Beverages	2.0	113.0	12.0	
	Plants	1.0	53.0	10.0	
	Wrist Watches	2.0	125.0	9.0	
	Meal Coupons	1.0	86.0	8.0	
	Food Basket	1.0	92.0	7.0	
	Baseball Tickets	1.0	58.0	6.0	
	Pastries	1.0	75.0	3.0	
	Gift Card	1.0	91.0	3.0	
	Holiday Package	1.0	50.0	1.0	
	Dinner	1.0	53.0	1.0	
Marriott Int'l.	Holiday Package	2.0	123.0	12.0	
	Lunch	2.0	124.0	11.0	
	Dinner	2.0	166.0	11.0	
	Beverages	1.0	87.0	10.0	
	Brownies	1.0	68.0	7.0	
	Books	1.0	98.0	5.0	
	Wrist Watches	1.0	49.0	4.0	
	Pastries	1.0	79.0	4.0	
	Engraved Metal Pens	1.0	86.0	4.0	
	Cookies	2.0	175.0	4.0	
	Baseball Tickets	1.0	63.0	3.0	

Number of Records, Price and Quantity broken down by Recipient Name and Gift Name. Color shows count of Quantity.

Gifts Purchased by Clients

Recipient Name	Gift Name	Number of Records	Price	Quantity	Count of Quantity
Marsh & McLennan	Meal Coupons	5.0	375.0	36.0	<div><div></div><div>1</div><div>40</div></div>
	Engraved Metal Pens	4.0	264.0	25.0	
	Breakfast	3.0	181.0	16.0	
	Holiday Package	2.0	164.0	10.0	
	Chocolates	2.0	131.0	9.0	
	Plants	1.0	72.0	7.0	
	Pastries	1.0	80.0	7.0	
	Cookies	1.0	89.0	3.0	
	Food Basket	1.0	84.0	1.0	
Martin Marietta Materials	Holiday Package	2.0	140.0	15.0	
	Baseball Tickets	4.0	274.0	15.0	
	Books	3.0	208.0	12.0	
	Engraved Metal Pens	2.0	106.0	10.0	
	Dinner	2.0	139.0	9.0	
	Wrist Watches	1.0	90.0	6.0	
	Chocolates	1.0	90.0	5.0	
	Cookies	1.0	83.0	4.0	
	Plants	1.0	63.0	3.0	
	Pastries	1.0	71.0	1.0	
	Lunch	1.0	54.0	1.0	
	Food Basket	1.0	94.0	1.0	
Masco Corp	Beverages	3.0	230.0	14.0	
	Plants	2.0	146.0	13.0	
	Lunch	1.0	68.0	10.0	
	Food Basket	1.0	59.0	10.0	
	Gift Card	1.0	65.0	9.0	
	Wrist Watches	1.0	54.0	8.0	
	Meal Coupons	2.0	150.0	8.0	
	Breakfast	2.0	122.0	8.0	
	Holiday Package	1.0	58.0	6.0	
	Chocolates	1.0	51.0	3.0	
Mastercard Inc.	Lunch	2.0	126.0	17.0	
	Dinner	2.0	99.0	16.0	
	Meal Coupons	1.0	91.0	10.0	
	Engraved Metal Pens	2.0	142.0	9.0	
	Holiday Package	1.0	73.0	7.0	
	Chocolates	1.0	96.0	5.0	
	Gift Card	1.0	50.0	3.0	
	Food Basket	2.0	117.0	3.0	
	Breakfast	1.0	47.0	3.0	
Mattel Inc.	Dinner	2.0	123.0	17.0	

Number of Records, Price and Quantity broken down by Recipient Name and Gift Name. Color shows count of Quantity.

Gifts Purchased by Clients

Recipient Name	Gift Name	Number of Records	Price	Quantity	Count of Quantity
Mattel Inc.	Breakfast	1.0	75.0	9.0	<div><div></div><div>1</div><div>40</div></div>
	Gift Card	1.0	91.0	7.0	
	Brownies	1.0	68.0	7.0	
	Engraved Metal Pens	1.0	94.0	6.0	
	Books	1.0	56.0	4.0	
	Baseball Tickets	1.0	94.0	3.0	
	Plants	1.0	57.0	1.0	
McCormick & Co.	Chocolates	2.0	113.0	13.0	
	Breakfast	2.0	117.0	11.0	
	Engraved Metal Pens	1.0	72.0	9.0	
	Dinner	2.0	130.0	9.0	
	Brownies	2.0	189.0	9.0	
	Baseball Tickets	1.0	68.0	9.0	
	Cookies	1.0	62.0	7.0	
	Books	1.0	49.0	7.0	
	Wrist Watches	1.0	67.0	5.0	
McDonald’s Corp	Pastries	2.0	135.0	7.0	
	Beverages	1.0	71.0	7.0	
	Wrist Watches	1.0	44.0	6.0	
	Meal Coupons	2.0	119.0	6.0	
	Food Basket	1.0	64.0	5.0	
	Baseball Tickets	1.0	93.0	5.0	
	Holiday Package	1.0	68.0	4.0	
	Breakfast	1.0	50.0	4.0	
McKesson Corp	Lunch	2.0	113.0	14.0	
	Books	2.0	128.0	11.0	
	Meal Coupons	1.0	83.0	10.0	
	Pastries	1.0	68.0	9.0	
	Dinner	1.0	44.0	7.0	
	Brownies	2.0	190.0	7.0	
	Breakfast	1.0	81.0	1.0	
Medtronic plc	Food Basket	2.0	153.0	15.0	
	Baseball Tickets	2.0	153.0	9.0	
	Breakfast	1.0	82.0	8.0	
	Lunch	1.0	69.0	7.0	
	Cookies	1.0	78.0	5.0	
	Engraved Metal Pens	1.0	48.0	2.0	
Merck & Co.	Chocolates	3.0	191.0	19.0	
	Food Basket	2.0	174.0	17.0	
	Books	2.0	166.0	15.0	
	Holiday Package	2.0	147.0	13.0	

Number of Records, Price and Quantity broken down by Recipient Name and Gift Name. Color shows count of Quantity.

Gifts Purchased by Clients

Recipient Name	Gift Name	Number of Records	Price	Quantity	Count of Quantity
Merck & Co.	Pastries	2.0	149.0	10.0	1  40
	Beverages	2.0	153.0	10.0	
	Lunch	1.0	81.0	9.0	
	Cookies	1.0	99.0	9.0	
	Baseball Tickets	1.0	98.0	3.0	
	Breakfast	1.0	67.0	2.0	
MetLife Inc.	Holiday Package	2.0	126.0	15.0	
	Books	2.0	104.0	15.0	
	Engraved Metal Pens	1.0	54.0	10.0	
	Brownies	1.0	96.0	10.0	
	Wrist Watches	2.0	163.0	8.0	
	Dinner	1.0	48.0	7.0	
	Gift Card	1.0	96.0	6.0	
	Pastries	1.0	74.0	4.0	
	Baseball Tickets	1.0	92.0	2.0	
Mettler Toledo	Plants	2.0	142.0	18.0	
	Pastries	2.0	169.0	13.0	
	Food Basket	1.0	75.0	9.0	
	Breakfast	1.0	53.0	4.0	
	Wrist Watches	1.0	69.0	1.0	
	Holiday Package	1.0	44.0	1.0	
MGM Resorts International	Wrist Watches	2.0	137.0	17.0	
	Plants	2.0	180.0	13.0	
	Books	2.0	130.0	12.0	
	Food Basket	1.0	99.0	10.0	
	Brownies	1.0	75.0	9.0	
	Meal Coupons	2.0	131.0	8.0	
	Gift Card	1.0	89.0	7.0	
	Dinner	1.0	65.0	6.0	
	Pastries	1.0	95.0	1.0	
	Breakfast	1.0	51.0	1.0	
Michael Kors Holdings	Breakfast	2.0	163.0	17.0	
	Brownies	2.0	154.0	12.0	
	Chocolates	2.0	163.0	11.0	
	Plants	2.0	113.0	10.0	
	Cookies	1.0	88.0	10.0	
	Books	1.0	89.0	8.0	
	Baseball Tickets	1.0	54.0	8.0	
	Wrist Watches	1.0	72.0	4.0	
	Pastries	1.0	85.0	1.0	
	Lunch	1.0	89.0	1.0	

Number of Records, Price and Quantity broken down by Recipient Name and Gift Name. Color shows count of Quantity.

Gifts Purchased by Clients

Recipient Name	Gift Name	Number of Records	Price	Quantity	Count of Quantity
Holdings	Beverages	1.0	93.0	1.0	<div>1<div></div>40</div>
Microchip Technology	Plants	2.0	144.0	17.0	
	Holiday Package	2.0	130.0	11.0	
	Gift Card	2.0	96.0	10.0	
	Meal Coupons	1.0	66.0	9.0	
	Brownies	1.0	97.0	7.0	
	Food Basket	1.0	76.0	5.0	
	Wrist Watches	1.0	54.0	2.0	
	Engraved Metal Pens	1.0	53.0	2.0	
	Baseball Tickets	1.0	70.0	2.0	
	Pastries	1.0	59.0	1.0	
	Lunch	1.0	85.0	1.0	
Micron Technology	Lunch	1.0	53.0	9.0	
	Brownies	2.0	140.0	7.0	
	Baseball Tickets	1.0	53.0	7.0	
	Meal Coupons	1.0	84.0	5.0	
	Chocolates	1.0	58.0	2.0	
Microsoft Corp	Cookies	1.0	67.0	9.0	<div>1<div></div>40</div>
	Breakfast	1.0	48.0	9.0	
	Beverages	1.0	52.0	9.0	
	Baseball Tickets	2.0	151.0	8.0	
	Engraved Metal Pens	1.0	78.0	5.0	
	Wrist Watches	1.0	56.0	4.0	
	Lunch	1.0	70.0	4.0	
	Chocolates	1.0	99.0	4.0	
	Plants	1.0	81.0	3.0	
Mid-America Apartments	Wrist Watches	2.0	112.0	13.0	
	Holiday Package	2.0	159.0	10.0	
	Pastries	1.0	60.0	9.0	
	Food Basket	1.0	44.0	9.0	
	Chocolates	2.0	157.0	9.0	
	Breakfast	2.0	143.0	9.0	
	Books	1.0	68.0	7.0	
	Brownies	1.0	89.0	6.0	
	Lunch	1.0	74.0	5.0	
	Cookies	1.0	68.0	4.0	
	Plants	1.0	62.0	3.0	
Mohawk Industries	Baseball Tickets	3.0	232.0	13.0	
	Food Basket	1.0	95.0	10.0	
	Cookies	1.0	75.0	10.0	
	Pastries	1.0	89.0	9.0	

Number of Records, Price and Quantity broken down by Recipient Name and Gift Name. Color shows count of Quantity.

Gifts Purchased by Clients

Recipient Name	Gift Name	Number of Records	Price	Quantity	Count of Quantity
Mohawk Industries	Books	1.0	65.0	9.0	<div><div></div><div>140</div></div>
	Engraved Metal Pens	1.0	47.0	8.0	
	Chocolates	1.0	60.0	7.0	
	Dinner	1.0	56.0	3.0	
	Wrist Watches	1.0	67.0	1.0	
Molson Coors Brewing Company	Pastries	1.0	86.0	9.0	<div><div></div><div>140</div></div>
	Holiday Package	1.0	91.0	9.0	
	Wrist Watches	1.0	95.0	8.0	
	Gift Card	2.0	127.0	8.0	
	Plants	1.0	72.0	6.0	
	Cookies	1.0	70.0	6.0	
	Engraved Metal Pens	2.0	141.0	5.0	
	Chocolates	1.0	76.0	5.0	
	Lunch	1.0	93.0	4.0	
Mondelez International	Meal Coupons	1.0	68.0	10.0	<div><div></div><div>140</div></div>
	Brownies	2.0	162.0	8.0	
	Holiday Package	1.0	92.0	7.0	
	Breakfast	1.0	57.0	7.0	
	Engraved Metal Pens	1.0	58.0	6.0	
	Chocolates	1.0	89.0	5.0	
	Cookies	1.0	70.0	1.0	
Monsanto Co.	Baseball Tickets	3.0	258.0	17.0	<div><div></div><div>140</div></div>
	Meal Coupons	2.0	146.0	13.0	
	Chocolates	2.0	135.0	12.0	
	Cookies	1.0	95.0	9.0	
	Books	1.0	85.0	8.0	
	Wrist Watches	1.0	49.0	7.0	
	Engraved Metal Pens	2.0	144.0	4.0	
	Breakfast	1.0	89.0	4.0	
	Food Basket	1.0	91.0	2.0	
Monster Beverage	Food Basket	2.0	188.0	18.0	<div><div></div><div>140</div></div>
	Dinner	2.0	120.0	17.0	
	Breakfast	2.0	135.0	14.0	
	Cookies	2.0	125.0	13.0	
	Holiday Package	1.0	49.0	6.0	
	Chocolates	1.0	97.0	5.0	
	Pastries	1.0	76.0	2.0	
	Baseball Tickets	1.0	88.0	2.0	
Moody's Corp	Gift Card	3.0	212.0	24.0	<div><div></div><div>140</div></div>
	Engraved Metal Pens	1.0	95.0	10.0	
	Dinner	1.0	70.0	10.0	

Number of Records, Price and Quantity broken down by Recipient Name and Gift Name. Color shows count of Quantity.

Gifts Purchased by Clients

Recipient Name	Gift Name	Number of Records	Price	Quantity	Count of Quantity
Moody's Corp	Plants	1.0	98.0	9.0	<div><div></div><div>140</div></div>
	Food Basket	1.0	53.0	8.0	
	Pastries	2.0	149.0	7.0	
	Lunch	2.0	135.0	7.0	
	Beverages	1.0	91.0	7.0	
	Brownies	2.0	143.0	6.0	
	Wrist Watches	1.0	84.0	5.0	
	Cookies	2.0	149.0	3.0	
Morgan Stanley	Cookies	4.0	230.0	23.0	<div><div></div><div>40</div></div>
	Baseball Tickets	3.0	270.0	19.0	
	Dinner	2.0	144.0	14.0	
	Food Basket	2.0	176.0	13.0	
	Pastries	1.0	51.0	8.0	
	Engraved Metal Pens	1.0	52.0	7.0	
	Books	1.0	73.0	6.0	
	Holiday Package	1.0	48.0	4.0	
	Gift Card	1.0	83.0	3.0	
	Wrist Watches	1.0	88.0	2.0	
Motorola Solutions Inc.	Meal Coupons	2.0	149.0	20.0	<div><div></div><div>40</div></div>
	Dinner	2.0	140.0	10.0	
	Cookies	1.0	76.0	10.0	
	Brownies	1.0	66.0	6.0	
	Food Basket	1.0	86.0	4.0	
	Breakfast	1.0	49.0	4.0	
	Beverages	1.0	97.0	4.0	
	Engraved Metal Pens	1.0	99.0	1.0	
Mylan N.V.	Beverages	2.0	121.0	18.0	<div><div></div><div>40</div></div>
	Brownies	1.0	72.0	6.0	
	Meal Coupons	1.0	57.0	4.0	
	Lunch	1.0	60.0	4.0	
	Plants	1.0	96.0	1.0	
National Oilwell Varco Inc.	Baseball Tickets	2.0	144.0	12.0	<div><div></div><div>40</div></div>
	Pastries	1.0	73.0	10.0	
	Lunch	1.0	63.0	10.0	
	Holiday Package	2.0	165.0	7.0	
	Breakfast	1.0	89.0	5.0	
	Plants	1.0	92.0	2.0	
Navient	Food Basket	3.0	231.0	17.0	<div><div></div><div>40</div></div>
	Meal Coupons	3.0	163.0	14.0	
	Holiday Package	1.0	45.0	8.0	
	Books	1.0	67.0	6.0	

Number of Records, Price and Quantity broken down by Recipient Name and Gift Name. Color shows count of Quantity.

Gifts Purchased by Clients

Recipient Name	Gift Name	Number of Records	Price	Quantity	Count of Quantity
Navient	Baseball Tickets	1.0	93.0	4.0	<div><div></div><div>1</div><div>40</div></div>
	Lunch	1.0	74.0	3.0	
	Plants	1.0	47.0	2.0	
	Pastries	1.0	73.0	2.0	
	Dinner	1.0	94.0	1.0	
Nektar Therapeutics	Lunch	3.0	228.0	22.0	
	Breakfast	2.0	135.0	19.0	
	Beverages	3.0	246.0	16.0	
	Gift Card	2.0	175.0	14.0	
	Food Basket	1.0	44.0	10.0	
	Cookies	1.0	44.0	10.0	
	Dinner	1.0	56.0	8.0	
	Holiday Package	1.0	64.0	3.0	
	Engraved Metal Pens	1.0	78.0	2.0	
	Chocolates	1.0	94.0	2.0	
NetApp	Cookies	4.0	288.0	24.0	
	Wrist Watches	2.0	164.0	15.0	
	Breakfast	2.0	180.0	12.0	
	Holiday Package	1.0	64.0	10.0	
	Dinner	1.0	65.0	10.0	
	Lunch	1.0	61.0	8.0	
	Chocolates	2.0	155.0	5.0	
	Brownies	1.0	61.0	5.0	
	Beverages	1.0	74.0	5.0	
	Gift Card	1.0	75.0	2.0	
	Pastries	1.0	61.0	1.0	
Netflix Inc.	Lunch	2.0	164.0	17.0	
	Plants	2.0	103.0	14.0	
	Beverages	2.0	135.0	11.0	
	Engraved Metal Pens	2.0	94.0	10.0	
	Breakfast	2.0	149.0	10.0	
	Cookies	1.0	62.0	7.0	
	Brownies	2.0	180.0	7.0	
	Meal Coupons	2.0	129.0	6.0	
	Chocolates	2.0	157.0	5.0	
Newell Brands	Food Basket	1.0	79.0	10.0	
	Plants	1.0	62.0	8.0	
	Pastries	1.0	68.0	6.0	
	Meal Coupons	1.0	76.0	6.0	
	Chocolates	2.0	118.0	6.0	
	Gift Card	1.0	49.0	3.0	

Number of Records, Price and Quantity broken down by Recipient Name and Gift Name. Color shows count of Quantity.

Gifts Purchased by Clients

Recipient Name	Gift Name	Number of Records	Price	Quantity	Count of Quantity
Newfield Exploration Co	Food Basket	3.0	240.0	13.0	<div><div></div><div>1</div><div>40</div></div>
	Meal Coupons	2.0	172.0	12.0	
	Dinner	3.0	212.0	10.0	
	Wrist Watches	1.0	71.0	6.0	
	Lunch	2.0	140.0	6.0	
	Brownies	2.0	134.0	6.0	
	Breakfast	2.0	189.0	6.0	
	Beverages	1.0	96.0	6.0	
	Pastries	1.0	94.0	5.0	
Newmont Mining Corporation	Plants	2.0	135.0	14.0	
	Holiday Package	2.0	131.0	14.0	
	Dinner	1.0	71.0	10.0	
	Lunch	1.0	91.0	7.0	
	Baseball Tickets	1.0	51.0	6.0	
	Cookies	1.0	96.0	5.0	
	Beverages	1.0	49.0	5.0	
	Pastries	1.0	52.0	3.0	
News Corp Class A	Pastries	3.0	207.0	24.0	
	Lunch	1.0	59.0	10.0	
	Chocolates	1.0	46.0	10.0	
	Meal Coupons	1.0	92.0	9.0	
	Books	1.0	66.0	8.0	
	Dinner	1.0	59.0	7.0	
	Baseball Tickets	2.0	107.0	6.0	
	Plants	2.0	178.0	5.0	
	Engraved Metal Pens	1.0	73.0	2.0	
Stericycle Inc	Meal Coupons	2.0	152.0	10.0	
	Chocolates	2.0	133.0	10.0	
	Baseball Tickets	1.0	60.0	10.0	
	Pastries	1.0	60.0	7.0	
	Food Basket	1.0	83.0	6.0	
Stryker Corp	Cookies	2.0	146.0	12.0	
	Dinner	2.0	125.0	10.0	
	Pastries	1.0	74.0	9.0	
	Books	1.0	62.0	8.0	
	Breakfast	1.0	82.0	6.0	
	Wrist Watches	1.0	83.0	5.0	
	Holiday Package	1.0	51.0	5.0	
SunTrust Banks	Pastries	2.0	178.0	12.0	
	Gift Card	2.0	160.0	10.0	
	Meal Coupons	1.0	69.0	7.0	

Number of Records, Price and Quantity broken down by Recipient Name and Gift Name. Color shows count of Quantity.

Gifts Purchased by Clients

Recipient Name	Gift Name	Number of Records	Price	Quantity	Count of Quantity
SunTrust Banks	Food Basket	1.0	60.0	6.0	<div><div></div><div>1</div><div>40</div></div>
	Brownies	1.0	47.0	5.0	
	Engraved Metal Pens	1.0	55.0	4.0	
	Cookies	1.0	88.0	4.0	
	Plants	1.0	51.0	1.0	
SVB Financial	Wrist Watches	3.0	191.0	16.0	
	Gift Card	3.0	172.0	10.0	
	Food Basket	1.0	65.0	10.0	
	Baseball Tickets	2.0	127.0	9.0	
	Pastries	1.0	98.0	6.0	
	Cookies	1.0	50.0	6.0	
	Dinner	1.0	49.0	3.0	
	Chocolates	1.0	71.0	1.0	
Symantec Corp	Baseball Tickets	1.0	99.0	10.0	
	Breakfast	1.0	55.0	9.0	
	Books	1.0	51.0	8.0	
	Wrist Watches	1.0	67.0	7.0	
	Dinner	1.0	44.0	7.0	
	Beverages	1.0	74.0	4.0	
	Chocolates	1.0	53.0	2.0	
Synchrony Financial	Books	2.0	148.0	13.0	
	Cookies	2.0	104.0	8.0	
	Engraved Metal Pens	1.0	70.0	7.0	
	Lunch	1.0	59.0	3.0	
	Food Basket	1.0	58.0	3.0	
	Gift Card	1.0	48.0	2.0	
Synopsis Inc.	Pastries	4.0	316.0	19.0	
	Plants	2.0	94.0	15.0	
	Gift Card	2.0	118.0	12.0	
	Brownies	2.0	164.0	12.0	
	Breakfast	2.0	179.0	12.0	
	Chocolates	1.0	81.0	8.0	
	Wrist Watches	1.0	48.0	7.0	
	Books	1.0	71.0	5.0	
	Baseball Tickets	1.0	98.0	5.0	
	Beverages	2.0	131.0	4.0	
	Meal Coupons	1.0	79.0	3.0	
	Lunch	1.0	44.0	3.0	
	Dinner	1.0	75.0	1.0	
Sysco Corp	Beverages	3.0	218.0	11.0	
	Wrist Watches	2.0	125.0	10.0	

Number of Records, Price and Quantity broken down by Recipient Name and Gift Name. Color shows count of Quantity.

Gifts Purchased by Clients

Recipient Name	Gift Name	Number of Records	Price	Quantity	Count of Quantity
Sysco Corp	Brownies	1.0	63.0	10.0	<div><div></div><div>1</div><div>40</div></div>
	Breakfast	1.0	70.0	10.0	
	Books	1.0	53.0	10.0	
	Holiday Package	1.0	64.0	9.0	
	Cookies	1.0	44.0	9.0	
	Food Basket	1.0	47.0	8.0	
	Meal Coupons	2.0	151.0	6.0	
	Gift Card	1.0	89.0	5.0	
	Pastries	1.0	95.0	4.0	
	Engraved Metal Pens	1.0	80.0	4.0	
T. Rowe Price Group	Books	1.0	62.0	8.0	<div><div></div><div>1</div><div>40</div></div>
	Wrist Watches	1.0	45.0	6.0	
	Cookies	2.0	172.0	5.0	
	Baseball Tickets	1.0	96.0	5.0	
	Dinner	1.0	61.0	3.0	
	Plants	2.0	105.0	2.0	
	Beverages	1.0	85.0	2.0	
	Pastries	1.0	58.0	1.0	
Take-Two Interactive	Engraved Metal Pens	4.0	342.0	30.0	
	Meal Coupons	2.0	121.0	11.0	
	Pastries	1.0	58.0	5.0	
	Lunch	1.0	70.0	5.0	
	Plants	1.0	65.0	3.0	
	Brownies	1.0	51.0	3.0	
	Breakfast	1.0	62.0	3.0	
	Books	1.0	94.0	3.0	
	Beverages	1.0	80.0	3.0	
	Wrist Watches	1.0	81.0	2.0	
	Dinner	1.0	46.0	2.0	
	Baseball Tickets	1.0	92.0	2.0	
Target Corp	Engraved Metal Pens	3.0	200.0	11.0	<div><div></div><div>1</div><div>40</div></div>
	Meal Coupons	2.0	140.0	10.0	
	Chocolates	1.0	90.0	10.0	
	Dinner	2.0	173.0	8.0	
	Gift Card	1.0	87.0	7.0	
	Breakfast	2.0	132.0	6.0	
	Pastries	1.0	96.0	5.0	
	Beverages	1.0	74.0	5.0	
	Food Basket	1.0	94.0	4.0	
	Cookies	1.0	92.0	4.0	
	Books	2.0	140.0	4.0	

Number of Records, Price and Quantity broken down by Recipient Name and Gift Name. Color shows count of Quantity.

Gifts Purchased by Clients

Recipient Name	Gift Name	Number of Records	Price	Quantity	Count of Quantity
Target Corp	Baseball Tickets	1.0	55.0	4.0	<div><div></div><div>1</div><div>40</div></div>
TE Connectivity Ltd.	Engraved Metal Pens	2.0	145.0	15.0	
	Pastries	3.0	248.0	12.0	
	Beverages	2.0	108.0	12.0	
	Plants	1.0	65.0	10.0	
	Lunch	1.0	80.0	10.0	
	Dinner	1.0	94.0	9.0	
	Chocolates	1.0	78.0	4.0	
	Brownies	1.0	67.0	4.0	
	Meal Coupons	1.0	47.0	3.0	
	Cookies	1.0	59.0	1.0	
TechnipFMC	Breakfast	1.0	54.0	10.0	<div><div></div><div>1</div><div>40</div></div>
	Beverages	1.0	52.0	9.0	
	Food Basket	1.0	56.0	5.0	
	Engraved Metal Pens	1.0	53.0	5.0	
	Dinner	2.0	101.0	5.0	
	Plants	1.0	93.0	4.0	
	Lunch	1.0	47.0	2.0	
	Baseball Tickets	1.0	81.0	1.0	
Texas Instruments	Brownies	2.0	161.0	15.0	
	Plants	1.0	67.0	10.0	
	Cookies	2.0	177.0	10.0	
	Dinner	1.0	99.0	9.0	
	Gift Card	1.0	46.0	7.0	
	Breakfast	1.0	57.0	7.0	
	Chocolates	1.0	95.0	5.0	
	Books	1.0	56.0	4.0	
	Beverages	1.0	95.0	4.0	
	Pastries	1.0	92.0	1.0	
Textron Inc.	Wrist Watches	3.0	179.0	20.0	<div><div></div><div>1</div><div>40</div></div>
	Gift Card	2.0	131.0	11.0	
	Chocolates	2.0	145.0	11.0	
	Cookies	1.0	92.0	10.0	
	Food Basket	1.0	71.0	8.0	
	Books	1.0	92.0	8.0	
	Holiday Package	1.0	50.0	7.0	
	Engraved Metal Pens	2.0	131.0	7.0	
	Plants	1.0	52.0	6.0	
	Dinner	1.0	68.0	2.0	
	Beverages	2.0	118.0	2.0	
The Bank of New	Holiday Package	4.0	344.0	24.0	

Number of Records, Price and Quantity broken down by Recipient Name and Gift Name. Color shows count of Quantity.

Gifts Purchased by Clients

Recipient Name	Gift Name	Number of Records	Price	Quantity	Count of Quantity
The Bank of New York Mellon Corp	Brownies	2.0	121.0	11.0	1  40
	Breakfast	1.0	46.0	10.0	
	Gift Card	1.0	86.0	8.0	
	Wrist Watches	2.0	141.0	4.0	
	Beverages	1.0	74.0	3.0	
	Meal Coupons	1.0	67.0	1.0	
The Clorox Company	Baseball Tickets	2.0	109.0	15.0	
	Engraved Metal Pens	1.0	63.0	10.0	
	Cookies	1.0	85.0	10.0	
	Breakfast	1.0	93.0	10.0	
	Beverages	1.0	96.0	10.0	
	Wrist Watches	1.0	74.0	9.0	
	Gift Card	1.0	57.0	6.0	
	Pastries	1.0	95.0	3.0	
	Meal Coupons	1.0	55.0	2.0	
	Chocolates	1.0	97.0	2.0	
	Books	1.0	53.0	2.0	
The Cooper Companies	Engraved Metal Pens	2.0	161.0	19.0	
	Beverages	4.0	281.0	14.0	
	Pastries	1.0	68.0	10.0	
	Dinner	1.0	65.0	10.0	
	Breakfast	1.0	90.0	10.0	
	Meal Coupons	1.0	59.0	9.0	
	Holiday Package	2.0	165.0	9.0	
	Lunch	3.0	235.0	7.0	
	Food Basket	1.0	47.0	7.0	
	Books	1.0	72.0	4.0	
	Wrist Watches	1.0	77.0	2.0	
	Plants	1.0	48.0	2.0	
The Hershey Company	Dinner	3.0	207.0	22.0	
	Chocolates	2.0	137.0	15.0	
	Cookies	2.0	102.0	12.0	
	Brownies	3.0	228.0	11.0	
	Plants	1.0	86.0	10.0	
	Breakfast	1.0	66.0	10.0	
	Pastries	1.0	62.0	7.0	
	Meal Coupons	1.0	85.0	6.0	
	Holiday Package	1.0	87.0	5.0	
	Books	1.0	44.0	5.0	
	Engraved Metal Pens	1.0	62.0	2.0	
	Baseball Tickets	1.0	65.0	2.0	

Number of Records, Price and Quantity broken down by Recipient Name and Gift Name. Color shows count of Quantity.

Gifts Purchased by Clients

Recipient Name	Gift Name	Number of Records	Price	Quantity	Count of Quantity
The Mosaic Company	Cookies	2.0	169.0	14.0	<div><div></div><div>1</div><div>40</div></div>
	Pastries	2.0	133.0	10.0	
	Lunch	1.0	80.0	10.0	
	Food Basket	1.0	73.0	7.0	
	Wrist Watches	1.0	59.0	6.0	
	Dinner	1.0	59.0	4.0	
	Books	1.0	60.0	3.0	
	Baseball Tickets	1.0	49.0	3.0	
	Plants	1.0	48.0	2.0	
	Holiday Package	1.0	69.0	2.0	
The Travelers Companies Inc.	Dinner	5.0	388.0	25.0	
	Brownies	3.0	200.0	15.0	
	Holiday Package	2.0	162.0	12.0	
	Engraved Metal Pens	1.0	64.0	10.0	
	Books	1.0	62.0	7.0	
	Chocolates	1.0	45.0	6.0	
	Meal Coupons	2.0	149.0	5.0	
	Gift Card	1.0	80.0	3.0	
	Pastries	1.0	82.0	1.0	
	Baseball Tickets	1.0	72.0	1.0	
The Walt Disney Company	Dinner	3.0	201.0	21.0	
	Wrist Watches	2.0	134.0	15.0	
	Breakfast	3.0	199.0	13.0	
	Food Basket	1.0	94.0	10.0	
	Meal Coupons	1.0	68.0	8.0	
	Brownies	2.0	155.0	7.0	
	Pastries	1.0	48.0	6.0	
Thermo Fisher Scientific	Gift Card	3.0	181.0	15.0	
	Lunch	1.0	91.0	9.0	
	Brownies	1.0	69.0	7.0	
	Engraved Metal Pens	1.0	58.0	6.0	
	Pastries	1.0	63.0	4.0	
	Dinner	1.0	62.0	4.0	
	Food Basket	1.0	77.0	3.0	
	Breakfast	1.0	70.0	1.0	
Tiffany & Co.	Meal Coupons	2.0	165.0	17.0	
	Plants	2.0	145.0	15.0	
	Chocolates	1.0	95.0	10.0	
	Breakfast	1.0	64.0	8.0	
	Engraved Metal Pens	1.0	88.0	6.0	
	Brownies	1.0	93.0	6.0	

Number of Records, Price and Quantity broken down by Recipient Name and Gift Name. Color shows count of Quantity.

Gifts Purchased by Clients

Recipient Name	Gift Name	Number of Records	Price	Quantity	Count of Quantity
Tiffany & Co.	Holiday Package	1.0	96.0	4.0	<div><div></div><div>140</div></div>
	Dinner	1.0	67.0	3.0	
	Baseball Tickets	1.0	85.0	3.0	
	Pastries	1.0	73.0	2.0	
Time Warner Inc.	Wrist Watches	2.0	132.0	13.0	
	Meal Coupons	1.0	91.0	9.0	
	Lunch	1.0	78.0	9.0	
	Dinner	1.0	93.0	9.0	
	Pastries	2.0	176.0	8.0	
	Holiday Package	1.0	92.0	4.0	
	Gift Card	1.0	80.0	3.0	
	Chocolates	1.0	66.0	3.0	
	Cookies	1.0	77.0	2.0	
	Plants	1.0	68.0	1.0	
TJX Companies Inc.	Beverages	2.0	103.0	15.0	
	Food Basket	2.0	154.0	12.0	
	Books	1.0	62.0	8.0	
	Brownies	1.0	98.0	7.0	
	Cookies	1.0	59.0	5.0	
	Wrist Watches	1.0	89.0	4.0	
	Chocolates	1.0	98.0	2.0	
	Meal Coupons	1.0	70.0	1.0	
Torchmark Corp	Beverages	2.0	100.0	13.0	
	Meal Coupons	1.0	73.0	8.0	
	Baseball Tickets	1.0	64.0	8.0	
	Engraved Metal Pens	1.0	55.0	7.0	
	Wrist Watches	1.0	83.0	4.0	
	Gift Card	1.0	96.0	4.0	
	Plants	1.0	98.0	3.0	
	Breakfast	1.0	71.0	2.0	
	Chocolates	1.0	90.0	1.0	
Total System Services	Pastries	2.0	141.0	10.0	
	Dinner	2.0	101.0	9.0	
	Chocolates	2.0	175.0	9.0	
	Food Basket	2.0	103.0	8.0	
	Gift Card	1.0	61.0	7.0	
	Books	1.0	91.0	7.0	
	Brownies	1.0	57.0	5.0	
	Wrist Watches	1.0	93.0	4.0	
Tractor Supply Company	Lunch	2.0	170.0	17.0	
	Engraved Metal Pens	3.0	228.0	10.0	

Number of Records, Price and Quantity broken down by Recipient Name and Gift Name. Color shows count of Quantity.

Gifts Purchased by Clients

Recipient Name	Gift Name	Number of Records	Price	Quantity	Count of Quantity
Tractor Supply Company	Chocolates	2.0	132.0	10.0	<div><div></div><div>1</div><div>40</div></div>
	Pastries	1.0	84.0	8.0	
	Cookies	1.0	61.0	8.0	
	Brownies	1.0	90.0	5.0	
	Plants	1.0	69.0	4.0	
	Books	1.0	76.0	2.0	
	Beverages	1.0	83.0	1.0	
TransDigm Group	Engraved Metal Pens	2.0	180.0	15.0	
	Gift Card	1.0	83.0	8.0	
	Pastries	2.0	121.0	7.0	
	Meal Coupons	1.0	66.0	7.0	
	Lunch	2.0	123.0	7.0	
	Books	1.0	71.0	6.0	
	Wrist Watches	1.0	89.0	5.0	
	Food Basket	1.0	54.0	3.0	
	Plants	1.0	60.0	1.0	
	Cookies	1.0	89.0	1.0	
	Baseball Tickets	1.0	54.0	1.0	
TripAdvisor	Plants	3.0	187.0	22.0	
	Dinner	2.0	151.0	20.0	
	Gift Card	1.0	75.0	9.0	
	Pastries	1.0	86.0	6.0	
	Breakfast	1.0	95.0	4.0	
	Chocolates	1.0	59.0	2.0	
Twenty-First Century Fox Class A	Plants	3.0	199.0	17.0	
	Holiday Package	1.0	46.0	9.0	
	Baseball Tickets	2.0	189.0	7.0	
	Wrist Watches	1.0	53.0	6.0	
	Breakfast	1.0	58.0	5.0	
	Books	2.0	146.0	3.0	
Twenty-First Century Fox Class B	Brownies	3.0	206.0	11.0	
	Breakfast	2.0	126.0	11.0	
	Books	2.0	155.0	11.0	
	Plants	1.0	72.0	10.0	
	Gift Card	1.0	87.0	10.0	
	Food Basket	1.0	97.0	8.0	
	Lunch	1.0	58.0	5.0	
	Cookies	1.0	52.0	2.0	
	Beverages	1.0	67.0	2.0	
	Wrist Watches	1.0	95.0	1.0	
Tyson Foods	Food Basket	3.0	152.0	20.0	

Number of Records, Price and Quantity broken down by Recipient Name and Gift Name. Color shows count of Quantity.

Gifts Purchased by Clients

Recipient Name	Gift Name	Number of Records	Price	Quantity	Count of Quantity
Tyson Foods	Baseball Tickets	2.0	114.0	15.0	<div><div></div><div>1</div><div>40</div></div>
	Meal Coupons	1.0	83.0	10.0	
	Brownies	2.0	175.0	10.0	
	Wrist Watches	1.0	50.0	9.0	
	Engraved Metal Pens	1.0	77.0	7.0	
	Books	1.0	94.0	6.0	
	Gift Card	1.0	91.0	4.0	
	Cookies	1.0	61.0	4.0	
	Breakfast	1.0	96.0	4.0	
	Beverages	1.0	80.0	2.0	
U.S. Bancorp	Lunch	2.0	124.0	16.0	
	Gift Card	2.0	131.0	14.0	
	Brownies	1.0	62.0	10.0	
	Books	1.0	89.0	9.0	
	Breakfast	1.0	67.0	8.0	
	Meal Coupons	1.0	86.0	6.0	
	Holiday Package	1.0	76.0	6.0	
	Engraved Metal Pens	1.0	97.0	3.0	
	Chocolates	1.0	75.0	2.0	
UDR Inc	Holiday Package	1.0	60.0	10.0	
	Lunch	2.0	137.0	4.0	
	Gift Card	1.0	58.0	2.0	
	Meal Coupons	1.0	72.0	1.0	
Ulta Beauty	Holiday Package	2.0	129.0	12.0	
	Wrist Watches	3.0	165.0	11.0	
	Chocolates	1.0	75.0	9.0	
	Brownies	1.0	61.0	9.0	
	Books	1.0	58.0	9.0	
	Engraved Metal Pens	2.0	157.0	8.0	
	Dinner	1.0	78.0	8.0	
	Beverages	1.0	63.0	8.0	
	Food Basket	1.0	52.0	7.0	
	Meal Coupons	1.0	75.0	2.0	
	Plants	1.0	62.0	1.0	
Under Armour Class A	Books	3.0	232.0	22.0	
	Wrist Watches	2.0	124.0	11.0	
	Cookies	2.0	131.0	11.0	
	Chocolates	2.0	150.0	10.0	
	Baseball Tickets	1.0	48.0	10.0	
	Breakfast	2.0	119.0	8.0	
	Pastries	2.0	138.0	7.0	

Number of Records, Price and Quantity broken down by Recipient Name and Gift Name. Color shows count of Quantity.

Gifts Purchased by Clients

Recipient Name	Gift Name	Number of Records	Price	Quantity	Count of Quantity
Under Armour Class A	Holiday Package	1.0	71.0	6.0	<div><div></div><div>1</div><div>40</div></div>
	Engraved Metal Pens	1.0	56.0	6.0	
	Meal Coupons	1.0	74.0	4.0	
	Dinner	1.0	74.0	2.0	
Under Armour Class C	Engraved Metal Pens	3.0	178.0	22.0	
	Chocolates	2.0	147.0	20.0	
	Pastries	3.0	215.0	13.0	
	Gift Card	2.0	135.0	13.0	
	Wrist Watches	2.0	164.0	12.0	
	Dinner	1.0	98.0	10.0	
	Food Basket	2.0	185.0	8.0	
	Brownies	1.0	60.0	8.0	
	Books	1.0	49.0	7.0	
	Breakfast	1.0	99.0	6.0	
	Baseball Tickets	1.0	47.0	4.0	
	Meal Coupons	1.0	54.0	2.0	
	Beverages	1.0	75.0	2.0	
Union Pacific	Holiday Package	2.0	166.0	14.0	
	Food Basket	2.0	156.0	9.0	
	Engraved Metal Pens	1.0	87.0	8.0	
	Breakfast	1.0	83.0	8.0	
	Plants	1.0	76.0	3.0	
	Baseball Tickets	1.0	61.0	1.0	
United Continental Holdings	Gift Card	3.0	229.0	13.0	
	Chocolates	1.0	46.0	9.0	
	Cookies	1.0	77.0	8.0	
	Holiday Package	1.0	99.0	6.0	
	Plants	1.0	95.0	5.0	
	Pastries	1.0	93.0	4.0	
	Lunch	1.0	70.0	2.0	
United Health Group Inc.	Meal Coupons	2.0	153.0	18.0	
	Engraved Metal Pens	2.0	130.0	13.0	
	Books	1.0	74.0	10.0	
	Lunch	1.0	79.0	9.0	
	Chocolates	1.0	91.0	6.0	
	Beverages	1.0	51.0	3.0	
	Food Basket	1.0	52.0	2.0	
	Holiday Package	1.0	62.0	1.0	
	Gift Card	1.0	53.0	1.0	
United Parcel Service	Chocolates	2.0	129.0	17.0	
	Brownies	2.0	135.0	15.0	

Number of Records, Price and Quantity broken down by Recipient Name and Gift Name. Color shows count of Quantity.

Gifts Purchased by Clients

Recipient Name	Gift Name	Number of Records	Price	Quantity	Count of Quantity
United Parcel Service	Dinner	2.0	172.0	11.0	<div><div></div><div>1</div><div>40</div></div>
	Cookies	2.0	171.0	11.0	
	Books	1.0	49.0	10.0	
	Holiday Package	1.0	80.0	8.0	
	Plants	2.0	176.0	7.0	
	Engraved Metal Pens	1.0	61.0	6.0	
	Breakfast	1.0	54.0	6.0	
	Pastries	1.0	62.0	2.0	
	Beverages	1.0	98.0	2.0	
United Technologies	Wrist Watches	2.0	104.0	9.0	
	Holiday Package	2.0	168.0	9.0	
	Lunch	1.0	45.0	6.0	
	Cookies	1.0	71.0	4.0	
	Engraved Metal Pens	1.0	46.0	3.0	
	Books	1.0	80.0	2.0	
	Plants	1.0	50.0	1.0	
	Food Basket	1.0	71.0	1.0	
Unum Group	Beverages	2.0	131.0	15.0	
	Pastries	1.0	89.0	9.0	
	Meal Coupons	1.0	99.0	7.0	
	Food Basket	1.0	64.0	5.0	
	Engraved Metal Pens	1.0	67.0	3.0	
	Plants	1.0	59.0	2.0	
	Gift Card	1.0	66.0	2.0	
V.F. Corp	Books	1.0	93.0	10.0	
	Beverages	1.0	88.0	10.0	
	Holiday Package	2.0	100.0	9.0	
	Meal Coupons	1.0	63.0	8.0	
	Gift Card	1.0	79.0	8.0	
	Lunch	1.0	49.0	3.0	
	Cookies	1.0	51.0	3.0	
Valero Energy	Cookies	1.0	58.0	9.0	
	Baseball Tickets	2.0	167.0	9.0	
	Chocolates	1.0	49.0	8.0	
	Wrist Watches	1.0	93.0	7.0	
	Engraved Metal Pens	1.0	73.0	7.0	
	Books	1.0	64.0	7.0	
	Brownies	1.0	79.0	5.0	
	Holiday Package	1.0	52.0	2.0	
	Lunch	1.0	65.0	1.0	
Varian Medical	Dinner	2.0	104.0	15.0	

Number of Records, Price and Quantity broken down by Recipient Name and Gift Name. Color shows count of Quantity.

Gifts Purchased by Clients

Recipient Name	Gift Name	Number of Records	Price	Quantity	Count of Quantity
Varian Medical Systems	Brownies	1.0	88.0	8.0	<div><div></div><div>1</div><div>40</div></div>
	Breakfast	1.0	88.0	8.0	
	Chocolates	1.0	75.0	6.0	
	Books	1.0	82.0	1.0	
Ventas Inc	Wrist Watches	2.0	132.0	18.0	
	Dinner	2.0	133.0	16.0	
	Engraved Metal Pens	2.0	144.0	15.0	
	Lunch	2.0	106.0	13.0	
	Books	1.0	64.0	10.0	
	Beverages	1.0	75.0	10.0	
	Breakfast	1.0	95.0	9.0	
	Chocolates	1.0	82.0	6.0	
	Brownies	1.0	60.0	5.0	
	Baseball Tickets	1.0	57.0	4.0	
	Meal Coupons	1.0	88.0	2.0	
	Cookies	1.0	75.0	1.0	
Verisign Inc.	Food Basket	1.0	58.0	10.0	
	Dinner	1.0	65.0	9.0	
	Chocolates	2.0	161.0	9.0	
	Engraved Metal Pens	1.0	44.0	8.0	
	Meal Coupons	1.0	57.0	6.0	
	Breakfast	2.0	141.0	3.0	
	Beverages	1.0	72.0	2.0	
Verisk Analytics	Gift Card	2.0	101.0	11.0	
	Wrist Watches	1.0	80.0	10.0	
	Beverages	2.0	148.0	10.0	
	Baseball Tickets	1.0	88.0	10.0	
	Chocolates	3.0	262.0	9.0	
	Breakfast	1.0	82.0	7.0	
	Meal Coupons	1.0	92.0	4.0	
	Dinner	1.0	96.0	1.0	
Verizon Communications	Cookies	2.0	106.0	16.0	
	Books	1.0	87.0	9.0	
	Dinner	1.0	68.0	8.0	
	Plants	1.0	99.0	7.0	
	Food Basket	2.0	120.0	6.0	
	Beverages	1.0	99.0	6.0	
	Wrist Watches	1.0	56.0	5.0	
	Gift Card	1.0	97.0	4.0	
Vertex Pharmaceuticals Inc	Holiday Package	3.0	221.0	17.0	
	Wrist Watches	1.0	69.0	7.0	


Number of Records, Price and Quantity broken down by Recipient Name and Gift Name. Color shows count of Quantity.

Gifts Purchased by Clients

Recipient Name	Gift Name	Number of Records	Price	Quantity	Count of Quantity
Vertex Pharmaceuticals Inc	Pastries	1.0	86.0	6.0	<div><div></div><div>1</div><div>40</div></div>
	Plants	2.0	174.0	5.0	
	Breakfast	1.0	69.0	4.0	
	Dinner	1.0	65.0	3.0	
Viacom Inc.	Lunch	1.0	83.0	10.0	
	Food Basket	1.0	50.0	8.0	
	Holiday Package	1.0	80.0	5.0	
	Books	1.0	71.0	1.0	
Visa Inc.	Gift Card	3.0	201.0	21.0	
	Cookies	2.0	126.0	16.0	
	Dinner	2.0	117.0	15.0	
	Beverages	2.0	148.0	15.0	
	Breakfast	1.0	53.0	9.0	
	Lunch	1.0	91.0	8.0	
	Engraved Metal Pens	1.0	80.0	8.0	
	Holiday Package	1.0	54.0	6.0	
	Meal Coupons	1.0	50.0	5.0	
	Books	1.0	84.0	1.0	
Vornado Realty Trust	Lunch	3.0	199.0	23.0	
	Cookies	2.0	156.0	15.0	
	Gift Card	1.0	78.0	10.0	
	Holiday Package	1.0	86.0	8.0	
	Wrist Watches	1.0	91.0	6.0	
	Brownies	1.0	84.0	5.0	
	Chocolates	1.0	70.0	3.0	
	Meal Coupons	1.0	44.0	1.0	
Vulcan Materials	Breakfast	2.0	149.0	16.0	
	Plants	2.0	187.0	12.0	
	Holiday Package	1.0	45.0	7.0	
	Brownies	1.0	75.0	4.0	
	Dinner	1.0	91.0	1.0	
	Cookies	1.0	55.0	1.0	
Wal-Mart Stores	Books	3.0	269.0	22.0	
	Wrist Watches	3.0	238.0	18.0	
	Gift Card	2.0	185.0	14.0	
	Brownies	2.0	126.0	14.0	
	Plants	2.0	133.0	10.0	
	Holiday Package	2.0	136.0	6.0	
	Beverages	1.0	78.0	2.0	
Walgreens Boots Alliance	Cookies	4.0	292.0	15.0	
	Plants	2.0	118.0	11.0	

Number of Records, Price and Quantity broken down by Recipient Name and Gift Name. Color shows count of Quantity.

Gifts Purchased by Clients

Recipient Name	Gift Name	Number of Records	Price	Quantity	Count of Quantity
Walgreens Boots Alliance	Chocolates	1.0	73.0	10.0	1  40
	Books	1.0	81.0	9.0	
	Holiday Package	2.0	178.0	7.0	
	Breakfast	1.0	57.0	7.0	
	Food Basket	1.0	88.0	6.0	
	Wrist Watches	1.0	44.0	3.0	
Waste Management Inc.	Food Basket	3.0	254.0	24.0	
	Holiday Package	2.0	169.0	16.0	
	Plants	2.0	132.0	12.0	
	Beverages	1.0	82.0	9.0	
	Meal Coupons	2.0	174.0	8.0	
	Lunch	1.0	70.0	7.0	
	Engraved Metal Pens	1.0	44.0	6.0	
	Chocolates	1.0	69.0	5.0	
	Brownies	1.0	84.0	5.0	
Waters Corporation	Lunch	3.0	226.0	17.0	
	Cookies	2.0	134.0	16.0	
	Wrist Watches	1.0	86.0	10.0	
	Pastries	1.0	78.0	10.0	
	Baseball Tickets	1.0	86.0	9.0	
	Dinner	1.0	69.0	7.0	
	Holiday Package	1.0	55.0	5.0	
	Engraved Metal Pens	1.0	67.0	4.0	
	Meal Coupons	1.0	91.0	2.0	
Wec Energy Group Inc	Lunch	3.0	225.0	22.0	
	Gift Card	1.0	86.0	9.0	
	Books	1.0	66.0	9.0	
	Holiday Package	1.0	54.0	6.0	
	Engraved Metal Pens	2.0	164.0	6.0	
	Chocolates	1.0	55.0	5.0	
	Dinner	1.0	54.0	4.0	
Wells Fargo	Plants	4.0	366.0	15.0	
	Lunch	2.0	103.0	12.0	
	Pastries	1.0	77.0	10.0	
	Cookies	1.0	70.0	10.0	
	Baseball Tickets	1.0	70.0	7.0	
	Brownies	1.0	93.0	5.0	
	Books	1.0	48.0	1.0	
Welltower Inc.	Baseball Tickets	2.0	123.0	12.0	
	Pastries	1.0	84.0	9.0	
	Chocolates	1.0	56.0	8.0	

Number of Records, Price and Quantity broken down by Recipient Name and Gift Name. Color shows count of Quantity.

Gifts Purchased by Clients

Recipient Name	Gift Name	Number of Records	Price	Quantity	Count of Quantity
Welltower Inc.	Holiday Package	1.0	90.0	7.0	<div><div></div><div>1</div><div>40</div></div>
	Books	1.0	68.0	2.0	
	Lunch	1.0	93.0	1.0	
	Brownies	1.0	71.0	1.0	
Western Digital	Engraved Metal Pens	1.0	58.0	8.0	
	Food Basket	1.0	70.0	7.0	
	Cookies	2.0	164.0	6.0	
	Breakfast	1.0	50.0	6.0	
	Gift Card	1.0	89.0	4.0	
	Beverages	1.0	59.0	4.0	
	Pastries	1.0	91.0	3.0	
	Dinner	1.0	89.0	3.0	
	Baseball Tickets	1.0	77.0	3.0	
	Wrist Watches	1.0	83.0	2.0	
Western Union Co	Breakfast	1.0	72.0	10.0	
	Chocolates	2.0	145.0	9.0	
	Wrist Watches	1.0	92.0	8.0	
	Food Basket	2.0	148.0	8.0	
	Meal Coupons	1.0	96.0	7.0	
	Baseball Tickets	1.0	96.0	7.0	
	Cookies	2.0	147.0	6.0	
	Dinner	1.0	72.0	4.0	
	Holiday Package	1.0	99.0	3.0	
	Brownies	1.0	51.0	3.0	
	Beverages	1.0	94.0	1.0	
WestRock Company	Books	3.0	228.0	26.0	
	Dinner	2.0	120.0	19.0	
	Wrist Watches	1.0	76.0	9.0	
	Brownies	1.0	95.0	9.0	
	Chocolates	1.0	48.0	8.0	
	Meal Coupons	1.0	49.0	7.0	
	Baseball Tickets	1.0	88.0	7.0	
	Gift Card	1.0	51.0	5.0	
	Engraved Metal Pens	1.0	86.0	4.0	
	Pastries	1.0	51.0	3.0	
	Holiday Package	1.0	80.0	1.0	
Weyerhaeuser Corp	Meal Coupons	2.0	142.0	15.0	
	Food Basket	1.0	74.0	8.0	
	Beverages	2.0	115.0	6.0	
	Cookies	1.0	46.0	5.0	
	Plants	1.0	50.0	4.0	

Number of Records, Price and Quantity broken down by Recipient Name and Gift Name. Color shows count of Quantity.

Gifts Purchased by Clients

Recipient Name	Gift Name	Number of Records	Price	Quantity	Count of Quantity
Weyerhaeuser Corp	Breakfast	1.0	85.0	3.0	1  40
	Baseball Tickets	1.0	63.0	3.0	
	Pastries	1.0	79.0	1.0	
Whirlpool Corp	Engraved Metal Pens	2.0	182.0	10.0	
	Chocolates	1.0	52.0	10.0	
	Breakfast	1.0	88.0	9.0	
	Lunch	1.0	82.0	8.0	
	Holiday Package	3.0	159.0	8.0	
	Meal Coupons	2.0	92.0	4.0	
Williams Cos.	Books	2.0	158.0	18.0	
	Baseball Tickets	1.0	67.0	8.0	
	Food Basket	2.0	172.0	7.0	
	Holiday Package	1.0	92.0	4.0	
	Breakfast	1.0	64.0	3.0	
	Gift Card	1.0	66.0	1.0	
	Engraved Metal Pens	1.0	58.0	1.0	
Willis Towers Watson	Wrist Watches	3.0	250.0	16.0	
	Holiday Package	2.0	138.0	15.0	
	Books	1.0	96.0	10.0	
	Chocolates	1.0	59.0	9.0	
	Food Basket	1.0	64.0	7.0	
	Cookies	1.0	44.0	6.0	
	Brownies	1.0	54.0	6.0	
	Dinner	1.0	83.0	3.0	
Wyndham Worldwide	Plants	3.0	200.0	23.0	
	Engraved Metal Pens	2.0	124.0	11.0	
	Wrist Watches	1.0	95.0	10.0	
	Pastries	1.0	62.0	10.0	
	Dinner	1.0	74.0	10.0	
	Breakfast	2.0	152.0	10.0	
	Gift Card	1.0	53.0	8.0	
	Cookies	1.0	80.0	8.0	
	Baseball Tickets	1.0	83.0	8.0	
	Holiday Package	1.0	88.0	4.0	
	Books	1.0	54.0	4.0	
	Lunch	1.0	46.0	3.0	
	Meal Coupons	1.0	82.0	2.0	
	Brownies	1.0	64.0	1.0	
Wynn Resorts Ltd	Wrist Watches	2.0	167.0	18.0	
	Food Basket	3.0	196.0	17.0	
	Baseball Tickets	2.0	120.0	15.0	

Number of Records, Price and Quantity broken down by Recipient Name and Gift Name. Color shows count of Quantity.

Gifts Purchased by Clients

Recipient Name	Gift Name	Number of Records	Price	Quantity	Count of Quantity
Wynn Resorts Ltd	Meal Coupons	3.0	213.0	13.0	<div><div></div><div>1</div><div>40</div></div>
	Plants	1.0	59.0	9.0	
	Dinner	1.0	67.0	8.0	
	Books	1.0	52.0	8.0	
	Lunch	1.0	85.0	5.0	
	Gift Card	1.0	45.0	5.0	
	Breakfast	1.0	75.0	3.0	
	Engraved Metal Pens	1.0	45.0	2.0	
Xcel Energy Inc	Wrist Watches	4.0	316.0	26.0	
	Breakfast	1.0	79.0	9.0	
	Food Basket	1.0	70.0	8.0	
	Plants	2.0	124.0	7.0	
	Books	1.0	44.0	6.0	
	Baseball Tickets	1.0	65.0	5.0	
	Pastries	1.0	72.0	3.0	
	Meal Coupons	1.0	93.0	3.0	
Xerox Corp	Beverages	1.0	79.0	9.0	
	Pastries	1.0	65.0	8.0	
	Lunch	1.0	87.0	6.0	
	Engraved Metal Pens	2.0	126.0	6.0	
	Books	1.0	49.0	1.0	
Xilinx Inc	Plants	3.0	206.0	19.0	
	Engraved Metal Pens	3.0	233.0	16.0	
	Food Basket	2.0	157.0	13.0	
	Chocolates	2.0	129.0	12.0	
	Baseball Tickets	1.0	51.0	10.0	
	Holiday Package	1.0	91.0	8.0	
	Breakfast	1.0	66.0	8.0	
	Beverages	1.0	47.0	6.0	
	Gift Card	1.0	88.0	5.0	
	Meal Coupons	1.0	87.0	3.0	
	Books	1.0	76.0	2.0	
	Lunch	1.0	49.0	1.0	
	Cookies	1.0	84.0	1.0	
XL Capital	Dinner	4.0	305.0	28.0	
	Brownies	3.0	171.0	11.0	
	Pastries	1.0	67.0	9.0	
	Holiday Package	1.0	87.0	9.0	
	Cookies	2.0	182.0	8.0	
	Baseball Tickets	1.0	97.0	6.0	
	Books	1.0	47.0	2.0	

Number of Records, Price and Quantity broken down by Recipient Name and Gift Name. Color shows count of Quantity.

Gifts Purchased by Clients

Recipient Name	Gift Name	Number of Records	Price	Quantity	Count of Quantity
Xylem Inc.	Wrist Watches	3.0	215.0	20.0	1  40
	Books	2.0	154.0	17.0	
	Baseball Tickets	3.0	161.0	16.0	
	Dinner	1.0	73.0	8.0	
	Cookies	1.0	44.0	6.0	
	Brownies	1.0	54.0	6.0	
	Pastries	1.0	50.0	5.0	
	Meal Coupons	1.0	77.0	5.0	
	Food Basket	1.0	90.0	5.0	
	Plants	1.0	95.0	4.0	
	Lunch	1.0	84.0	3.0	
	Chocolates	1.0	54.0	3.0	
	Gift Card	1.0	80.0	2.0	
	Beverages	1.0	76.0	2.0	
	Engraved Metal Pens	1.0	64.0	1.0	
Yum! Brands Inc	Lunch	2.0	175.0	15.0	
	Pastries	1.0	84.0	10.0	
	Wrist Watches	1.0	99.0	9.0	
	Cookies	1.0	88.0	9.0	
	Breakfast	1.0	69.0	5.0	
	Dinner	1.0	80.0	1.0	
	Chocolates	1.0	64.0	1.0	
Zimmer Biomet Holdings	Breakfast	2.0	103.0	11.0	
	Engraved Metal Pens	1.0	51.0	10.0	
	Baseball Tickets	2.0	159.0	10.0	
	Food Basket	3.0	243.0	8.0	
	Cookies	1.0	88.0	8.0	
	Books	1.0	55.0	8.0	
	Lunch	1.0	76.0	2.0	
	Beverages	1.0	59.0	2.0	
	Plants	1.0	50.0	1.0	
	Brownies	1.0	51.0	1.0	
Zions Bancorp	Brownies	3.0	237.0	17.0	
	Pastries	2.0	147.0	16.0	
	Gift Card	2.0	151.0	14.0	
	Meal Coupons	1.0	64.0	10.0	
	Engraved Metal Pens	2.0	124.0	10.0	
	Cookies	1.0	60.0	10.0	
	Books	1.0	89.0	8.0	
	Chocolates	2.0	129.0	4.0	
	Beverages	1.0	45.0	3.0	

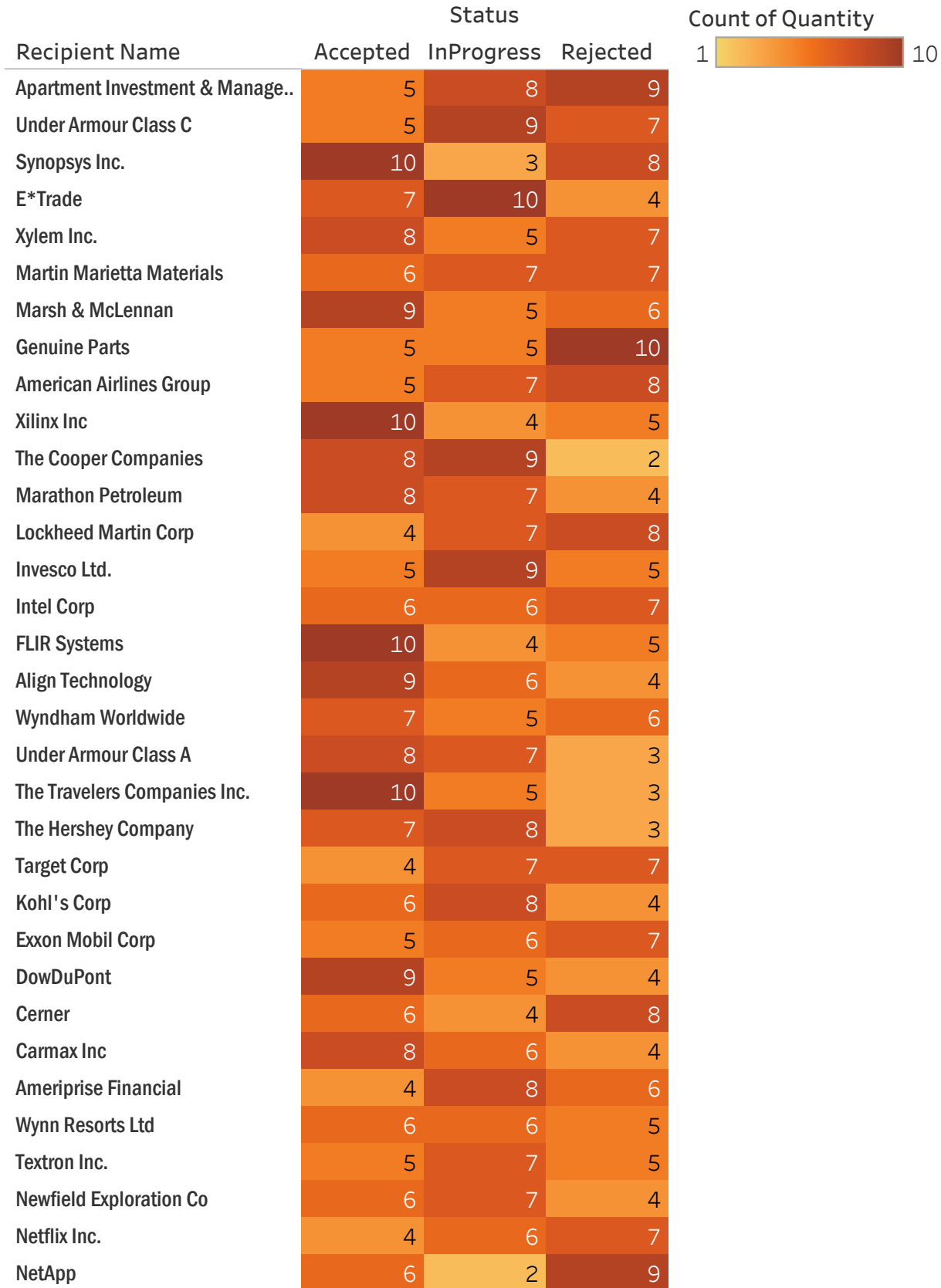
Number of Records, Price and Quantity broken down by Recipient Name and Gift Name. Color shows count of Quantity.

Gifts Purchased by Clients

Recipient Name	Gift Name	Number of Records	Price	Quantity	Count of Quantity
Zions Bancorp	Wrist Watches	1.0	94.0	2.0	<div><div></div><div>1</div><div>40</div></div>
Zoetis	Dinner	3.0	234.0	18.0	
	Gift Card	1.0	50.0	10.0	
	Lunch	1.0	89.0	9.0	
	Engraved Metal Pens	1.0	66.0	9.0	
	Brownies	1.0	47.0	8.0	
	Wrist Watches	1.0	98.0	7.0	
	Pastries	1.0	54.0	5.0	
	Holiday Package	1.0	85.0	1.0	

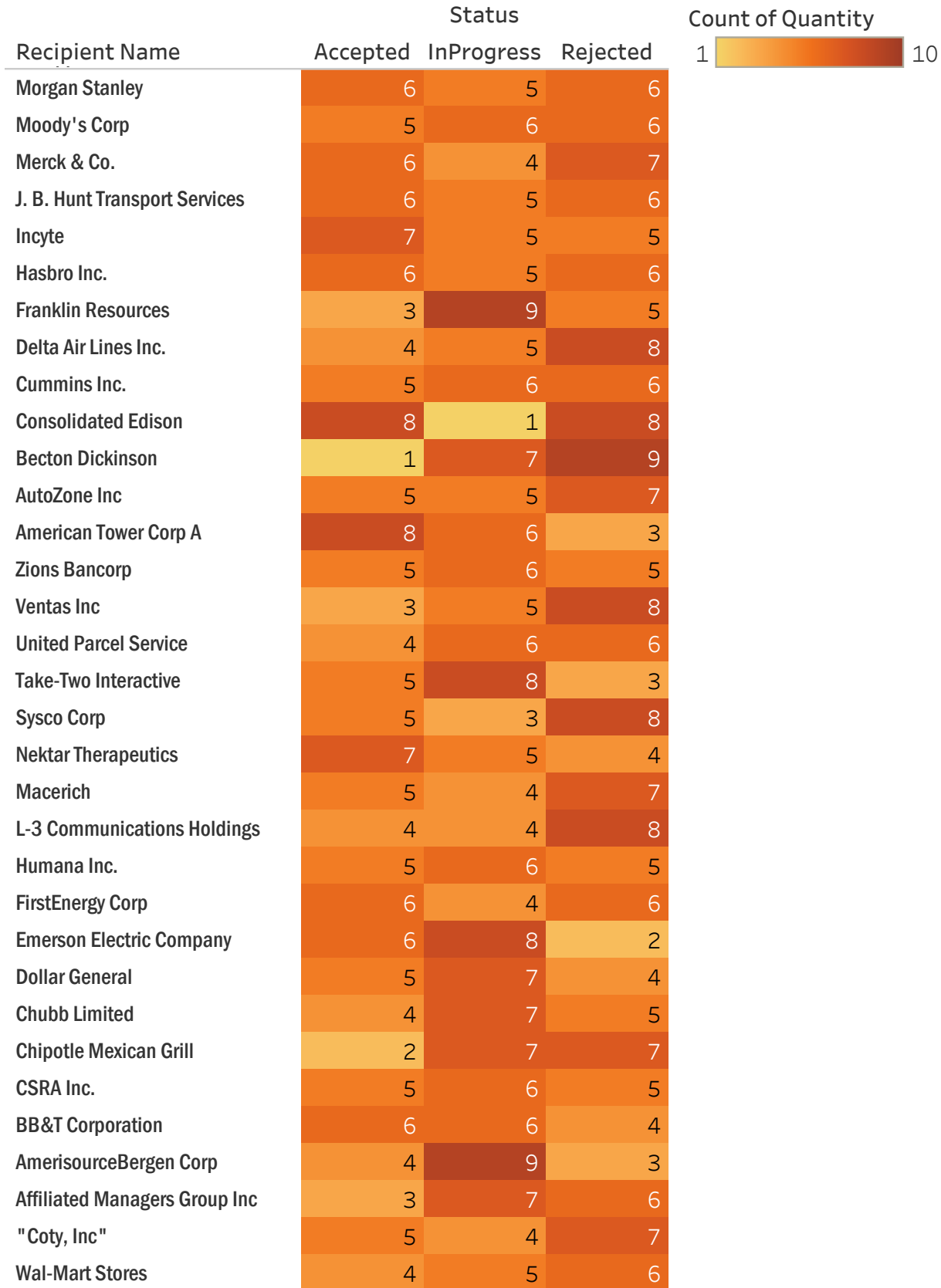
Number of Records, Price and Quantity broken down by Recipient Name and Gift Name. Color shows count of Quantity.

Gift Invitation Status



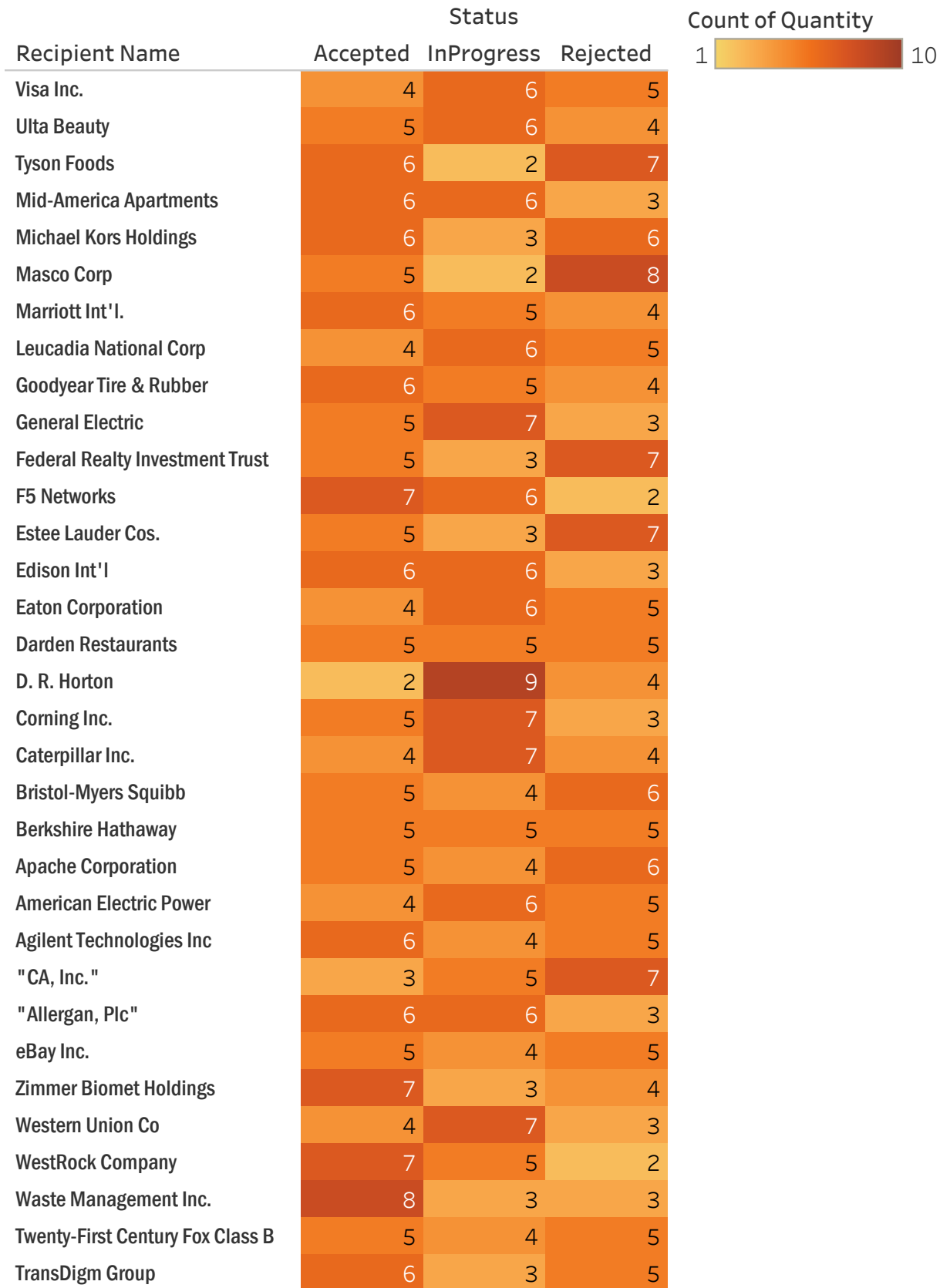
Count of Quantity broken down by Status vs. Recipient Name.
 Color shows count of Quantity. The marks are labeled by count of Quantity.

Gift Invitation Status



Count of Quantity broken down by Status vs. Recipient Name.
 Color shows count of Quantity. The marks are labeled by count of Quantity.

Gift Invitation Status



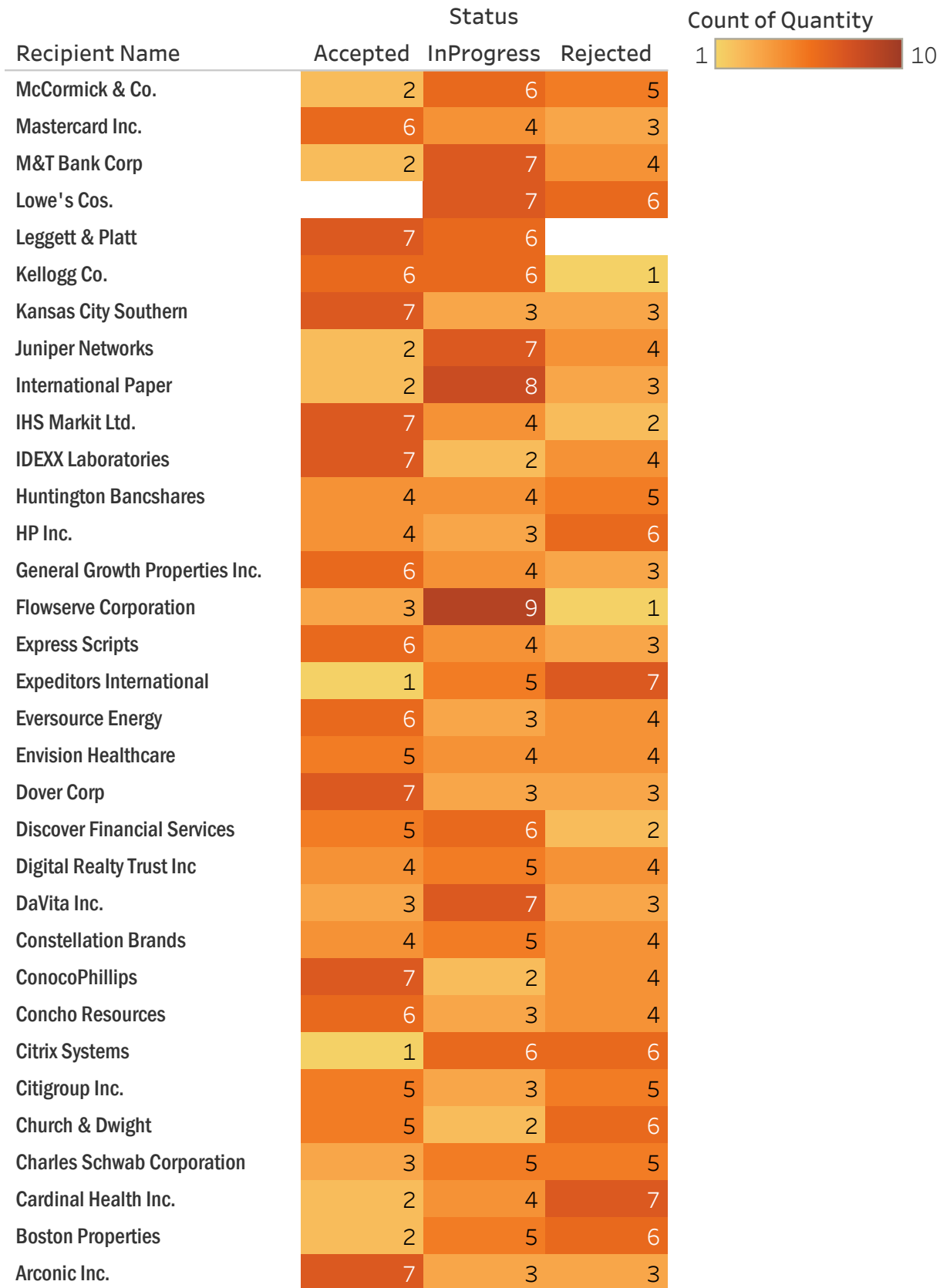
Count of Quantity broken down by Status vs. Recipient Name.
 Color shows count of Quantity. The marks are labeled by count of Quantity.

Gift Invitation Status



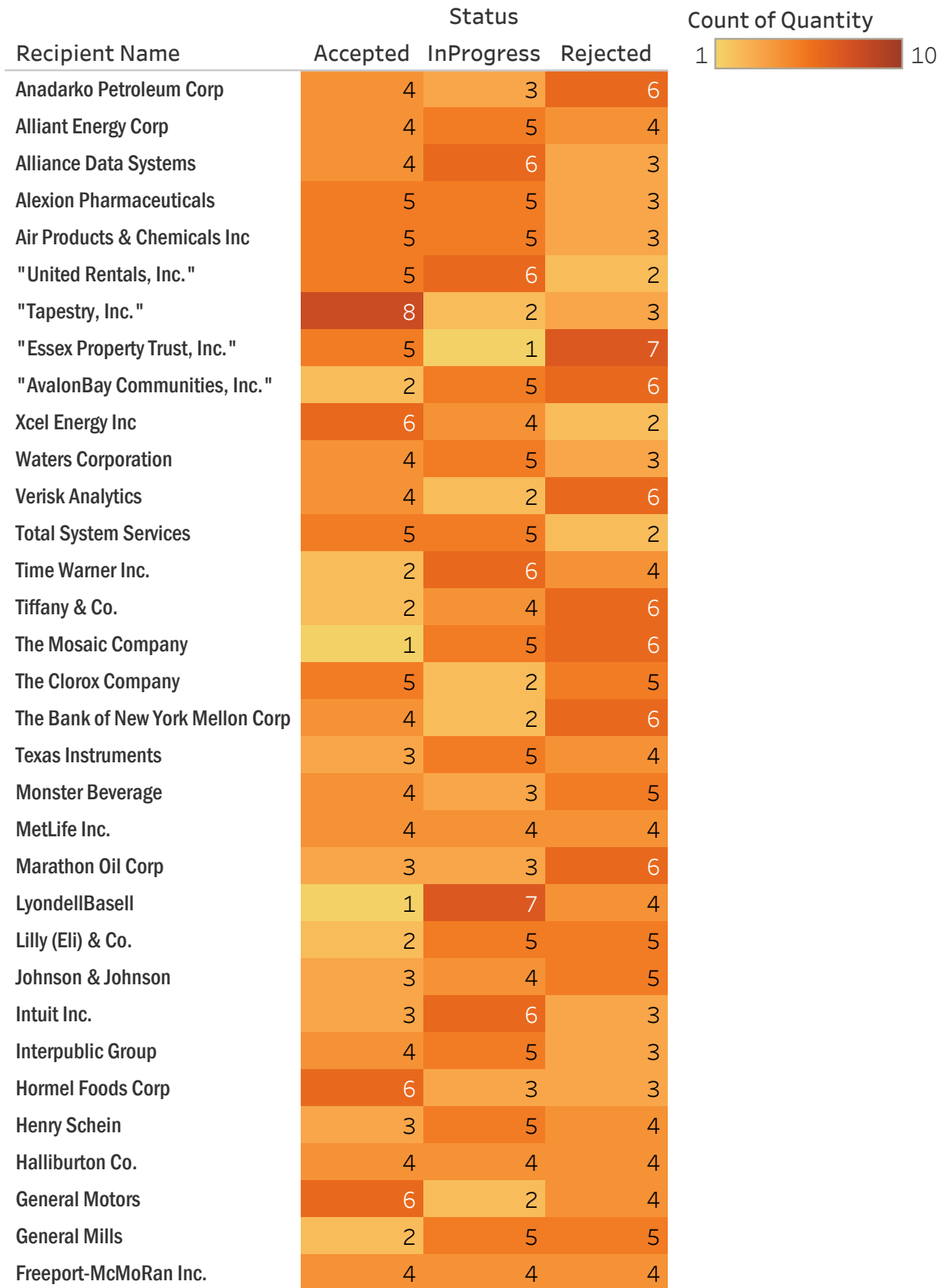
Count of Quantity broken down by Status vs. Recipient Name.
 Color shows count of Quantity. The marks are labeled by count of Quantity.

Gift Invitation Status



Count of Quantity broken down by Status vs. Recipient Name.
Color shows count of Quantity. The marks are labeled by count of Quantity.

Gift Invitation Status



Count of Quantity broken down by Status vs. Recipient Name.
 Color shows count of Quantity. The marks are labeled by count of Quantity.

Gift Invitation Status

Recipient Name	Status			Count of Quantity
	Accepted	InProgress	Rejected	
Fortune Brands Home & Security	5	4	3	1
Ford Motor	5	4	3	
Fidelity National Information Servi..	4	4	4	1
Extra Space Storage	4	3	5	
Expedia Inc.	4	2	6	1
Exelon Corp	2	4	6	
EOG Resources		6	6	1
Dr Pepper Snapple Group	2	3	7	
Dish Network	4	4	4	1
Dentsply Sirona	4	3	5	
Deere & Co.	5	3	4	1
DTE Energy Co.	4	4	4	
Crown Castle International Corp	4	6	2	1
Comcast Corp	2	3	7	
Cisco Systems	3	4	5	1
CenterPoint Energy	2	6	4	
Carnival Corp	1	5	6	1
Cadence Design Systems	5	3	4	
CIGNA Corp	4	2	6	1
CF Industries Holdings Inc	3	6	3	
C. H. Robinson Worldwide	3	3	6	1
Block H&R	4	4	4	
Best Buy Co. Inc.	4	5	3	1
Ball Corp	3	4	5	
Autodesk Inc.	4	2	6	1
Arthur J. Gallagher & Co.	5	3	4	
Alphabet Inc Class C	3	4	5	1
Allegion	4	8		
Albemarle Corp	7	4	1	1
Abbott Laboratories	4	7	1	
AbbVie Inc.	5	4	3	1
"Nasdaq, Inc."	6	2	4	
Willis Towers Watson	4	4	3	1

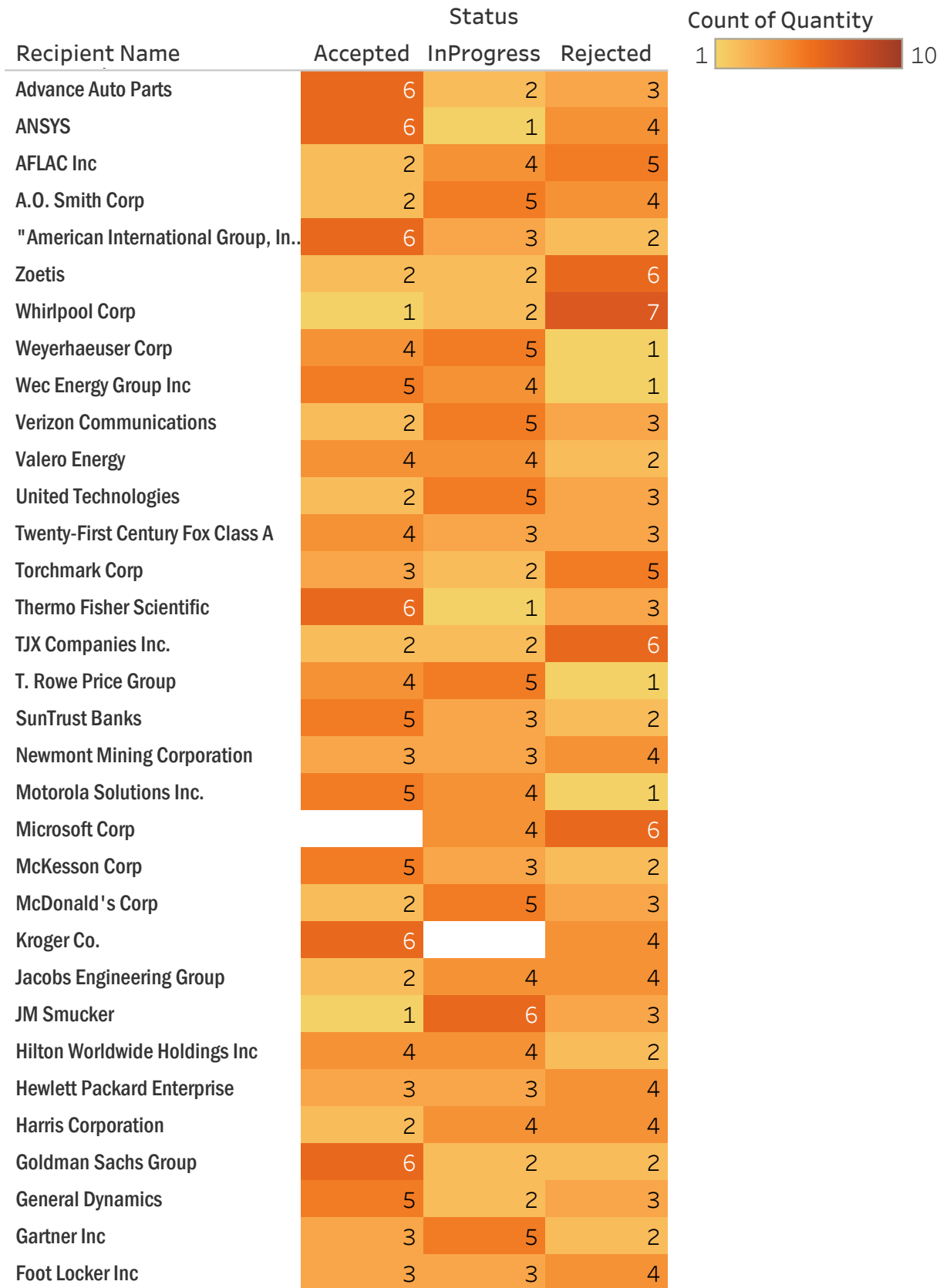
Count of Quantity broken down by Status vs. Recipient Name.
 Color shows count of Quantity. The marks are labeled by count of Quantity.

Gift Invitation Status



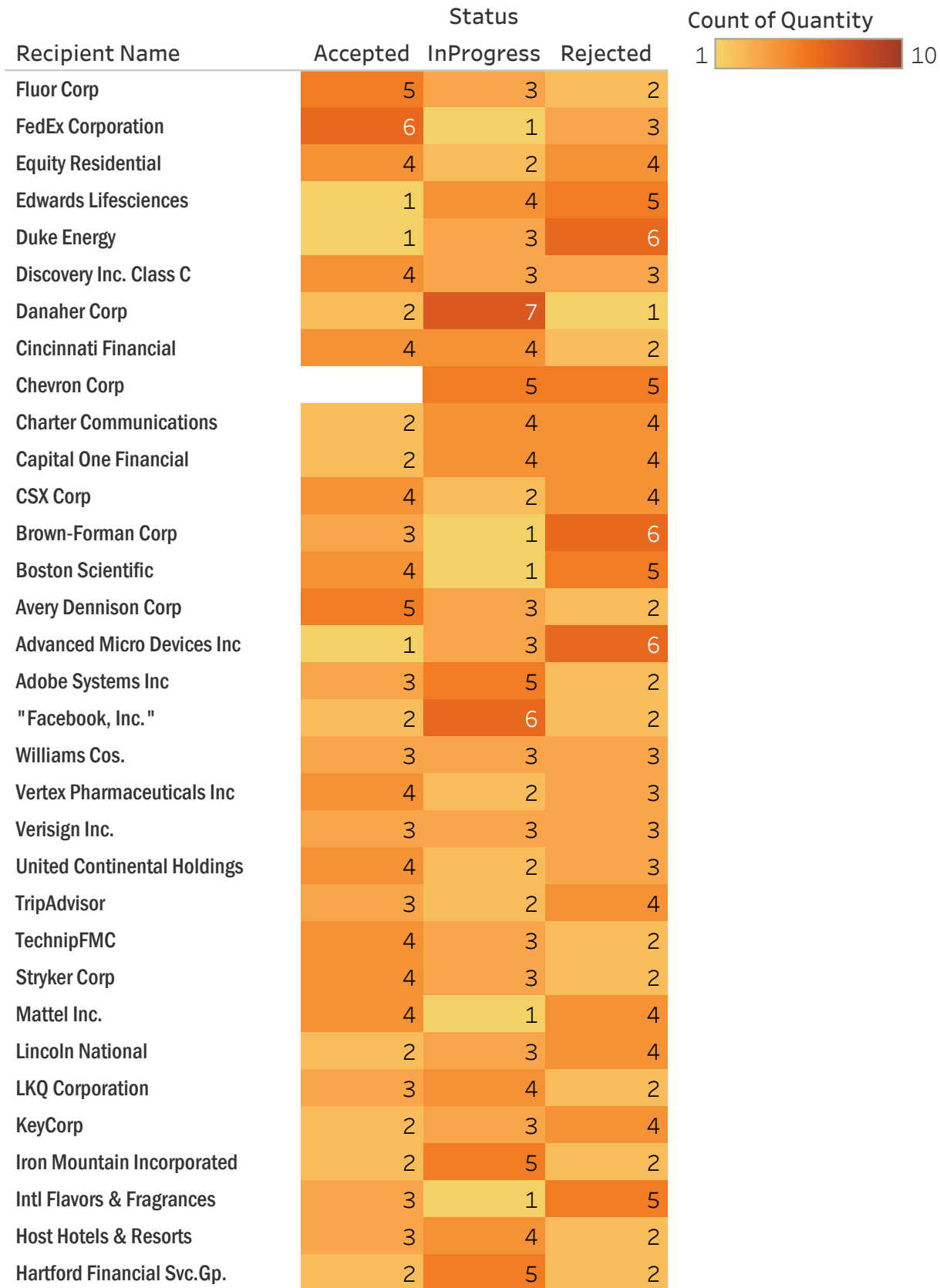
Count of Quantity broken down by Status vs. Recipient Name.
 Color shows count of Quantity. The marks are labeled by count of Quantity.

Gift Invitation Status



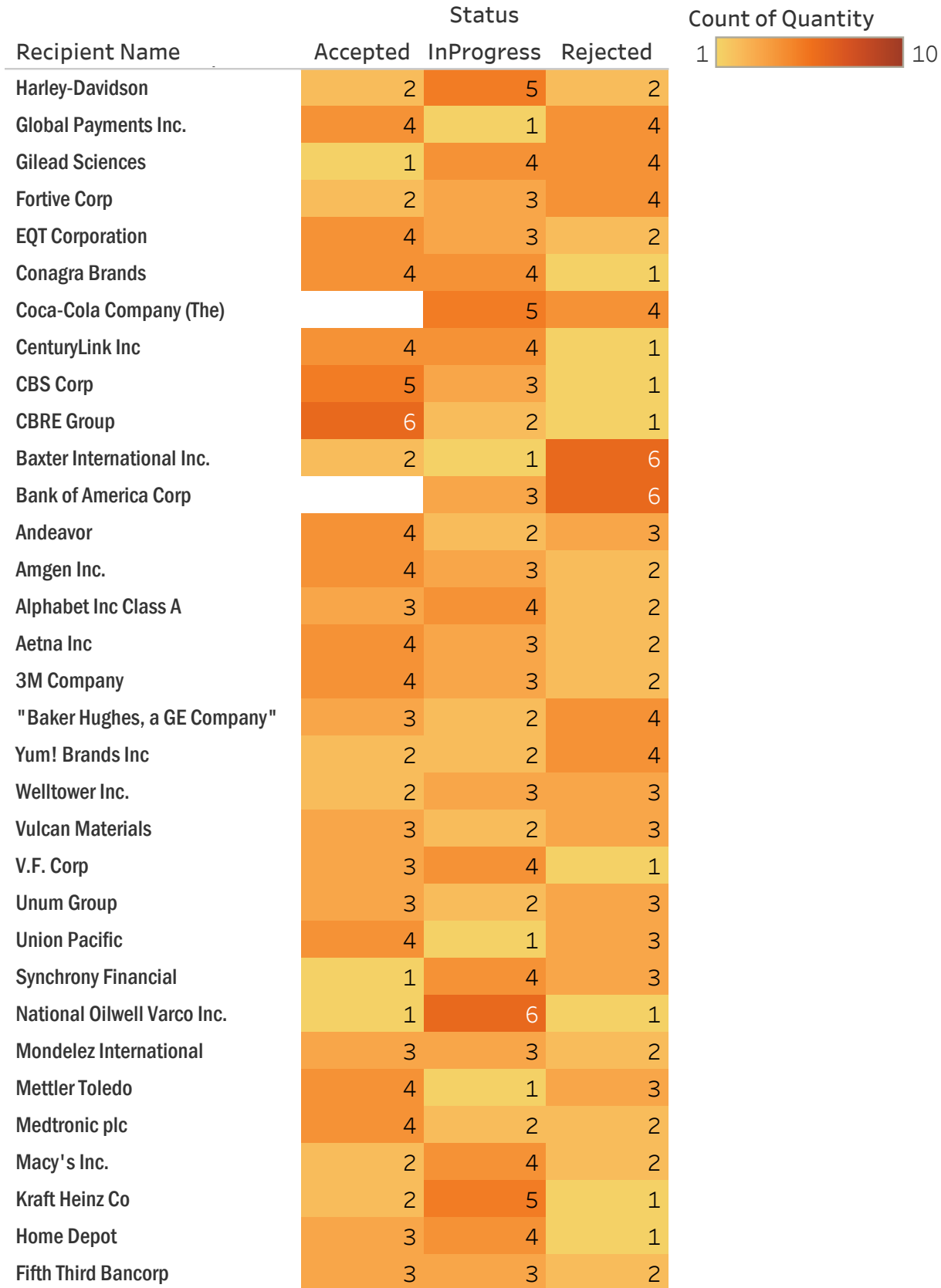
Count of Quantity broken down by Status vs. Recipient Name.
 Color shows count of Quantity. The marks are labeled by count of Quantity.

Gift Invitation Status



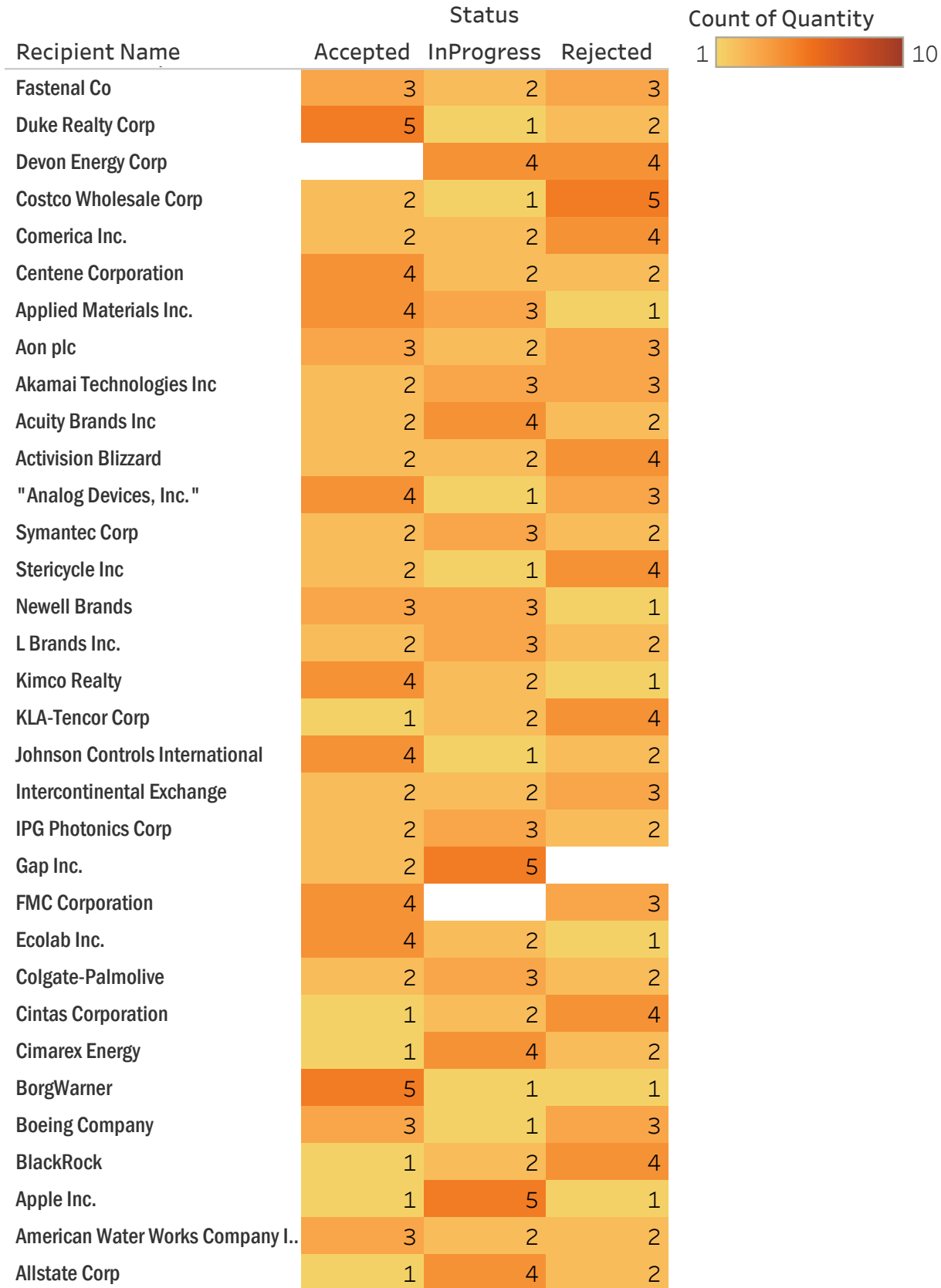
Count of Quantity broken down by Status vs. Recipient Name.
 Color shows count of Quantity. The marks are labeled by count of Quantity.

Gift Invitation Status




Count of Quantity broken down by Status vs. Recipient Name.
 Color shows count of Quantity. The marks are labeled by count of Quantity.

Gift Invitation Status



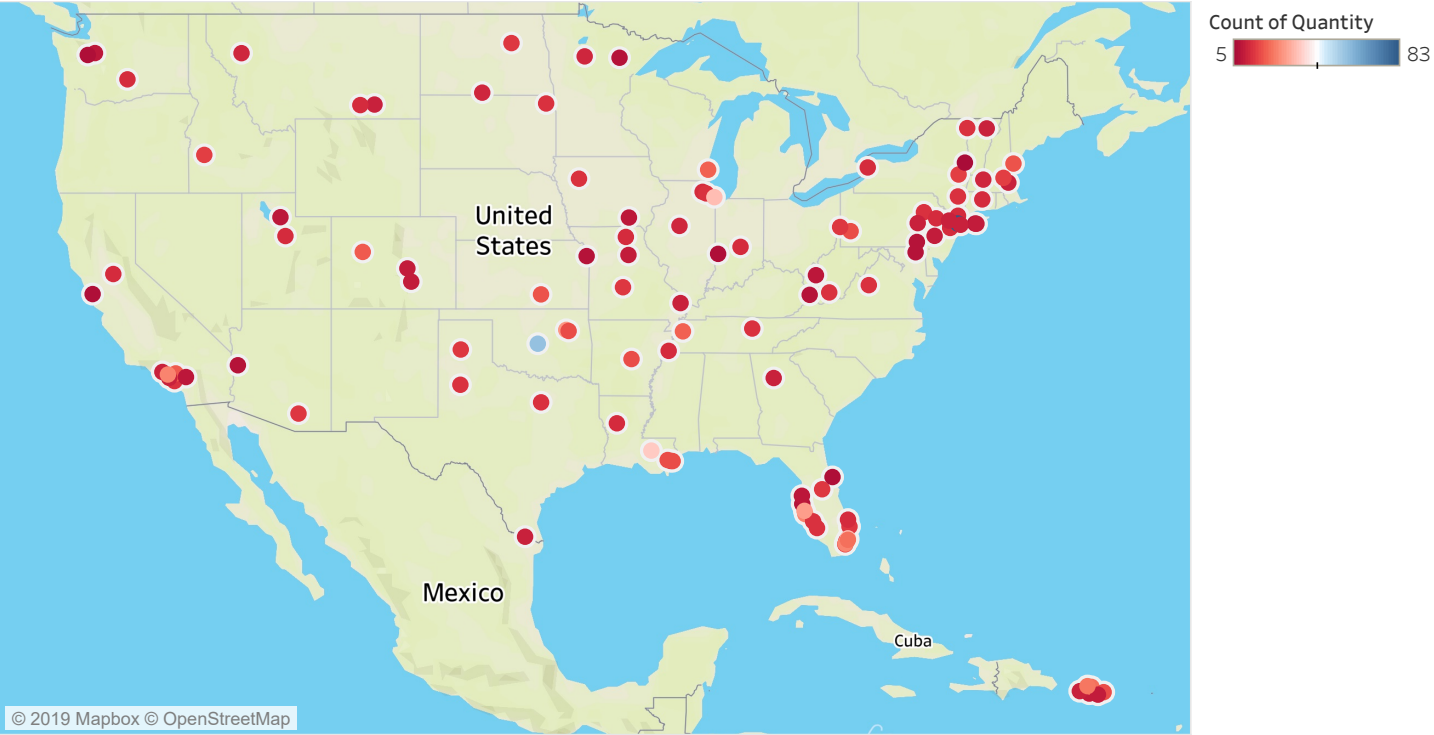
Count of Quantity broken down by Status vs. Recipient Name.
 Color shows count of Quantity. The marks are labeled by count of Quantity.

Gift Invitation Status

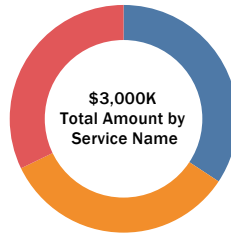


Count of Quantity broken down by Status vs. Recipient Name.
 Color shows count of Quantity. The marks are labeled by count of Quantity.

Recipient Geography Location



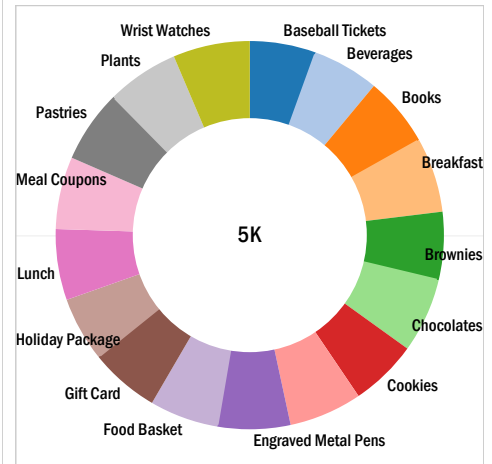
Map based on Longitude (generated) and Latitude (generated). Color shows count of Quantity. Details are shown for Recipient City. The view is filtered on Latitude (generated) and Longitude (generated). The Latitude (generated) filter keeps non-Null values only. The Longitude (generated) filter keeps non-Null values only.



Service Name

- Measurement and Tracking
- One to One Gifting
- Swag Select

Gift Types



Gifts Purchased by Clients

Recipient Name	Gift Name	Number of Records	Price	Quantity
3M Company	Meal Coupo..	2.0	126.0	1
	Books	2.0	129.0	
	Cookies	1.0	65.0	
	Beverages	1.0	71.0	
	Wrist Watc..	1.0	66.0	
	Breakfast	1.0	85.0	
	Holiday Pac..	1.0	91.0	
"Allergan, Plc"	Dinner	3.0	171.0	2
	Chocolates	3.0	206.0	2
	Holiday Pac..	2.0	170.0	1
	Lunch	1.0	76.0	
	Pastries	1.0	69.0	
	Books	1.0	77.0	
	Plants	1.0	77.0	
	Meal Coupo..	1.0	64.0	
	Wrist Watc..	1.0	95.0	
	Cookies	1.0	58.0	
	Chocolates	3.0	218.0	1
"American In..				

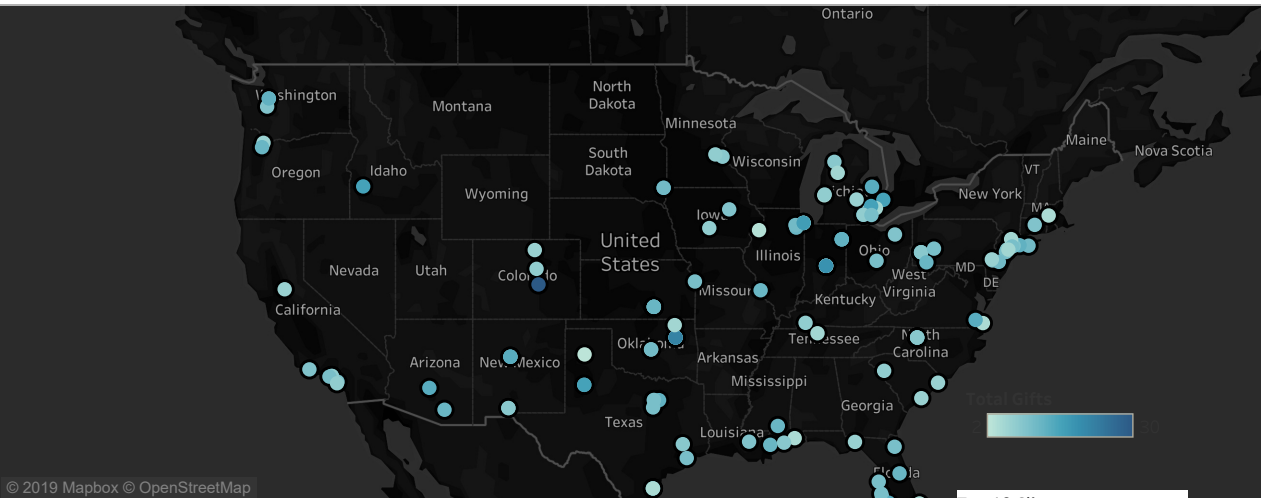
Gift Invitation Status

Recipient Name	Accepted	InProgress	Rejected
Apartment Investme..	5	8	
Under Armour Class ..	5	9	
Synopsys Inc.	10	3	
E*Trade	7	10	
Xylem Inc.	8	5	
Martin Marietta Mat..	6	7	
Marsh & McLennan	9	5	
Genuine Parts	5	5	1
American Airlines Gr..	5	7	
Xilinx Inc	10	4	
The Cooper Compan..	8	9	
Marathon Petroleum	8	7	
Lockheed Martin Co..	4	7	
Invesco Ltd.	5	9	
Intel Corp	6	6	
FLIR Systems	10	4	
Align Technology	9	6	

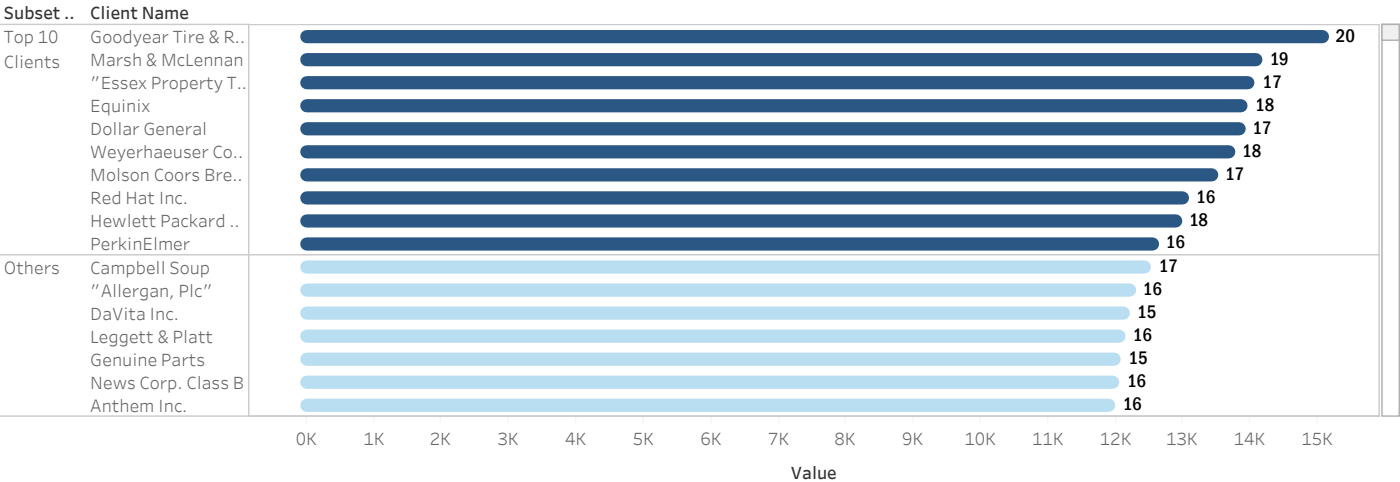


Gifts Dashboard

Client Geographical Location



Top N Clients by Total Amount








































































































Total Number of Gifts Accepted by Recipient

Recipient Name	Isconverted			Count of Quantity		
	Maybe	No	Yes	1	2	4
3M Company	<div></div> 3	<div></div> 2	<div></div> 4			
"Allergan, Plc"	<div></div> 6	<div></div> 3	<div></div> 6			
"American International ..	<div></div> 3	<div></div> 2	<div></div> 6			
"Analog Devices, Inc."	<div></div> 1	<div></div> 3	<div></div> 4			
"AvalonBay Communities..	<div></div> 5	<div></div> 6	<div></div> 2			
"Baker Hughes, a GE Com..	<div></div> 2	<div></div> 4	<div></div> 3			
"CA, Inc."	<div></div> 5	<div></div> 7	<div></div> 3			
"Coty, Inc"	<div></div> 4	<div></div> 7	<div></div> 5			
"Essex Property Trust, In..	<div></div> 1	<div></div> 7	<div></div> 5			
"Facebook, Inc."	<div></div> 6	<div></div> 2	<div></div> 2			
"Nasdaq, Inc."	<div></div> 2	<div></div> 4	<div></div> 6			
"Tapestry, Inc."	<div></div> 2	<div></div> 3	<div></div> 8			
"United Rentals, Inc."	<div></div> 6	<div></div> 2	<div></div> 5			
"Universal Health Service..	<div></div> 1	<div></div> 2	<div></div> 4			
A.O. Smith Corp	<div></div> 5	<div></div> 4	<div></div> 2			
Abbott Laboratories	<div></div> 7	<div></div> 1	<div></div> 4			
AbbVie Inc.	<div></div> 4	<div></div> 3	<div></div> 5			
Accenture plc	<div></div> 5	<div></div> 4	<div></div> 5			
Activision Blizzard	<div></div> 2	<div></div> 4	<div></div> 2			
Acuity Brands Inc	<div></div> 4	<div></div> 2	<div></div> 2			
Adobe Systems Inc	<div></div> 5	<div></div> 2	<div></div> 3			
Advance Auto Parts	<div></div> 2	<div></div> 3	<div></div> 6			
Advanced Micro Devices I..	<div></div> 3	<div></div> 6	<div></div> 1			
AES Corp	<div></div> 4	<div></div> 5	<div></div> 5			
Aetna Inc	<div></div> 3	<div></div> 2	<div></div> 4			
Affiliated Managers Grou..	<div></div> 7	<div></div> 6	<div></div> 3			
AFLAC Inc	<div></div> 4	<div></div> 5	<div></div> 2			
Agilent Technologies Inc	<div></div> 4	<div></div> 5	<div></div> 6			
Air Products & Chemicals I..	<div></div> 5	<div></div> 3	<div></div> 5			
Akamai Technologies Inc	<div></div> 3	<div></div> 3	<div></div> 2			
Alaska Air Group Inc	<div></div> 4	<div></div> 4	<div></div> 6			
Albemarle Corp	<div></div> 4	<div></div> 1	<div></div> 7			
Alexandria Real Estate Eq..		<div></div> 4	<div></div> 2			



























































































































Status (color) and count of Quantity (size) broken down by Isconverted vs. Recipient Name.

Total Number of Gifts Accepted by Recipient

Recipient Name	Isconverted			Count of Quantity	
	Maybe	No	Yes		
Alexion Pharmaceuticals	 5	 3	 5	 1	 2
Align Technology	 6	 4	 9	 4	 6
Allegion	 8		 4	 8	 10
Alliance Data Systems	 6	 3	 4		
Alliant Energy Corp	 5	 4	 4		
Allstate Corp	 4	 2	 1		
Alphabet Inc Class A	 4	 2	 3		
Alphabet Inc Class C	 4	 5	 3		
Altria Group Inc	 5	 2	 4		
Amazon.com Inc.		 4			
Ameren Corp	 3	 2	 6		
American Airlines Group	 7	 8	 5		
American Electric Power	 6	 5	 4		
American Express Co	 2	 5	 4		
American Tower Corp A	 6	 3	 8		
American Water Works Co..	 2	 2	 3		
Ameriprise Financial	 8	 6	 4		
AmerisourceBergen Corp	 9	 3	 4		
AMETEK Inc.	 6	 4	 4		
Amgen Inc.	 3	 2	 4		
Amphenol Corp	 2	 8	 1		
Anadarko Petroleum Corp	 3	 6	 4		
Andeavor	 2	 3	 4		
ANSYS	 1	 4	 6		
Anthem Inc.	 4	 3	 4		
Aon plc	 2	 3	 3		
Apache Corporation	 4	 6	 5		
Apartment Investment & ..	 8	 9	 5		
Apple Inc.	 5	 1	 1		
Applied Materials Inc.	 3	 1	 4		
Aptiv Plc	 3	 1	 2		
Archer-Daniels-Midland Co	 2	 3			
Arconic Inc.	 3	 3	 7		

Status (color) and count of Quantity (size) broken down by Isconverted vs. Recipient Name.

Total Number of Gifts Accepted by Recipient

Recipient Name	Isconverted			Count of Quantity		
	Maybe	No	Yes	1	2	4
Arthur J. Gallagher & Co.	 3	 4	 5			
Assurant Inc.	 1	 2	 1			
AT&T Inc.	 3	 1	 2			
Autodesk Inc.	 2	 6	 4			
Automatic Data Processing	 3	 6	 5			
AutoZone Inc	 5	 7	 5			
Avery Dennison Corp	 3	 2	 5			
Ball Corp	 4	 5	 3			
Bank of America Corp	 3	 6				
Baxter International Inc.	 1	 6	 2			
BB&T Corporation	 6	 4	 6			
Becton Dickinson	 7	 9	 1			
Berkshire Hathaway	 5	 5	 5			
Best Buy Co. Inc.	 5	 3	 4			
Biogen Inc.	 5	 2	 4			
BlackRock	 2	 4	 1			
Block H&R	 4	 4	 4			
Boeing Company	 1	 3	 3			
Booking Holdings Inc	 5	 3	 3			
BorgWarner	 1	 1	 5			
Boston Properties	 5	 6	 2			
Boston Scientific	 1	 5	 4			
Brighthouse Financial Inc	 5	 4	 2			
Bristol-Myers Squibb	 4	 6	 5			
Broadcom	 4	 3	 4			
Brown-Forman Corp	 1	 6	 3			
C. H. Robinson Worldwide	 3	 6	 3			
Cabot Oil & Gas	 2	 4	 5			
Cadence Design Systems	 3	 4	 5			
Campbell Soup	 3	 4	 7			
Capital One Financial	 4	 4	 2			
Cardinal Health Inc.	 4	 7	 2			
Carmax Inc	 6	 4	 8			

Status (color) and count of Quantity (size) broken down by Isconverted vs. Recipient Name.

Total Number of Gifts Accepted by Recipient

Recipient Name	Isconverted			Count of Quantity	
	Maybe	No	Yes	1	2
Carnival Corp	<div><div></div></div> 5	<div><div></div></div> 6	<div><div></div></div> 1	<div><div></div></div>	<div><div></div></div>
Caterpillar Inc.	<div><div></div></div> 7	<div><div></div></div> 4	<div><div></div></div> 4	<div><div></div></div>	<div><div></div></div>
Cboe Global Markets	<div><div></div></div> 5	<div><div></div></div> 3	<div><div></div></div> 3	<div><div></div></div>	<div><div></div></div>
CBRE Group	<div><div></div></div> 2	<div><div></div></div> 1	<div><div></div></div> 6	<div><div></div></div>	<div><div></div></div>
CBS Corp	<div><div></div></div> 3	<div><div></div></div> 1	<div><div></div></div> 5	<div><div></div></div>	<div><div></div></div>
Celgene Corp	<div><div></div></div> 4	<div><div></div></div> 5	<div><div></div></div> 2	<div><div></div></div>	<div><div></div></div>
Centene Corporation	<div><div></div></div> 2	<div><div></div></div> 2	<div><div></div></div> 4	<div><div></div></div>	<div><div></div></div>
CenterPoint Energy	<div><div></div></div> 6	<div><div></div></div> 4	<div><div></div></div> 2	<div><div></div></div>	<div><div></div></div>
CenturyLink Inc	<div><div></div></div> 4	<div><div></div></div> 1	<div><div></div></div> 4	<div><div></div></div>	<div><div></div></div>
Cerner	<div><div></div></div> 4	<div><div></div></div> 8	<div><div></div></div> 6	<div><div></div></div>	<div><div></div></div>
CF Industries Holdings Inc	<div><div></div></div> 6	<div><div></div></div> 3	<div><div></div></div> 3	<div><div></div></div>	<div><div></div></div>
Charles Schwab Corporati..	<div><div></div></div> 5	<div><div></div></div> 5	<div><div></div></div> 3	<div><div></div></div>	<div><div></div></div>
Charter Communications	<div><div></div></div> 4	<div><div></div></div> 4	<div><div></div></div> 2	<div><div></div></div>	<div><div></div></div>
Chevron Corp	<div><div></div></div> 5	<div><div></div></div> 5		<div><div></div></div>	<div><div></div></div>
Chipotle Mexican Grill	<div><div></div></div> 7	<div><div></div></div> 7	<div><div></div></div> 2	<div><div></div></div>	<div><div></div></div>
Chubb Limited	<div><div></div></div> 7	<div><div></div></div> 5	<div><div></div></div> 4	<div><div></div></div>	<div><div></div></div>
Church & Dwight	<div><div></div></div> 2	<div><div></div></div> 6	<div><div></div></div> 5	<div><div></div></div>	<div><div></div></div>
CIGNA Corp	<div><div></div></div> 2	<div><div></div></div> 6	<div><div></div></div> 4	<div><div></div></div>	<div><div></div></div>
Cimarex Energy	<div><div></div></div> 4	<div><div></div></div> 2	<div><div></div></div> 1	<div><div></div></div>	<div><div></div></div>
Cincinnati Financial	<div><div></div></div> 4	<div><div></div></div> 2	<div><div></div></div> 4	<div><div></div></div>	<div><div></div></div>
Cintas Corporation	<div><div></div></div> 2	<div><div></div></div> 4	<div><div></div></div> 1	<div><div></div></div>	<div><div></div></div>
Cisco Systems	<div><div></div></div> 4	<div><div></div></div> 5	<div><div></div></div> 3	<div><div></div></div>	<div><div></div></div>
Citigroup Inc.	<div><div></div></div> 3	<div><div></div></div> 5	<div><div></div></div> 5	<div><div></div></div>	<div><div></div></div>
Citizens Financial Group	<div><div></div></div> 6	<div><div></div></div> 4	<div><div></div></div> 4	<div><div></div></div>	<div><div></div></div>
Citrix Systems	<div><div></div></div> 6	<div><div></div></div> 6	<div><div></div></div> 1	<div><div></div></div>	<div><div></div></div>
CME Group Inc.	<div><div></div></div> 2		<div><div></div></div> 1	<div><div></div></div>	<div><div></div></div>
CMS Energy	<div><div></div></div> 3	<div><div></div></div> 5	<div><div></div></div> 3	<div><div></div></div>	<div><div></div></div>
Coca-Cola Company (The)	<div><div></div></div> 5	<div><div></div></div> 4		<div><div></div></div>	<div><div></div></div>
Cognizant Technology Sol..	<div><div></div></div> 2	<div><div></div></div> 5	<div><div></div></div> 7	<div><div></div></div>	<div><div></div></div>
Colgate-Palmolive	<div><div></div></div> 3	<div><div></div></div> 2	<div><div></div></div> 2	<div><div></div></div>	<div><div></div></div>
Comcast Corp	<div><div></div></div> 3	<div><div></div></div> 7	<div><div></div></div> 2	<div><div></div></div>	<div><div></div></div>
Comerica Inc.	<div><div></div></div> 2	<div><div></div></div> 4	<div><div></div></div> 2	<div><div></div></div>	<div><div></div></div>
Conagra Brands	<div><div></div></div> 4	<div><div></div></div> 1	<div><div></div></div> 4	<div><div></div></div>	<div><div></div></div>

Status











































































































Accepted

InProgress

Rejected





































































































































































































Status (color) and count of Quantity (size) broken down by Isconverted vs. Recipient Name.

Total Number of Gifts Accepted by Recipient

Recipient Name	Isconverted			Count of Quantity	
	Maybe	No	Yes		
Concho Resources	 3	 4	 6		1
ConocoPhillips	 2	 4	 7		2
Consolidated Edison	 1	 8	 8		4
Constellation Brands	 5	 4	 4		6
Corning Inc.	 7	 3	 5		8
Costco Wholesale Corp	 1	 5	 2		10
Crown Castle Internation..	 6	 2	 4	Status  Accepted  InProgress  Rejected	
CSRA Inc.	 6	 5	 5		
CSX Corp	 2	 4	 4		
Cummins Inc.	 6	 6	 5		
CVS Health	 1	 3			
D. R. Horton	 9	 4	 2		
Danaher Corp	 7	 1	 2		
Darden Restaurants	 5	 5	 5		
DaVita Inc.	 7	 3	 3		
Deere & Co.	 3	 4	 5		
Delta Air Lines Inc.	 5	 8	 4		
Dentsply Sirona	 3	 5	 4		
Devon Energy Corp	 4	 4			
Digital Realty Trust Inc	 5	 4	 4		
Discover Financial Services	 6	 2	 5		
Discovery Inc. Class A	 4	 9	 1		
Discovery Inc. Class C	 3	 3	 4		
Dish Network	 4	 4	 4		
Dollar General	 7	 4	 5		
Dollar Tree	 2	 2	 2		
Dominion Energy	 2	 7	 5		
Dover Corp	 3	 3	 7		
DowDuPont	 5	 4	 9		
Dr Pepper Snapple Group	 3	 7	 2		
DTE Energy Co.	 4	 4	 4		
Duke Energy	 3	 6	 1		
Duke Realty Corp	 1	 2	 5		

Status (color) and count of Quantity (size) broken down by Isconverted vs. Recipient Name.

Total Number of Gifts Accepted by Recipient

Recipient Name	Isconverted			Count of Quantity		
	Maybe	No	Yes	1	2	4
DXC Technology	 3	 6	 2			
E*Trade	 10	 4	 7			
Eastman Chemical	 2	 3	 6			
Eaton Corporation	 6	 5	 4			
eBay Inc.	 4	 5	 5			
Ecolab Inc.	 2	 1	 4			
Edison Int'l	 6	 3	 6			
Edwards Lifesciences	 4	 5	 1			
Electronic Arts	 1		 2			
Emerson Electric Company	 8	 2	 6			
Entergy Corp	 2	 3	 1			
Envision Healthcare	 4	 4	 5			
EOG Resources	 6	 6				
EQT Corporation	 3	 2	 4			
Equifax Inc.	 4	 5	 5			
Equinix	 3	 4	 4			
Equity Residential	 2	 4	 4			
Estee Lauder Cos.	 3	 7	 5			
Everest Re Group Ltd.	 2	 2	 2			
Eversource Energy	 3	 4	 6			
Exelon Corp	 4	 6	 2			
Expedia Inc.	 2	 6	 4			
Expeditors International	 5	 7	 1			
Express Scripts	 4	 3	 6			
Extra Space Storage	 3	 5	 4			
Exxon Mobil Corp	 6	 7	 5			
F5 Networks	 6	 2	 7			
Fastenal Co	 2	 3	 3			
Federal Realty Investmen..	 3	 7	 5			
FedEx Corporation	 1	 3	 6			
Fidelity National Informat..	 4	 4	 4			
Fifth Third Bancorp	 3	 2	 3			
FirstEnergy Corp	 4	 6	 6			

Status (color) and count of Quantity (size) broken down by Isconverted vs. Recipient Name.

Total Number of Gifts Accepted by Recipient

Recipient Name	Isconverted			Count of Quantity		
	Maybe	No	Yes	1	2	4
Fiserv Inc	<div></div> 5	<div></div> 3	<div></div> 6	<div></div>	<div></div>	<div></div>
FLIR Systems	<div></div> 4	<div></div> 5	<div></div> 10	<div></div>	<div></div>	<div></div>
Flowserve Corporation	<div></div> 9	<div></div> 1	<div></div> 3	<div></div>	<div></div>	<div></div>
Fluor Corp	<div></div> 3	<div></div> 2	<div></div> 5	<div></div>	<div></div>	<div></div>
FMC Corporation		<div></div> 3	<div></div> 4	<div></div>	<div></div>	<div></div>
Foot Locker Inc	<div></div> 3	<div></div> 4	<div></div> 3			
Ford Motor	<div></div> 4	<div></div> 3	<div></div> 5			
Fortive Corp	<div></div> 3	<div></div> 4	<div></div> 2			
Fortune Brands Home & S..	<div></div> 4	<div></div> 3	<div></div> 5			
Franklin Resources	<div></div> 9	<div></div> 5	<div></div> 3			
Freeport-McMoRan Inc.	<div></div> 4	<div></div> 4	<div></div> 4			
Gap Inc.	<div></div> 5		<div></div> 2			
Garmin Ltd.	<div></div> 3	<div></div> 4	<div></div> 4			
Gartner Inc	<div></div> 5	<div></div> 2	<div></div> 3			
General Dynamics	<div></div> 2	<div></div> 3	<div></div> 5			
General Electric	<div></div> 7	<div></div> 3	<div></div> 5			
General Growth Propertie..	<div></div> 4	<div></div> 3	<div></div> 6			
General Mills	<div></div> 5	<div></div> 5	<div></div> 2			
General Motors	<div></div> 2	<div></div> 4	<div></div> 6			
Genuine Parts	<div></div> 5	<div></div> 10	<div></div> 5			
Gilead Sciences	<div></div> 4	<div></div> 4	<div></div> 1			
Global Payments Inc.	<div></div> 1	<div></div> 4	<div></div> 4			
Goldman Sachs Group	<div></div> 2	<div></div> 2	<div></div> 6			
Goodyear Tire & Rubber	<div></div> 5	<div></div> 4	<div></div> 6			
Grainger (W.W.) Inc.	<div></div> 3	<div></div> 3	<div></div> 5			
Halliburton Co.	<div></div> 4	<div></div> 4	<div></div> 4			
Hanesbrands Inc	<div></div> 3	<div></div> 2	<div></div> 1			
Harley-Davidson	<div></div> 5	<div></div> 2	<div></div> 2			
Harris Corporation	<div></div> 4	<div></div> 4	<div></div> 2			
Hartford Financial Svc.Gp.	<div></div> 5	<div></div> 2	<div></div> 2			
Hasbro Inc.	<div></div> 5	<div></div> 6	<div></div> 6			
HCA Holdings	<div></div> 5	<div></div> 2	<div></div> 7			
HCP Inc.	<div></div> 2	<div></div> 7	<div></div> 2			

Status

Accepted

InProgress

Rejected

Status (color) and count of Quantity (size) broken down by Isconverted vs. Recipient Name.

Total Number of Gifts Accepted by Recipient

Recipient Name	Isconverted			Count of Quantity		
	Maybe	No	Yes	1	2	4
Helmerich & Payne	<div><div></div></div> 3	<div><div></div></div> 5	<div><div></div></div> 3	<div><div></div></div>	<div><div></div></div>	<div><div></div></div>
Henry Schein	<div><div></div></div> 5	<div><div></div></div> 4	<div><div></div></div> 3	<div><div></div></div>	<div><div></div></div>	<div><div></div></div>
Hess Corporation	<div><div></div></div> 6	<div><div></div></div> 4	<div><div></div></div> 4	<div><div></div></div>	<div><div></div></div>	<div><div></div></div>
Hewlett Packard Enterpri..	<div><div></div></div> 3	<div><div></div></div> 4	<div><div></div></div> 3	<div><div></div></div>	<div><div></div></div>	<div><div></div></div>
Hilton Worldwide Holding..	<div><div></div></div> 4	<div><div></div></div> 2	<div><div></div></div> 4	<div><div></div></div>	<div><div></div></div>	<div><div></div></div>
Hologic	<div><div></div></div> 2	<div><div></div></div> 5	<div><div></div></div> 4	<div><div></div></div>	<div><div></div></div>	<div><div></div></div>
Home Depot	<div><div></div></div> 4	<div><div></div></div> 1	<div><div></div></div> 3	<div><div></div></div>	<div><div></div></div>	<div><div></div></div>
Honeywell Int'l Inc.	<div><div></div></div> 1	<div><div></div></div> 2	<div><div></div></div> 3	<div><div></div></div>	<div><div></div></div>	<div><div></div></div>
Hormel Foods Corp	<div><div></div></div> 3	<div><div></div></div> 3	<div><div></div></div> 6	<div><div></div></div>	<div><div></div></div>	<div><div></div></div>
Host Hotels & Resorts	<div><div></div></div> 4	<div><div></div></div> 2	<div><div></div></div> 3	<div><div></div></div>	<div><div></div></div>	<div><div></div></div>
HP Inc.	<div><div></div></div> 3	<div><div></div></div> 6	<div><div></div></div> 4	<div><div></div></div>	<div><div></div></div>	<div><div></div></div>
Humana Inc.	<div><div></div></div> 6	<div><div></div></div> 5	<div><div></div></div> 5	<div><div></div></div>	<div><div></div></div>	<div><div></div></div>
Huntington Bancshares	<div><div></div></div> 4	<div><div></div></div> 5	<div><div></div></div> 4	<div><div></div></div>	<div><div></div></div>	<div><div></div></div>
Huntington Ingalls Indust..	<div><div></div></div> 4	<div><div></div></div> 5	<div><div></div></div> 2	<div><div></div></div>	<div><div></div></div>	<div><div></div></div>
IDEXX Laboratories	<div><div></div></div> 2	<div><div></div></div> 4	<div><div></div></div> 7	<div><div></div></div>	<div><div></div></div>	<div><div></div></div>
IHS Markit Ltd.	<div><div></div></div> 4	<div><div></div></div> 2	<div><div></div></div> 7	<div><div></div></div>	<div><div></div></div>	<div><div></div></div>
Illinois Tool Works	<div><div></div></div> 4	<div><div></div></div> 5	<div><div></div></div> 5	<div><div></div></div>	<div><div></div></div>	<div><div></div></div>
Illumina Inc	<div><div></div></div> 9	<div><div></div></div> 2	<div><div></div></div> 3	<div><div></div></div>	<div><div></div></div>	<div><div></div></div>
Incyte	<div><div></div></div> 5	<div><div></div></div> 5	<div><div></div></div> 7	<div><div></div></div>	<div><div></div></div>	<div><div></div></div>
Ingersoll-Rand PLC	<div><div></div></div> 3	<div><div></div></div> 4	<div><div></div></div> 7	<div><div></div></div>	<div><div></div></div>	<div><div></div></div>
Intel Corp	<div><div></div></div> 6	<div><div></div></div> 7	<div><div></div></div> 6	<div><div></div></div>	<div><div></div></div>	<div><div></div></div>
Intercontinental Exchange	<div><div></div></div> 2	<div><div></div></div> 3	<div><div></div></div> 2	<div><div></div></div>	<div><div></div></div>	<div><div></div></div>
International Business M..	<div><div></div></div> 7	<div><div></div></div> 2	<div><div></div></div> 5	<div><div></div></div>	<div><div></div></div>	<div><div></div></div>
International Paper	<div><div></div></div> 8	<div><div></div></div> 3	<div><div></div></div> 2	<div><div></div></div>	<div><div></div></div>	<div><div></div></div>
Interpublic Group	<div><div></div></div> 5	<div><div></div></div> 3	<div><div></div></div> 4	<div><div></div></div>	<div><div></div></div>	<div><div></div></div>
Intl Flavors & Fragrances	<div><div></div></div> 1	<div><div></div></div> 5	<div><div></div></div> 3	<div><div></div></div>	<div><div></div></div>	<div><div></div></div>
Intuit Inc.	<div><div></div></div> 6	<div><div></div></div> 3	<div><div></div></div> 3	<div><div></div></div>	<div><div></div></div>	<div><div></div></div>
Intuitive Surgical Inc.	<div><div></div></div> 4	<div><div></div></div> 4	<div><div></div></div> 3	<div><div></div></div>	<div><div></div></div>	<div><div></div></div>
Invesco Ltd.	<div><div></div></div> 9	<div><div></div></div> 5	<div><div></div></div> 5	<div><div></div></div>	<div><div></div></div>	<div><div></div></div>
IPG Photonics Corp	<div><div></div></div> 3	<div><div></div></div> 2	<div><div></div></div> 2	<div><div></div></div>	<div><div></div></div>	<div><div></div></div>
IQVIA Holdings Inc.	<div><div></div></div> 4	<div><div></div></div> 4	<div><div></div></div> 6	<div><div></div></div>	<div><div></div></div>	<div><div></div></div>
Iron Mountain Incorporat..	<div><div></div></div> 5	<div><div></div></div> 2	<div><div></div></div> 2	<div><div></div></div>	<div><div></div></div>	<div><div></div></div>
J. B. Hunt Transport Servi..	<div><div></div></div> 5	<div><div></div></div> 6	<div><div></div></div> 6	<div><div></div></div>	<div><div></div></div>	<div><div></div></div>

Status (color) and count of Quantity (size) broken down by Isconverted vs. Recipient Name.

Total Number of Gifts Accepted by Recipient

Recipient Name	Isconverted			Count of Quantity	
	Maybe	No	Yes	1	2
Jacobs Engineering Group	<div><div></div></div> 4	<div><div></div></div> 4	<div><div></div></div> 2	<div><div></div></div> 2	<div><div></div></div> 2
JM Smucker	<div><div></div></div> 6	<div><div></div></div> 3	<div><div></div></div> 1	<div><div></div></div> 4	<div><div></div></div> 1
Johnson & Johnson	<div><div></div></div> 4	<div><div></div></div> 5	<div><div></div></div> 3	<div><div></div></div> 6	<div><div></div></div> 3
Johnson Controls Internat..	<div><div></div></div> 1	<div><div></div></div> 2	<div><div></div></div> 4	<div><div></div></div> 8	<div><div></div></div> 4
JPMorgan Chase & Co.	<div><div></div></div> 1	<div><div></div></div> 2	<div><div></div></div> 3	<div><div></div></div> 10	<div><div></div></div> 3
Juniper Networks	<div><div></div></div> 7	<div><div></div></div> 4	<div><div></div></div> 2	<div><div></div> Accepted</div> <div><div></div> InProgress</div> <div><div></div> Rejected</div>	
Kansas City Southern	<div><div></div></div> 3	<div><div></div></div> 3	<div><div></div></div> 7		
Kellogg Co.	<div><div></div></div> 6	<div><div></div></div> 1	<div><div></div></div> 6		
KeyCorp	<div><div></div></div> 3	<div><div></div></div> 4	<div><div></div></div> 2		
Kimberly-Clark	<div><div></div></div> 6	<div><div></div></div> 5	<div><div></div></div> 3		
Kimco Realty	<div><div></div></div> 2	<div><div></div></div> 1	<div><div></div></div> 4		
Kinder Morgan	<div><div></div></div> 6	<div><div></div></div> 6	<div><div></div></div> 2		
KLA-Tencor Corp	<div><div></div></div> 2	<div><div></div></div> 4	<div><div></div></div> 1		
Kohl's Corp	<div><div></div></div> 8	<div><div></div></div> 4	<div><div></div></div> 6		
Kraft Heinz Co	<div><div></div></div> 5	<div><div></div></div> 1	<div><div></div></div> 2		
Kroger Co.		<div><div></div></div> 4	<div><div></div></div> 6		
L Brands Inc.	<div><div></div></div> 3	<div><div></div></div> 2	<div><div></div></div> 2		
L-3 Communications Holdi..	<div><div></div></div> 4	<div><div></div></div> 8	<div><div></div></div> 4		
Laboratory Corp of Ameri..	<div><div></div></div> 3	<div><div></div></div> 5	<div><div></div></div> 6		
Lam Research	<div><div></div></div> 2	<div><div></div></div> 5	<div><div></div></div> 4		
Leggett & Platt	<div><div></div></div> 6		<div><div></div></div> 7		
Lennar Corp	<div><div></div></div> 4	<div><div></div></div> 4	<div><div></div></div> 3		
Leucadia National Corp	<div><div></div></div> 6	<div><div></div></div> 5	<div><div></div></div> 4		
Lilly (Eli) & Co.	<div><div></div></div> 5	<div><div></div></div> 5	<div><div></div></div> 2		
Lincoln National	<div><div></div></div> 3	<div><div></div></div> 4	<div><div></div></div> 2		
LKQ Corporation	<div><div></div></div> 4	<div><div></div></div> 2	<div><div></div></div> 3		
Lockheed Martin Corp	<div><div></div></div> 7	<div><div></div></div> 8	<div><div></div></div> 4		
Loews Corp	<div><div></div></div> 5	<div><div></div></div> 1	<div><div></div></div> 5		
Lowe's Cos.	<div><div></div></div> 7	<div><div></div></div> 6			
LyondellBasell	<div><div></div></div> 7	<div><div></div></div> 4	<div><div></div></div> 1		
M&T Bank Corp	<div><div></div></div> 7	<div><div></div></div> 4	<div><div></div></div> 2		
Macerich	<div><div></div></div> 4	<div><div></div></div> 7	<div><div></div></div> 5		
Macy's Inc.	<div><div></div></div> 4	<div><div></div></div> 2	<div><div></div></div> 2		

Status (color) and count of Quantity (size) broken down by Isconverted vs. Recipient Name.

Total Number of Gifts Accepted by Recipient

Recipient Name	Isconverted			Count of Quantity		
	Maybe	No	Yes	1	2	4
Marathon Oil Corp	<div><div></div></div> 3	<div><div></div></div> 6	<div><div></div></div> 3	<div><div></div></div>	<div><div></div></div>	<div><div></div></div>
Marathon Petroleum	<div><div></div></div> 7	<div><div></div></div> 4	<div><div></div></div> 8	<div><div></div></div>	<div><div></div></div>	<div><div></div></div>
Marriott Int’l.	<div><div></div></div> 5	<div><div></div></div> 4	<div><div></div></div> 6	<div><div></div></div>	<div><div></div></div>	<div><div></div></div>
Marsh & McLennan	<div><div></div></div> 5	<div><div></div></div> 6	<div><div></div></div> 9	<div><div></div></div>	<div><div></div></div>	<div><div></div></div>
Martin Marietta Materials	<div><div></div></div> 7	<div><div></div></div> 7	<div><div></div></div> 6	<div><div></div></div>	<div><div></div></div>	<div><div></div></div>
Masco Corp	<div><div></div></div> 2	<div><div></div></div> 8	<div><div></div></div> 5	<div><div></div></div>	<div><div></div></div>	<div><div></div></div>
Mastercard Inc.	<div><div></div></div> 4	<div><div></div></div> 3	<div><div></div></div> 6	<div><div></div></div>	<div><div></div></div>	<div><div></div></div>
Mattel Inc.	<div><div></div></div> 1	<div><div></div></div> 4	<div><div></div></div> 4	<div><div></div></div>	<div><div></div></div>	<div><div></div></div>
McCormick & Co.	<div><div></div></div> 6	<div><div></div></div> 5	<div><div></div></div> 2	<div><div></div></div>	<div><div></div></div>	<div><div></div></div>
McDonald’s Corp	<div><div></div></div> 5	<div><div></div></div> 3	<div><div></div></div> 2	<div><div></div></div>	<div><div></div></div>	<div><div></div></div>
McKesson Corp	<div><div></div></div> 3	<div><div></div></div> 2	<div><div></div></div> 5	<div><div></div></div>	<div><div></div></div>	<div><div></div></div>
Medtronic plc	<div><div></div></div> 2	<div><div></div></div> 2	<div><div></div></div> 4	<div><div></div></div>	<div><div></div></div>	<div><div></div></div>
Merck & Co.	<div><div></div></div> 4	<div><div></div></div> 7	<div><div></div></div> 6	<div><div></div></div>	<div><div></div></div>	<div><div></div></div>
MetLife Inc.	<div><div></div></div> 4	<div><div></div></div> 4	<div><div></div></div> 4	<div><div></div></div>	<div><div></div></div>	<div><div></div></div>
Mettler Toledo	<div><div></div></div> 1	<div><div></div></div> 3	<div><div></div></div> 4	<div><div></div></div>	<div><div></div></div>	<div><div></div></div>
MGM Resorts International	<div><div></div></div> 5	<div><div></div></div> 3	<div><div></div></div> 6	<div><div></div></div>	<div><div></div></div>	<div><div></div></div>
Michael Kors Holdings	<div><div></div></div> 3	<div><div></div></div> 6	<div><div></div></div> 6	<div><div></div></div>	<div><div></div></div>	<div><div></div></div>
Microchip Technology	<div><div></div></div> 3	<div><div></div></div> 4	<div><div></div></div> 7	<div><div></div></div>	<div><div></div></div>	<div><div></div></div>
Micron Technology	<div><div></div></div> 2	<div><div></div></div> 2	<div><div></div></div> 2	<div><div></div></div>	<div><div></div></div>	<div><div></div></div>
Microsoft Corp	<div><div></div></div> 4	<div><div></div></div> 6		<div><div></div></div>	<div><div></div></div>	<div><div></div></div>
Mid-America Apartments	<div><div></div></div> 6	<div><div></div></div> 3	<div><div></div></div> 6	<div><div></div></div>	<div><div></div></div>	<div><div></div></div>
Mohawk Industries	<div><div></div></div> 6	<div><div></div></div> 1	<div><div></div></div> 4	<div><div></div></div>	<div><div></div></div>	<div><div></div></div>
Molson Coors Brewing Co..	<div><div></div></div> 4	<div><div></div></div> 3	<div><div></div></div> 4	<div><div></div></div>	<div><div></div></div>	<div><div></div></div>
Mondelez International	<div><div></div></div> 3	<div><div></div></div> 2	<div><div></div></div> 3	<div><div></div></div>	<div><div></div></div>	<div><div></div></div>
Monsanto Co.	<div><div></div></div> 3	<div><div></div></div> 3	<div><div></div></div> 8	<div><div></div></div>	<div><div></div></div>	<div><div></div></div>
Monster Beverage	<div><div></div></div> 3	<div><div></div></div> 5	<div><div></div></div> 4	<div><div></div></div>	<div><div></div></div>	<div><div></div></div>
Moody’s Corp	<div><div></div></div> 6	<div><div></div></div> 6	<div><div></div></div> 5	<div><div></div></div>	<div><div></div></div>	<div><div></div></div>
Morgan Stanley	<div><div></div></div> 5	<div><div></div></div> 6	<div><div></div></div> 6	<div><div></div></div>	<div><div></div></div>	<div><div></div></div>
Motorola Solutions Inc.	<div><div></div></div> 4	<div><div></div></div> 1	<div><div></div></div> 5	<div><div></div></div>	<div><div></div></div>	<div><div></div></div>
Mylan N.V.		<div><div></div></div> 3	<div><div></div></div> 3	<div><div></div></div>	<div><div></div></div>	<div><div></div></div>
National Oilwell Varco Inc.	<div><div></div></div> 6	<div><div></div></div> 1	<div><div></div></div> 1	<div><div></div></div>	<div><div></div></div>	<div><div></div></div>
Navient	<div><div></div></div> 7	<div><div></div></div> 4	<div><div></div></div> 2	<div><div></div></div>	<div><div></div></div>	<div><div></div></div>
Nektar Therapeutics	<div><div></div></div> 5	<div><div></div></div> 4	<div><div></div></div> 7	<div><div></div></div>	<div><div></div></div>	<div><div></div></div>

Status (color) and count of Quantity (size) broken down by Isconverted vs. Recipient Name.

Total Number of Gifts Accepted by Recipient

Recipient Name	Isconverted			Count of Quantity		
	Maybe	No	Yes	1	2	4
NetApp	<div><div></div></div> 2	<div><div></div></div> 9	<div><div></div></div> 6	<div><div></div></div>	<div><div></div></div>	<div><div></div></div>
Netflix Inc.	<div><div></div></div> 6	<div><div></div></div> 7	<div><div></div></div> 4	<div><div></div></div>	<div><div></div></div>	<div><div></div></div>
Newell Brands	<div><div></div></div> 3	<div><div></div></div> 1	<div><div></div></div> 3	<div><div></div></div>	<div><div></div></div>	<div><div></div></div>
Newfield Exploration Co	<div><div></div></div> 7	<div><div></div></div> 4	<div><div></div></div> 6	<div><div></div></div>	<div><div></div></div>	<div><div></div></div>
Newmont Mining Corpora..	<div><div></div></div> 3	<div><div></div></div> 4	<div><div></div></div> 3	<div><div></div></div>	<div><div></div></div>	<div><div></div></div>
News Corp Class A	<div><div></div></div> 4	<div><div></div></div> 4	<div><div></div></div> 5	<div><div></div></div>	<div><div></div></div>	<div><div></div></div>
Stericycle Inc	<div><div></div></div> 1	<div><div></div></div> 4	<div><div></div></div> 2	<div><div></div></div>	<div><div></div></div>	<div><div></div></div>
Stryker Corp	<div><div></div></div> 3	<div><div></div></div> 2	<div><div></div></div> 4	<div><div></div></div>	<div><div></div></div>	<div><div></div></div>
SunTrust Banks	<div><div></div></div> 3	<div><div></div></div> 2	<div><div></div></div> 5	<div><div></div></div>	<div><div></div></div>	<div><div></div></div>
SVB Financial	<div><div></div></div> 5	<div><div></div></div> 3	<div><div></div></div> 5	<div><div></div></div>	<div><div></div></div>	<div><div></div></div>
Symantec Corp	<div><div></div></div> 3	<div><div></div></div> 2	<div><div></div></div> 2	<div><div></div></div>	<div><div></div></div>	<div><div></div></div>
Synchrony Financial	<div><div></div></div> 4	<div><div></div></div> 3	<div><div></div></div> 1	<div><div></div></div>	<div><div></div></div>	<div><div></div></div>
Synopsys Inc.	<div><div></div></div> 3	<div><div></div></div> 8	<div><div></div></div> 10	<div><div></div></div>	<div><div></div></div>	<div><div></div></div>
Sysco Corp	<div><div></div></div> 3	<div><div></div></div> 8	<div><div></div></div> 5	<div><div></div></div>	<div><div></div></div>	<div><div></div></div>
T. Rowe Price Group	<div><div></div></div> 5	<div><div></div></div> 1	<div><div></div></div> 4	<div><div></div></div>	<div><div></div></div>	<div><div></div></div>
Take-Two Interactive	<div><div></div></div> 8	<div><div></div></div> 3	<div><div></div></div> 5	<div><div></div></div>	<div><div></div></div>	<div><div></div></div>
Target Corp	<div><div></div></div> 7	<div><div></div></div> 7	<div><div></div></div> 4	<div><div></div></div>	<div><div></div></div>	<div><div></div></div>
TE Connectivity Ltd.	<div><div></div></div> 3	<div><div></div></div> 5	<div><div></div></div> 6	<div><div></div></div>	<div><div></div></div>	<div><div></div></div>
TechnipFMC	<div><div></div></div> 3	<div><div></div></div> 2	<div><div></div></div> 4	<div><div></div></div>	<div><div></div></div>	<div><div></div></div>
Texas Instruments	<div><div></div></div> 5	<div><div></div></div> 4	<div><div></div></div> 3	<div><div></div></div>	<div><div></div></div>	<div><div></div></div>
Textron Inc.	<div><div></div></div> 7	<div><div></div></div> 5	<div><div></div></div> 5	<div><div></div></div>	<div><div></div></div>	<div><div></div></div>
The Bank of New York Mel..	<div><div></div></div> 2	<div><div></div></div> 6	<div><div></div></div> 4	<div><div></div></div>	<div><div></div></div>	<div><div></div></div>
The Clorox Company	<div><div></div></div> 2	<div><div></div></div> 5	<div><div></div></div> 5	<div><div></div></div>	<div><div></div></div>	<div><div></div></div>
The Cooper Companies	<div><div></div></div> 9	<div><div></div></div> 2	<div><div></div></div> 8	<div><div></div></div>	<div><div></div></div>	<div><div></div></div>
The Hershey Company	<div><div></div></div> 8	<div><div></div></div> 3	<div><div></div></div> 7	<div><div></div></div>	<div><div></div></div>	<div><div></div></div>
The Mosaic Company	<div><div></div></div> 5	<div><div></div></div> 6	<div><div></div></div> 1	<div><div></div></div>	<div><div></div></div>	<div><div></div></div>
The Travelers Companies I..	<div><div></div></div> 5	<div><div></div></div> 3	<div><div></div></div> 10	<div><div></div></div>	<div><div></div></div>	<div><div></div></div>
The Walt Disney Company	<div><div></div></div> 8	<div><div></div></div> 1	<div><div></div></div> 4	<div><div></div></div>	<div><div></div></div>	<div><div></div></div>
Thermo Fisher Scientific	<div><div></div></div> 1	<div><div></div></div> 3	<div><div></div></div> 6	<div><div></div></div>	<div><div></div></div>	<div><div></div></div>
Tiffany & Co.	<div><div></div></div> 4	<div><div></div></div> 6	<div><div></div></div> 2	<div><div></div></div>	<div><div></div></div>	<div><div></div></div>
Time Warner Inc.	<div><div></div></div> 6	<div><div></div></div> 4	<div><div></div></div> 2	<div><div></div></div>	<div><div></div></div>	<div><div></div></div>
TJX Companies Inc.	<div><div></div></div> 2	<div><div></div></div> 6	<div><div></div></div> 2	<div><div></div></div>	<div><div></div></div>	<div><div></div></div>
Torchmark Corp	<div><div></div></div> 2	<div><div></div></div> 5	<div><div></div></div> 3	<div><div></div></div>	<div><div></div></div>	<div><div></div></div>

Status






































































































































































































Accepted

InProgress

Rejected

Status (color) and count of Quantity (size) broken down by Isconverted vs. Recipient Name.

Total Number of Gifts Accepted by Recipient

Recipient Name	Isconverted			Count of Quantity		
	Maybe	No	Yes	1	2	4
Total System Services	 5	 2	 5			
Tractor Supply Company	 5	 6	 2			
TransDigm Group	 3	 5	 6			
TripAdvisor	 2	 4	 3			
Twenty-First Century Fox ..	 3	 3	 4			
Twenty-First Century Fox ..	 4	 5	 5			
Tyson Foods	 2	 7	 6			
U.S. Bancorp	 5	 3	 3			
UDR Inc	 2	 2	 1			
Ulta Beauty	 6	 4	 5			
Under Armour Class A	 7	 3	 8			
Under Armour Class C	 9	 7	 5			
Union Pacific	 1	 3	 4			
United Continental Holdin..	 2	 3	 4			
United Health Group Inc.	 4	 3	 4			
United Parcel Service	 6	 6	 4			
United Technologies	 5	 3	 2			
Unum Group	 2	 3	 3			
V.F. Corp	 4	 1	 3			
Valero Energy	 4	 2	 4			
Varian Medical Systems	 2	 3	 1			
Ventas Inc	 5	 8	 3			
Verisign Inc.	 3	 3	 3			
Verisk Analytics	 2	 6	 4			
Verizon Communications	 5	 3	 2			
Vertex Pharmaceuticals Inc	 2	 3	 4			
Viacom Inc.	 1	 3				
Visa Inc.	 6	 5	 4			
Vornado Realty Trust	 5	 2	 4			
Vulcan Materials	 2	 3	 3			
Wal-Mart Stores	 5	 6	 4			
Walgreens Boots Alliance	 6	 5	 2			
Waste Management Inc.	 3	 3	 8			

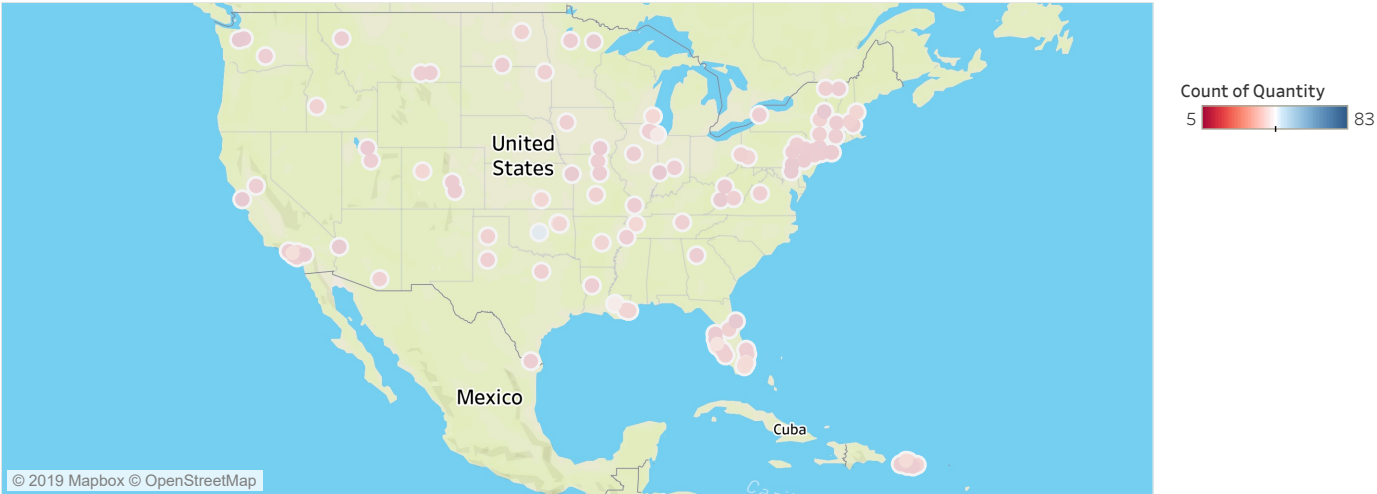
Status (color) and count of Quantity (size) broken down by Isconverted vs. Recipient Name.

Total Number of Gifts Accepted by Recipient

Recipient Name	Isconverted			Count of Quantity		
	Maybe	No	Yes	1	2	4
Waters Corporation	 5	 3	 4			
Wec Energy Group Inc	 4	 1	 5			
Wells Fargo	 5	 4	 2			
Welltower Inc.	 3	 3	 2			
Western Digital	 5	 4	 2			
Western Union Co	 7	 3	 4			
WestRock Company	 5	 2	 7			
Weyerhaeuser Corp	 5	 1	 4			
Whirlpool Corp	 2	 7	 1			
Williams Cos.	 3	 3	 3			
Willis Towers Watson	 4	 3	 4			
Wyndham Worldwide	 5	 6	 7			
Wynn Resorts Ltd	 6	 5	 6			
Xcel Energy Inc	 4	 2	 6			
Xerox Corp	 1	 1	 4			
Xilinx Inc	 4	 5	 10			
XL Capital	 5	 6	 2			
Xylem Inc.	 5	 7	 8			
Yum! Brands Inc	 2	 4	 2			
Zimmer Biomet Holdings	 3	 4	 7			
Zions Bancorp	 6	 5	 5			
Zoetis	 2	 6	 2			

Status (color) and count of Quantity (size) broken down by Isconverted vs. Recipient Name.


Recipient Geography Location



Total Number of Gifts Accepted by Recipient

Recipient Name	Isconverted			
	Maybe	No	Yes	
3M Company	3	2	4	
"Allergan, Plc"	6	3	6	
"American International ..	3	2	6	
"Analog Devices, Inc."	1	3	4	

Count of Quantity



Status



