

Walmart Sales Forecast Dashboard

Year, Month

All

7.40bn

Total_Forecast_Sales

6.74bn

Total_Actual_Sales

90.16%

Forecast_Accuracy

47.11M

Avg_Weekly_Sales

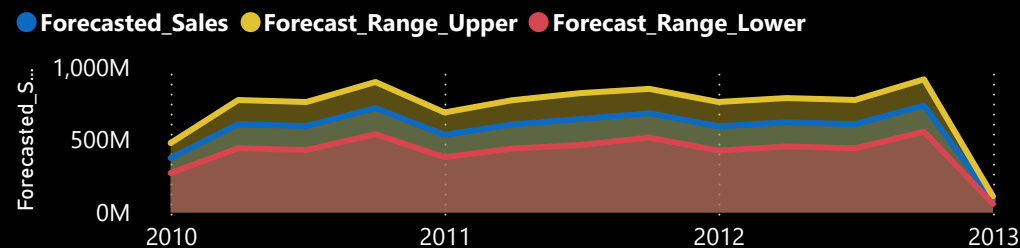
Store

All

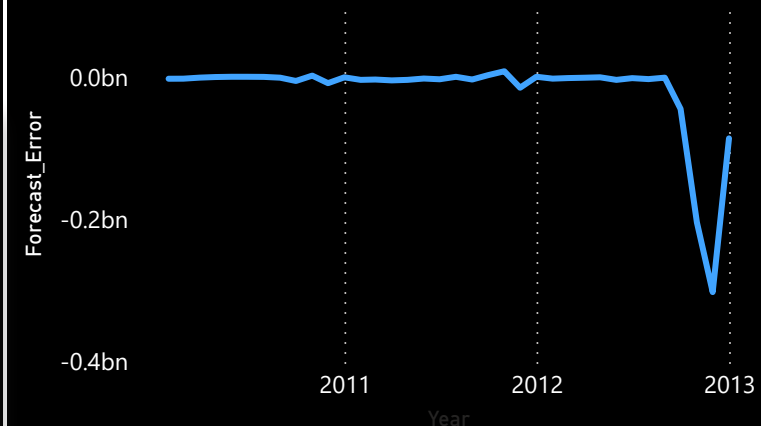
Department

All

Forecast Confidence Interval



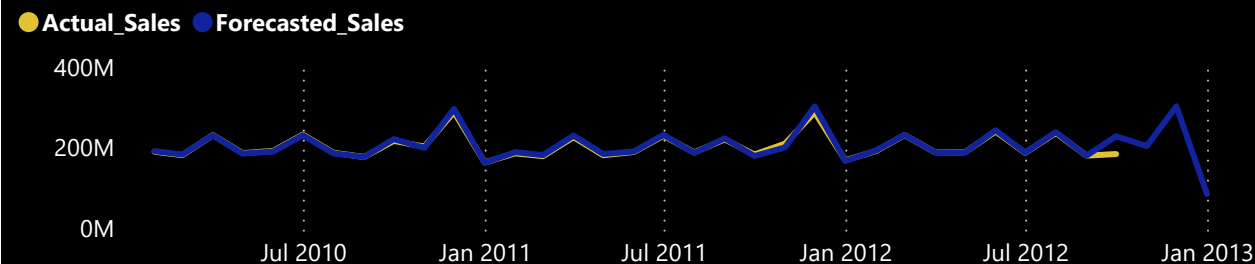
Sales Forecast Error Analysis (Yearly & Monthly)



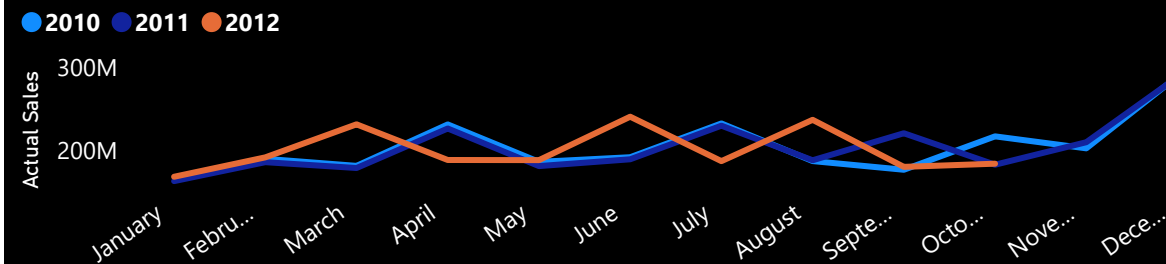
Top 10 Store Sales

Store	Actual_Sales (Avg)
20	29.5K
4	29.1K
14	28.7K
13	27.3K
2	26.9K
10	26.3K
27	24.8K
6	21.9K
1	21.7K
39	21.0K

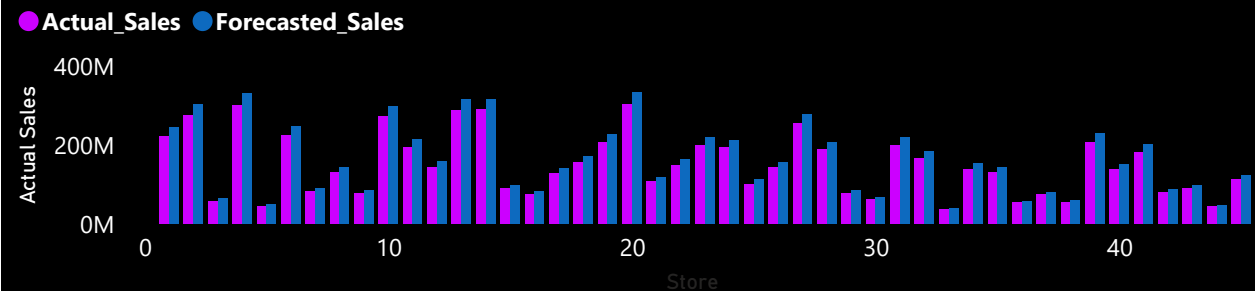
Sales Trends Over Time (Actual vs Forecasted)



Seasonal Sales Trends (Yearly & Monthly)



(Actual vs Forecasted Sales) for Stores



(Actual vs Forecasted Sales) for Department

