

Credit Card Customer Report

Revenue

57M

Total Interest

8M

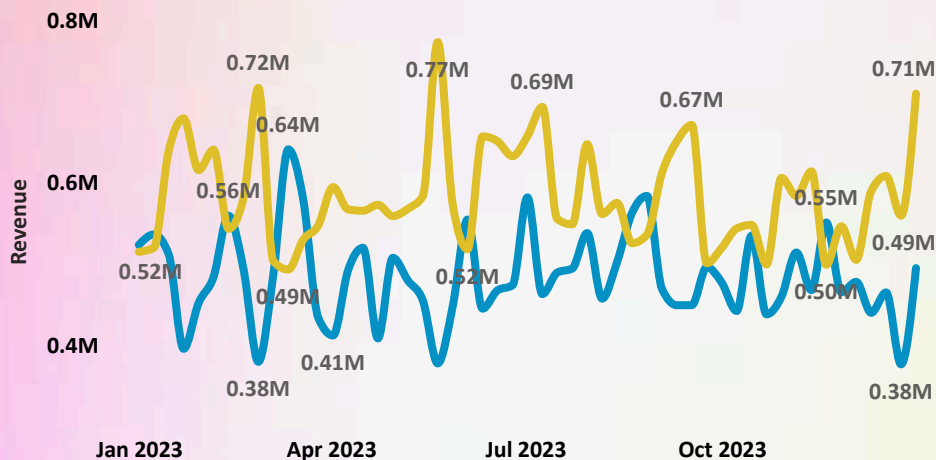
Total Income

588M

CSS

3.2

Revenue Vs Gender



Q4

Q3

Q2

Q1

Week_Start_Date

All

Low

Medium

High

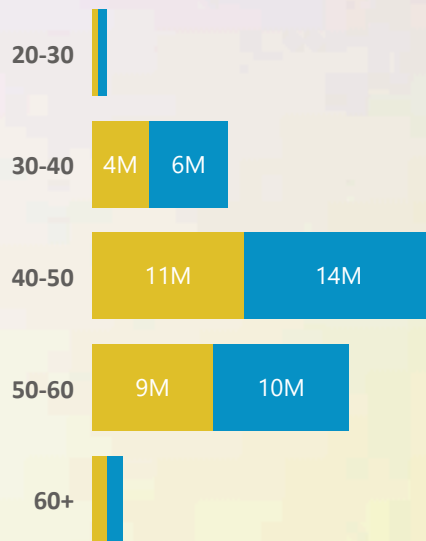
Gold

Silver

Blue

Platinum

Age Group



M

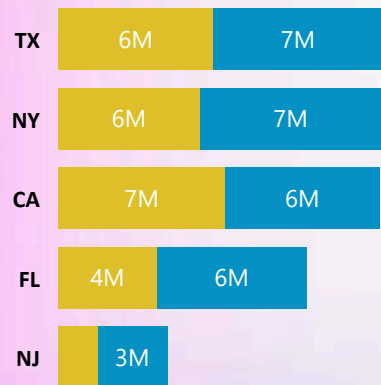
31M

F

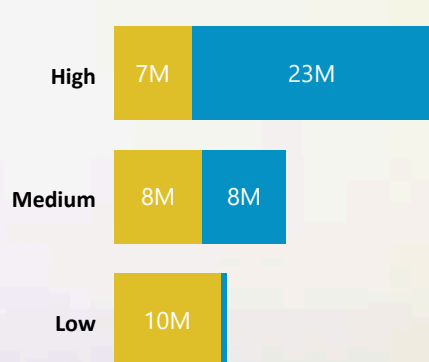
26M

Customer_Job	Revenue	Sum of Total_Trans_Amt	Sum of Income
Businessman	17,697,472	14538883	190,350,431
White-collar	10,283,124	8359688	105,618,475
Selfemployeed	8,542,826	6640301	77,659,931
Govt	8,335,534	6701573	90,834,727
Blue-collar	7,040,606	5602930	73,516,911
Retirees	4,617,448	3689646	49,619,308
Total	56,517,011	45533021	587,599,783

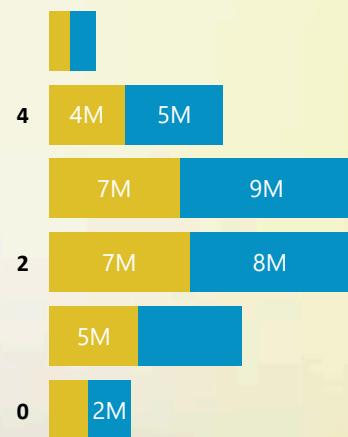
Top 5 States



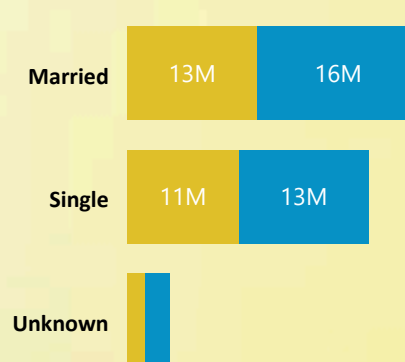
Salary Group



Dependent Count



Marital Status



Education Level

