

## Tab 1

Average Revenue



### 1 Average Margin

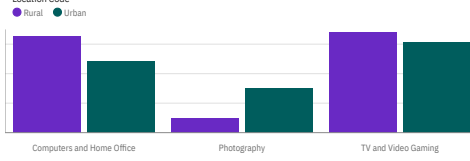
2

**\$93.29**

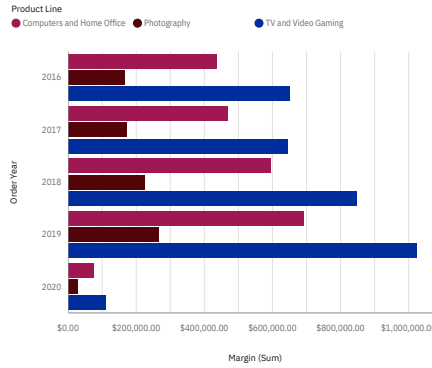
Margin

⑤ = 100 Revenue

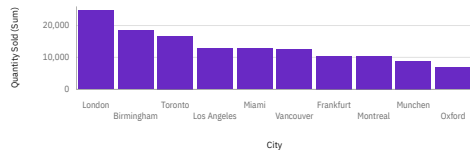
Revenue by Product Line colored by Location Code



### 3 Margin by Order Year colored by Product Line



### Top 10 Quantity Sold by City



5 Order

**Filter(s) applied to the visualization(s):**

**Widget 1**

Product Line Includes: Computers and Home Office, Photography, TV and Video Gaming

**Widget 2**

Product Line Includes: Computers and Home Office, Photography, TV and Video Gaming

**Widget 3**

Location Code Excludes: Suburban

Product Line Includes: Computers and Home Office, Photography, TV and Video Gaming

**Widget 4**

Product Line Includes: Computers and Home Office, Photography, TV and Video Gaming

**Widget 5**

Product Line Includes: Computers and Home Office, Photography, TV and Video Gaming  
Quantity Sold Top 10