



AtliQ Hospitality Dashboard

Quick measure

City
All

Room Type
All

May 22

Jun 22

Jul 22

W 19

W 20

W 21

W 22

W 23

W 24

W 25

W 26

W 27

W 28

W 29

W 30

W 31

Revenue

1687.76M

↑ 0.00

RevPAR

7,337

↑ 0.00

Occupancy %

57.8%

↑ 0.00

ADR

12.70K

↑ 0.00

DSRN

2,528

↑ 0.00

Realisation %

70%

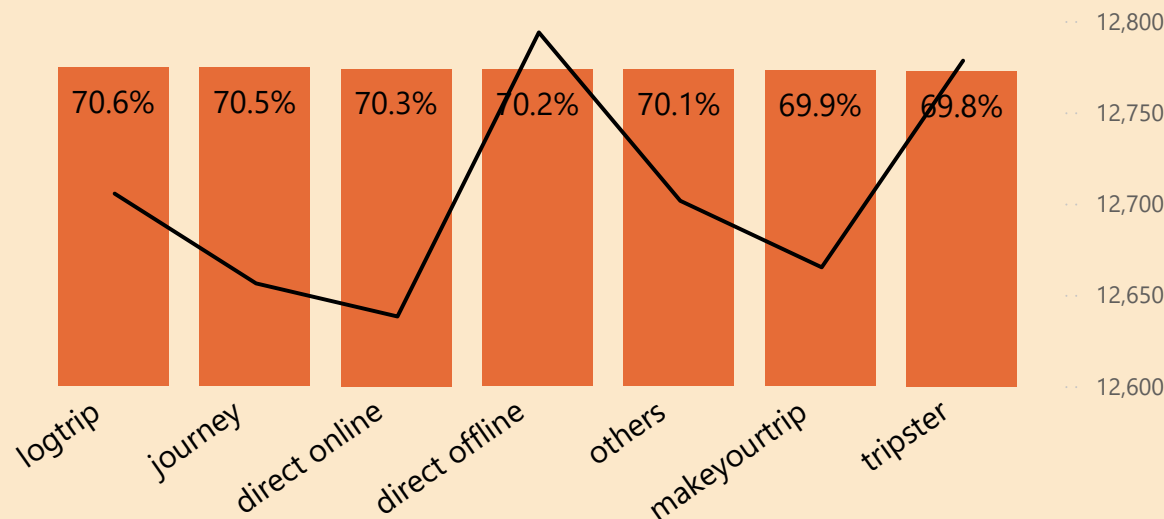
↓ 0.00

% values in bottom are week on week change

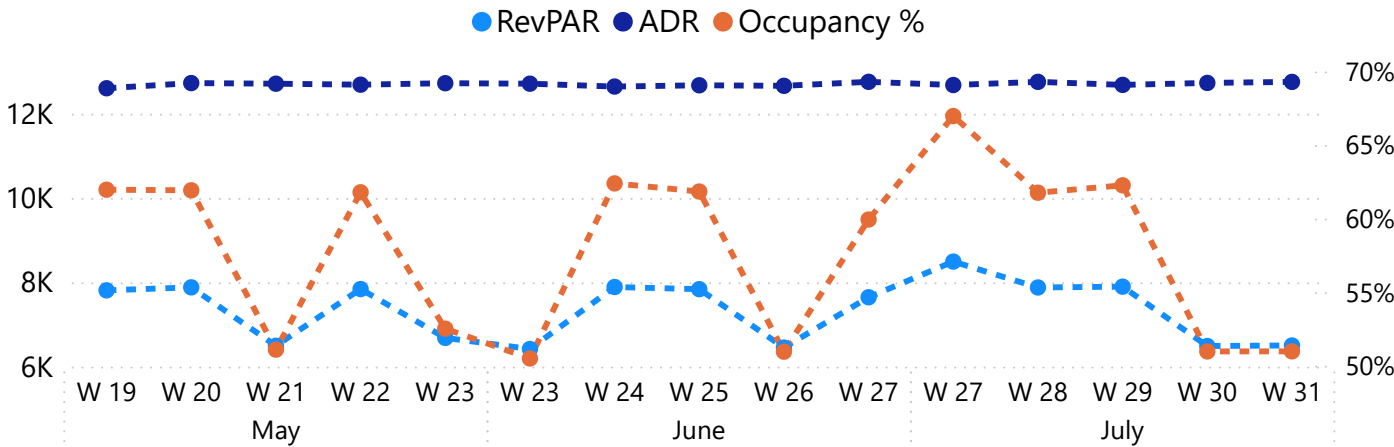
day_type	Occupancy %	RevPAR	Realisation %
Weekday	55.85%	7,082.53	69.94%
Weekend	62.64%	7,971.63	70.59%
Total	57.79%	7,336.56	70.14%

Realisation % and ADR by booking_platform

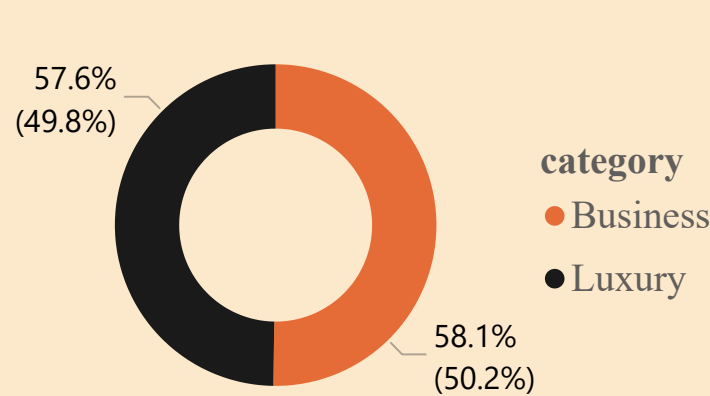
Realisation % ADR



Trend by key metrics



Occupancy % by category



Property by key metrics

property_id	property_name	city	Revenue	RevPAR	Occupancy %	ADR	DSRN	DBRN	DURN	Realisation %	Cancellation %	Average Rating
16562	Atliq Bay	Delhi	56M	6,254	53.40%	11,712	98	52	36	69.34%	25.24%	3.07
17562	Atliq Bay	Mumbai	51M	6,803	44.86%	15,167	83	37	26	69.60%	25.44%	2.37
18562	Atliq Bay	Hyderabad	68M	6,216	65.81%	9,446	121	80	56	70.20%	24.68%	4.31
19562	Atliq Bay	Bangalore	81M	9,312	65.66%	14,183	96	63	44	70.47%	24.29%	4.28
16561	Atliq Blu	Delhi	57M	8,612	65.66%	13,115	73	48	33	69.85%	25.56%	4.28
17561	Atliq Blu	Mumbai	73M	9,447	66.19%	14,271	85	56	39	70.14%	24.41%	4.30
18561	Atliq Blu	Hyderabad	55M	5,679	65.46%	8,676	107	70	49	70.36%	24.27%	4.25
19561	Atliq Blu	Bangalore	72M	6,774	53.25%	12,722	117	62	43	69.80%	24.64%	3.08
16560	Atliq City	Delhi	54M	6,281	53.61%	11,714	95	51	36	71.20%	24.03%	3.01
17560	Atliq City	Mumbai	87M	7,763	53.07%	14,629	123	65	45	69.51%	25.12%	3.04
18560	Atliq City	Hyderabad	60M	6,068	66.07%	9,185	109	72	51	70.91%	24.13%	4.26
19560	Atliq City	Bangalore	81M	8,965	65.53%	13,680	99	65	45	69.00%	26.46%	4.28
16559	Atliq	Mumbai	117M	10,629	65.85%	16,141	121	80	56	70.39%	24.63%	4.32
Total			1688M	7,337	57.79%	12,696	2,528	1,461	1,025	70.14%	24.84%	3.62

RevPAR - Revenue per available room | DSRN - Daily sellable room nights | ADR - Average Daily Rate | DBRN - Daily Booked Room Nights | DURN - Daily Utilized Room Nights

Filters

Properties

All

City

All

Status

All

Platform

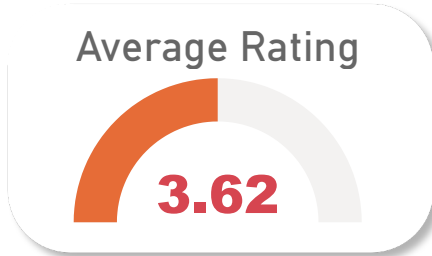
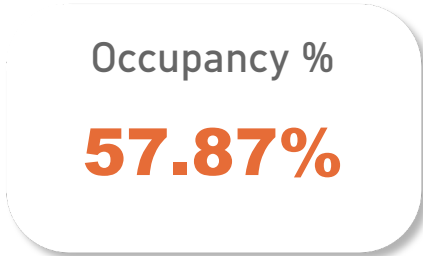
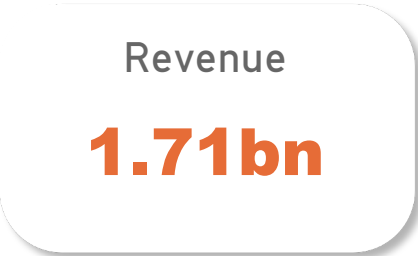
All

Month

All

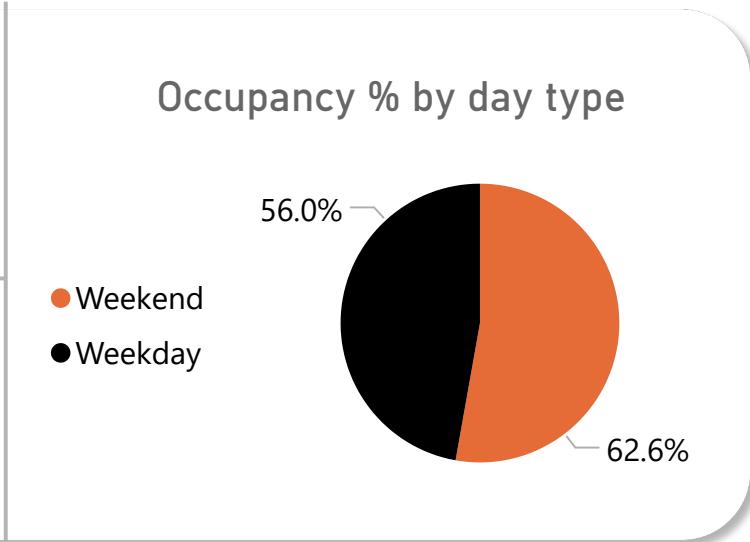
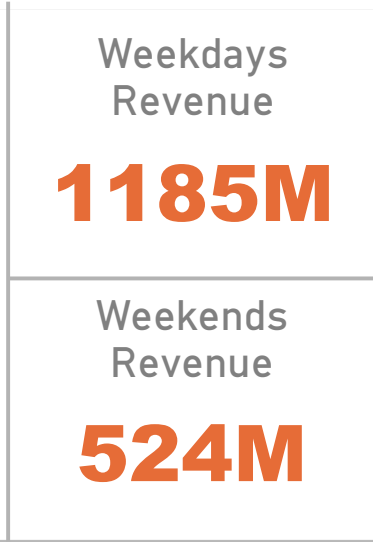
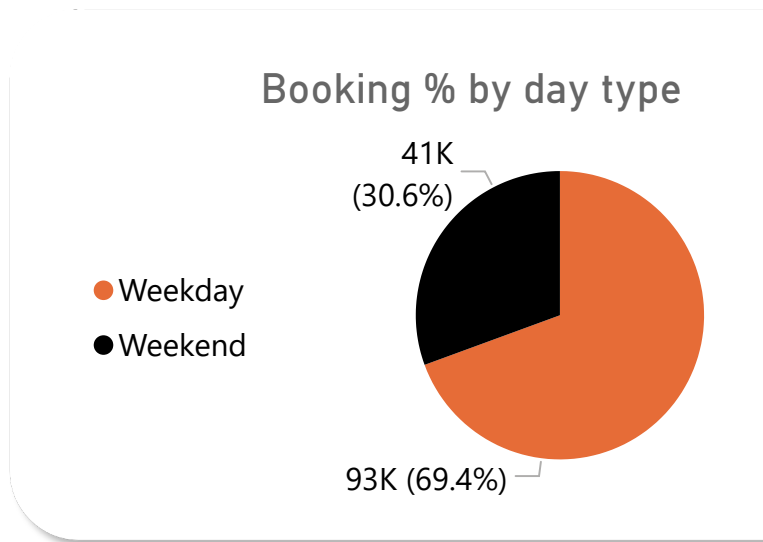
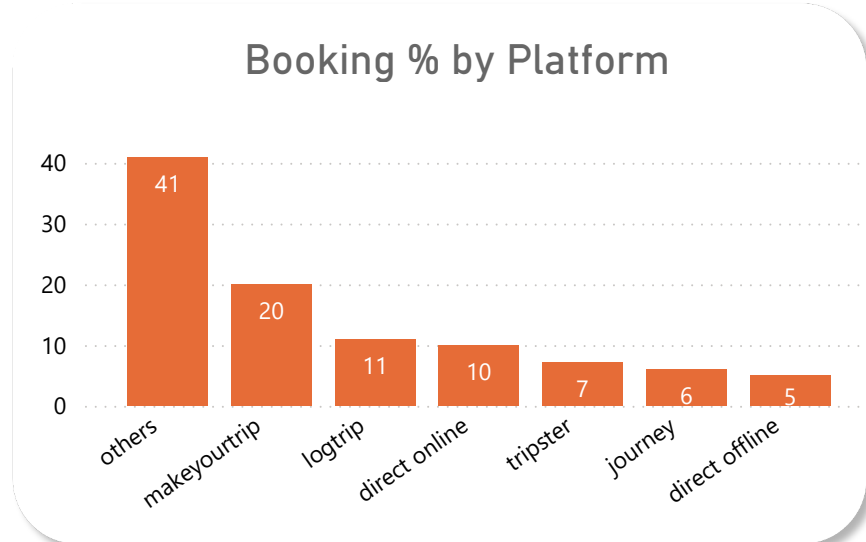
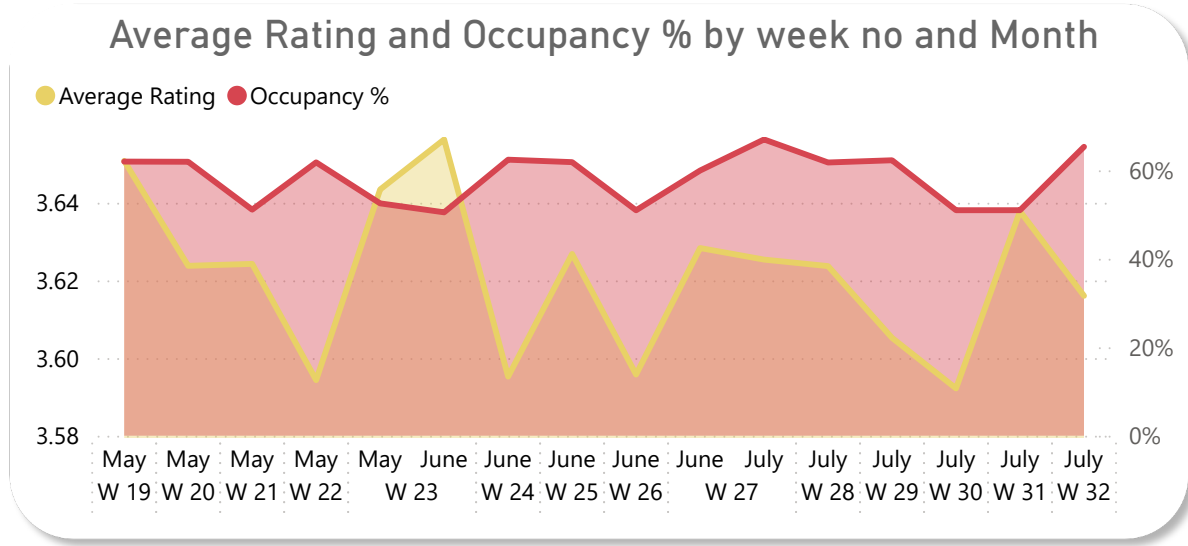
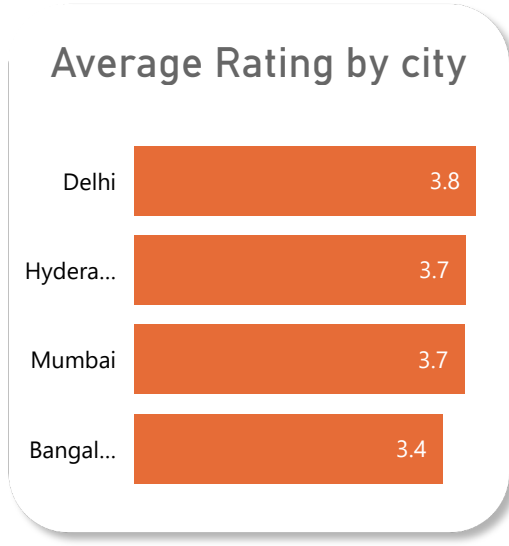
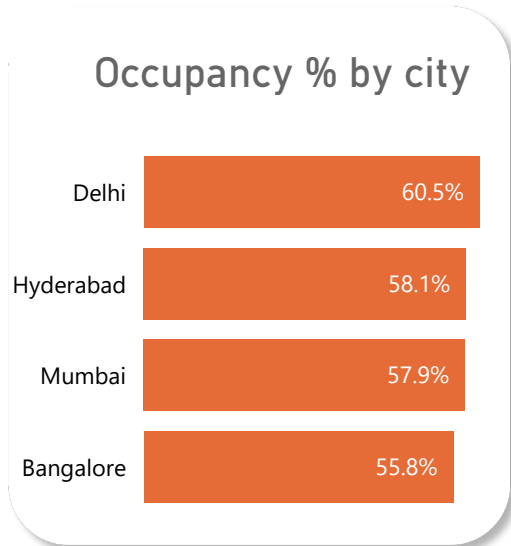
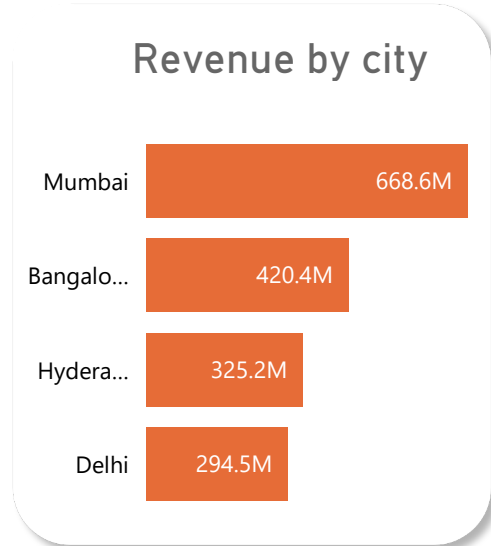
Week

All





AtliQ Hospitality Dashboard



Filters

Properties

All

City

All

Status

All

Platform

All

Month

All

Week

All

Revenue

1.71bn

Occupancy %

57.87%

Cancellation %

24.83%

Realisation %

70.15%

ADR

12.70K

RevPAR

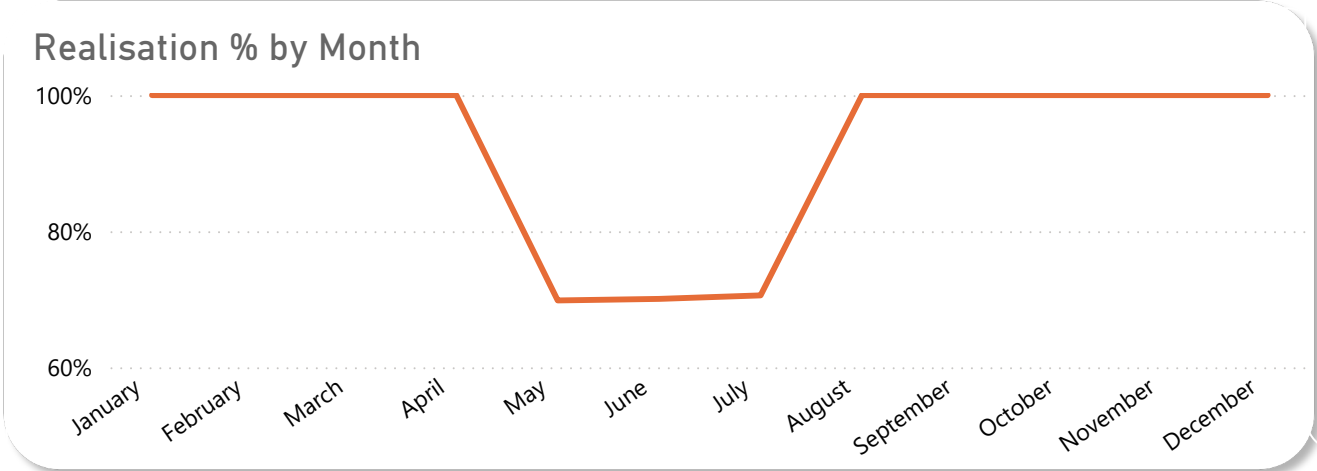
7.35K

No Show Rate %

5.02%

Total Bookings

134.59K



AtliQ Hospitality Dashboard

