

Cucumber Report

Sep 9, 2024, 12:16:18 PM

Start : Sep 09, 12:13:04.901 PM

End : Sep 09, 12:16:15.783 PM

Duration : 3 m 10.882 s

Features

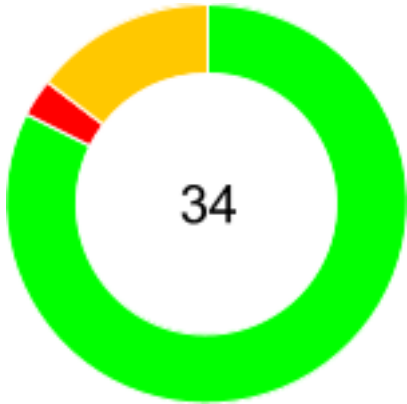
Scenarios

Steps

PASSED - 0
FAILED - 1
SKIPPED - 0

PASSED - 7
FAILED - 1
SKIPPED - 0

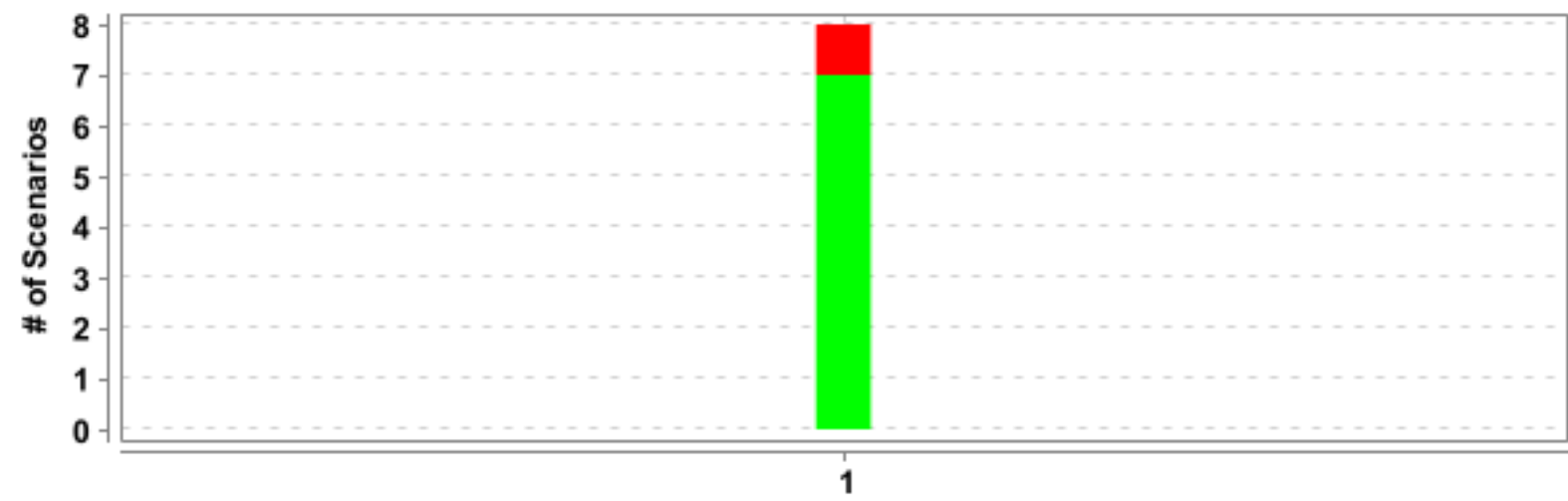
PASSED - 28
FAILED - 1
SKIPPED - 5



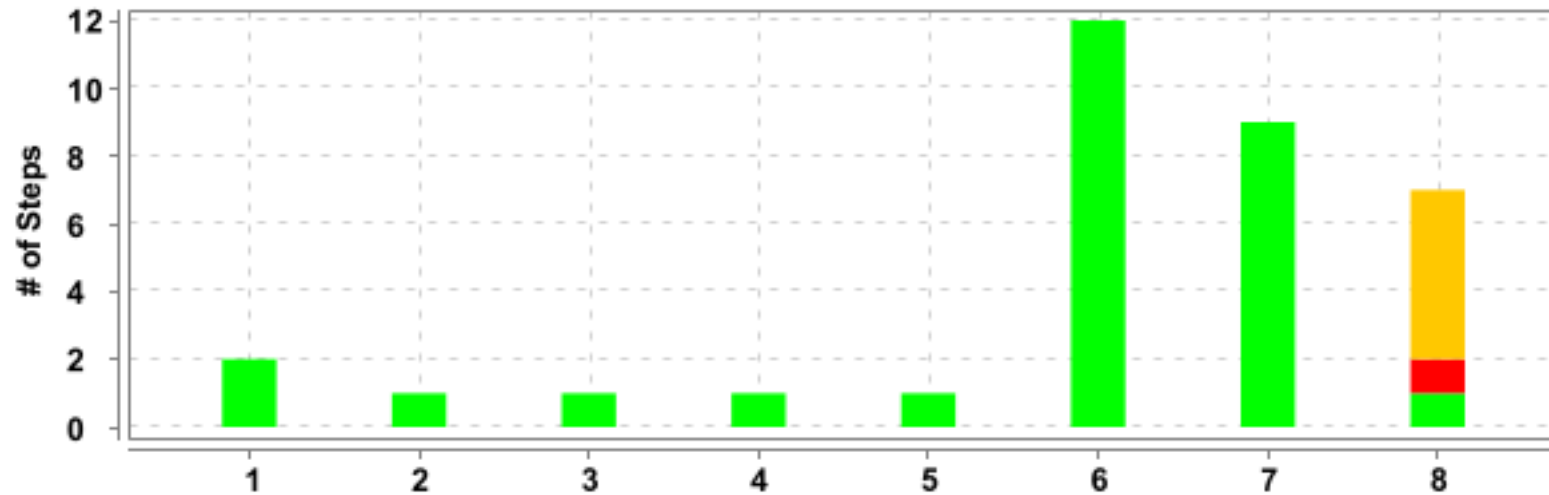
Feature		Scenario				Step			
Name	Duration	T	P	F	S	T	P	F	S
<u>System Users - Bank Onboarding Regression</u>	3 m 10.882 s	8	7	1	0	34	28	1	5

#	Feature Name	Scenario Name
1	<u>System Users - Bank Onboarding Regression</u>	<u>System Maker can enter mandatory fields and click Next step in "Channel Config" of Bank Onboarding</u>

TAG	Scenario				Feature			
Name	T	P	F	S	T	P	F	S
@run	8	7	1	0	1	0	1	0


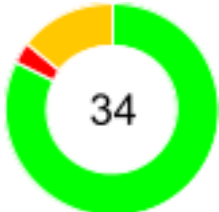


#	Feature Name	T	P	F	S	Duration
1	<u>System Users - Bank Onboarding Regression</u>	8	7	1	0	3 m 10.882 s

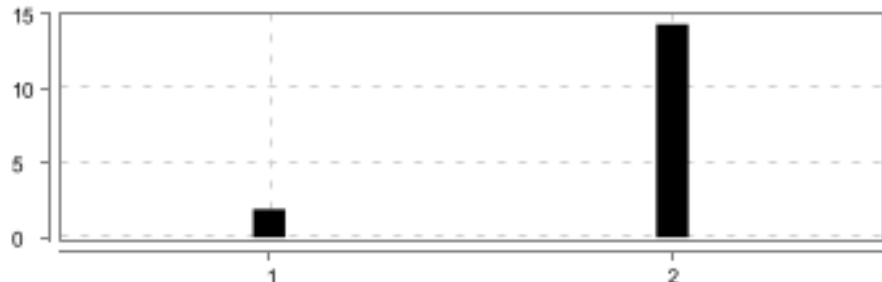



#	Feature Name	Scenario Name	T	P	F	S	Duration
1	<u>System Users - Bank Onboarding Regression</u>	<u>SystemMaker Login</u>	2	2	0	0	22.582 s
2		<u>System Maker sees Onboarding in Sidemenu</u>	1	1	0	0	4.101 s
3		<u>System Maker sees side menu items in Onboarding</u>	1	1	0	0	2.271 s
4		<u>SystemMaker clicks the bank module</u>	1	1	0	0	0.237 s
5		<u>SystemMaker clicks the Create Button</u>	1	1	0	0	0.513 s
6		<u>System Maker can enter mandatory fields in "General Info" of Bank Onboarding</u>	12	12	0	0	1 m 27.134 s
7		<u>System Maker can enter mandatory fields and click Next step in "Communication Info" of Bank Onboarding</u>	9	9	0	0	51.778 s
8		<u>System Maker can enter mandatory fields and click Next step in "Channel Config" of Bank Onboarding</u>	7	1	1	5	19.395 s

System Users - Bank Onboarding Regression

FAILED	DURATION - 3 m 10.882 s	Scenarios		Steps	
/ 12:13:04.901 PM // 12:16:15.783 PM /		Total - 8		Total - 34	
		Pass - 7		Pass - 28	
		Fail - 1		Fail - 1	
		Skip - 0		Skip - 5	

SystemMaker Login

PASSED	DURATION - 22.582 s		Steps	
/ 12:13:04.907 PM // 12:13:27.489 PM /			Total - 2	
System Users - Bank Onboarding Regression			Pass - 2	
@run			Fail - 0	
			Skip - 0	

#	Step / Hook Details	Status	Duration	
1	Given I visit the System Maker Login using sheetname "Credentials" and rownumber 1	PASSED	1.895 s	
	UserName			Password
	REG.sysmaker			Nishok@1234
2	And I enter the credentials and click a login button	PASSED	14.324 s	

System Maker sees Onboarding in Sidemenu

<div>PASSED</div>	<div>DURATION - 4.101 s</div>		Steps	
<div>/ 12:13:28.063 PM // 12:13:32.164 PM /</div>			Total - 1	
<div>System Users - Bank Onboarding Regression</div>			Pass - 1	
<div>@run</div>			Fail - 0	
			Skip - 0	

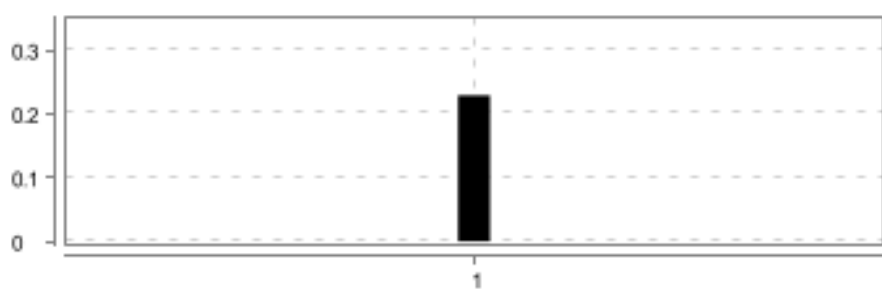

#	Step / Hook Details	Status	Duration
1	When System Maker - Onboarding should be displayed in the side menu	PASSED	4.090 s

System Maker sees side menu items in Onboarding

PASSED	DURATION - 2.271 s		Steps Total - 1 Pass - 1 Fail - 0 Skip - 0	
/ 12:13:32.542 PM // 12:13:34.813 PM /				
System Users - Bank Onboarding Regression				
@run				

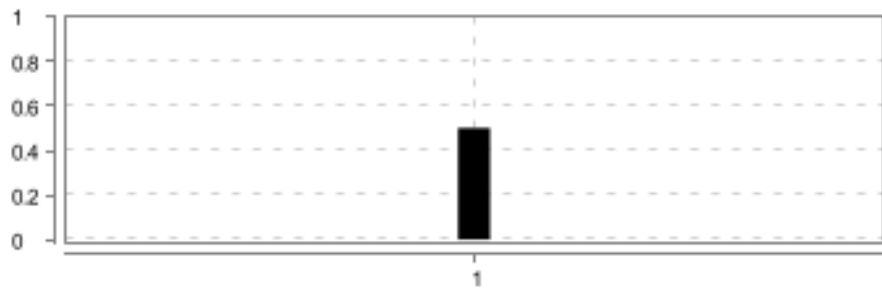

#	Step / Hook Details	Status	Duration
1	Then the System Maker should see Bank, Aggregators, ISO,SUB ISO, Groupmerchant, Merchant, and Terminal in the side menu of Onboarding	PASSED	2.268 s

SystemMaker clicks the bank module

PASSED	DURATION - 0.237 s		Steps Total - 1 Pass - 1 Fail - 0 Skip - 0	
/ 12:13:35.012 PM // 12:13:35.249 PM /				
System Users - Bank Onboarding Regression				
@run				

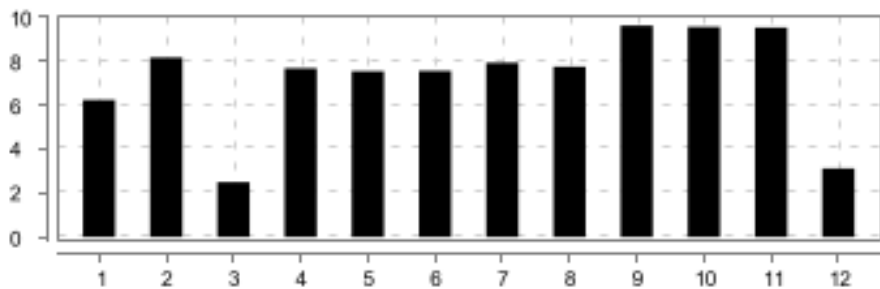

#	Step / Hook Details	Status	Duration
1	When the SystemMaker clicks the bank module	PASSED	0.229 s

SystemMaker clicks the Create Button

PASSED		DURATION - 0.513 s			Steps Total - 1 Pass - 1 Fail - 0 Skip - 0	
/ 12:13:35.717 PM // 12:13:36.230 PM /						
System Users - Bank Onboarding Regression						
@run						

#	Step / Hook Details	Status	Duration
1	When the SystemMaker clicks the Create Button	PASSED	0.501 s

System Maker can enter mandatory fields in "General Info" of Bank Onboarding

<div>PASSED</div>	<div>DURATION - 1 m 27.134 s</div>	<div><table><thead><tr><th>Step</th><th>Pass</th><th>Fail</th><th>Skip</th></tr></thead><tbody><tr><td>1</td><td>1</td><td>0</td><td>0</td></tr><tr><td>2</td><td>1</td><td>0</td><td>0</td></tr><tr><td>3</td><td>1</td><td>0</td><td>0</td></tr><tr><td>4</td><td>1</td><td>0</td><td>0</td></tr><tr><td>5</td><td>1</td><td>0</td><td>0</td></tr><tr><td>6</td><td>1</td><td>0</td><td>0</td></tr><tr><td>7</td><td>1</td><td>0</td><td>0</td></tr><tr><td>8</td><td>1</td><td>0</td><td>0</td></tr><tr><td>9</td><td>1</td><td>0</td><td>0</td></tr><tr><td>10</td><td>1</td><td>0</td><td>0</td></tr><tr><td>11</td><td>1</td><td>0</td><td>0</td></tr><tr><td>12</td><td>1</td><td>0</td><td>0</td></tr></tbody></table></div>	Step	Pass	Fail	Skip	1	1	0	0	2	1	0	0	3	1	0	0	4	1	0	0	5	1	0	0	6	1	0	0	7	1	0	0	8	1	0	0	9	1	0	0	10	1	0	0	11	1	0	0	12	1	0	0	<div><div>Steps</div><div>Total - 12</div><div>Pass - 12</div><div>Fail - 0</div><div>Skip - 0</div></div> <div><div>12</div></div>
Step	Pass		Fail	Skip																																																			
1	1		0	0																																																			
2	1		0	0																																																			
3	1	0	0																																																				
4	1	0	0																																																				
5	1	0	0																																																				
6	1	0	0																																																				
7	1	0	0																																																				
8	1	0	0																																																				
9	1	0	0																																																				
10	1	0	0																																																				
11	1	0	0																																																				
12	1	0	0																																																				
/ 12:13:36.666 PM // 12:15:03.800 PM /																																																							
System Users - Bank Onboarding Regression																																																							
@run																																																							

#	Step / Hook Details	Status	Duration
1	Then the "Bank Name" field should prompt to enter valid inputs using sheetname "Bank Regression" and rownumber 0 <div>Bank Name</div> <div>RegrTestBankk B</div>	PASSED	6.230 s
2	Then the "Address" field should prompt to enter valid inputs using sheetname "Bank Regression" and rownumber 0 <div>Address</div> <div>3rd Floor, Tulive Helix, 100 Feet Rd, near Phoenix Mall, Indira Gandhi Nagar, Velachery, Chennai</div>	PASSED	8.164 s
3	Then the "Pincode" dropdown should prompt to select valid inputs <div>Pincode</div> <div>600341</div>	PASSED	2.494 s
4	Then the "GST" field should prompt to enter valid inputs with GST format using sheetname "Bank Regression" and rownumber 0 <div>GST</div> <div>29GGGGG1314R9Z6</div>	PASSED	7.677 s

#	Step / Hook Details	Status	Duration
5	Then the "PAN" field should prompt to enter valid inputs with PAN format using sheetname "Bank Regression" and rownumber 0 <div>PAN ABCTY1234D</div>	PASSED	7.541 s
6	Then the "MarsId" field should prompt to enter valid inputs using sheetname "Bank Regression" and rownumber 0 <div>MarsId 6.876868222E9</div>	PASSED	7.557 s
7	Then the "Statement Frequency" dropdown should prompt to select valid inputs using sheetname "Bank Regression" and rownumber 0 <div>Statement Frequency Daily</div>	PASSED	7.923 s
8	Then the "Statement Type" dropdown should prompt to select valid inputs using sheetname "Bank Regression" and rownumber 0 <div>Statement Type Pdf</div>	PASSED	7.737 s
9	Then the "Domain" field should prompt to enter the valid domain name using sheetname "Bank Regression" and rownumber 0 <div>Domain credopay.com</div>	PASSED	9.607 s
10	Then the "Domain" field should prompt to enter the valid domain name using sheetname "Bank Regression" and rownumber 1 <div>Domain kriyatec.com</div>	PASSED	9.547 s
11	Then the "Domain" field should prompt to enter the valid domain name using sheetname "Bank Regression" and rownumber 2 <div>Domain gmail.com</div>	PASSED	9.517 s
12	Then the "NextStep" button should be prompted to click on General Info	PASSED	3.118 s

System Maker can enter mandatory fields and click Next step in "Communication Info" of Bank Onboarding

PASSED	DURATION - 51.778 s		Steps Total - 9 Pass - 9 Fail - 0 Skip - 0	
/ 12:15:04.129 PM // 12:15:55.907 PM /				
System Users - Bank Onboarding Regression				
@run				

#	Step / Hook Details	Status	Duration
1	When I visit the Communication Info	PASSED	2.192 s
2	Then the "Add" button should be prompted to click	PASSED	4.207 s
3	Then the "Name" field should prompt to enter valid inputs using sheetname "Bank Regression" and rownumber 0	PASSED	9.505 s
	<div>Communication Name</div> <div>Nishok</div>		
4	Then the "Position" field should prompt to enter valid inputs using sheetname "Bank Regression" and rownumber 0	PASSED	9.397 s
	<div>Communication Position</div> <div>Test</div>		
5	Then the "Mobile Number" field should prompt to enter valid inputs using sheetname "Bank Regression" and rownumber 0	PASSED	9.562 s
	<div>Communication MobileNumber</div> <div>8.951867221E9</div>		
6	Then the "Email ID" field should prompt to enter valid inputs using sheetname "Bank Regression" and rownumber 0	PASSED	7.578 s
	<div>Communication EmailID</div> <div>kkrr11@gmail.com</div>		
7	Then the "AD User" field should prompt to select Yes or No based on the given input using sheetname "Bank Regression" and rownumber 0	PASSED	7.724 s
	<div>AD USER</div> <div>No</div>		
8	Then the "Save" button should be prompted to click on Communication Info	PASSED	0.195 s
9	Then The "NextStep" button should prompt a click on Communication Info	PASSED	1.397 s
	Scenario running on environment:		

System Maker can enter mandatory fields and click Next step in "Channel Config" of Bank Onboarding

FAILED	DURATION - 19.395 s	<table border="1"> <caption>Test Results Summary</caption> <thead> <tr> <th>Step</th> <th>Pass</th> <th>Fail</th> <th>Skip</th> </tr> </thead> <tbody> <tr> <td>1</td> <td>3</td> <td>0</td> <td>0</td> </tr> <tr> <td>2</td> <td>0</td> <td>16</td> <td>0</td> </tr> </tbody> </table>	Step	Pass	Fail	Skip	1	3	0	0	2	0	16	0	Steps Total - 7 Pass - 1 Fail - 1 Skip - 5	
Step	Pass		Fail	Skip												
1	3		0	0												
2	0		16	0												
/ 12:15:56.388 PM // 12:16:15.783 PM /																
System Users - Bank Onboarding Regression																
@run																

#	Step / Hook Details	Status	Duration								
1	When I visit the Channel Config	PASSED	3.302 s								
2	<div>Then the Channel Bank Onboarding should prompt users to enter valid inputs using the sheet name "Channel"</div> <table><tr><td>Channel-1</td><td>Transaction Set-1</td></tr><tr><td>UPI</td><td>Sales</td></tr><tr><td>Channel-2</td><td>Transaction Set-2</td></tr><tr><td>AEPS</td><td>Withdrawal</td></tr></table> <div>org.openqa.selenium.StaleElementReferenceException: stale element reference: stale element not found in the current frame (Session info: chrome=128.0.6613.115) For documentation on this error, please visit: https://www.selenium.dev/documentation/webdriver/troubleshooting/errors#stale-element-reference-exception Build info: version: '4.20.0', revision: '866c76ca80' System info: os.name: 'Windows 11', os.arch: 'amd64', os.version: '10.0', java.version: '17.0.11' Driver info: org.openqa.selenium.chrome.ChromeDriver Command: [97d79bc95cff5a0a5483486cd090652f, clickElement {id=f.8769FDC2F7365337D87334FEC9605EF4.d.A21D357777ABA29B9F6F999AC6E4941E.e.11370}] Capabilities {acceptInsecureCerts: false, browserName: chrome, browserVersion: 128.0.6613.115, chrome: {chromedriverVersion: 128.0.6613.119 (6e439cfca4d..., userDataDir: C:\WINDOWS\TEMP\scoped_dir2..., fedcm:accounts: true, goog:chromeOptions: {debuggerAddress: localhost:60486}, networkConnectionEnabled: false, pageLoadStrategy: normal, platformName: windows, proxy: Proxy(), se:cdp: ws://localhost:60486/devtoo..., se:cdpVersion: 128.0.6613.115, setWindowRect: true, strictFileInteractability: false, timeouts: {implicit: 0, pageLoad: 300000, script: 30000}, unhandledPromptBehavior: dismiss and notify, webauthn:extension:credBlob: true, webauthn:extension:largeBlob: true, webauthn:extension:minPinLength: true, webauthn:extension:prf: true, webauthn:virtualAuthenticators: true} Element: [[ChromeDriver: chrome on windows (97d79bc95cff5a0a5483486cd090652f)] -> xpath: //mat-option//span[contains(translate(text(), 'ABCDEFGHIJKLMNOPQRSTUVWXYZ', 'abcdefghijklmnopqrstuvwxyz'), 'withdrawal')]] Session ID: 97d79bc95cff5a0a5483486cd090652f</div> <div>at java.base/jdk.internal.reflect.NativeConstructorAccessorImpl.newInstance0(Native Method)</div> <div>at java.base/jdk.internal.reflect.NativeConstructorAccessorImpl.newInstance(NativeConstructorAccessorImpl.java:77)</div> <div>at java.base/jdk.internal.reflect.DelegatingConstructorAccessorImpl.newInstance(DelegatingConstructorAccessorImpl.java:45)</div> <div>at java.base/java.lang.reflect.Constructor.newInstanceWithCaller(Constructor.java:499)</div> <div>at java.base/java.lang.reflect.Constructor.newInstance(Constructor.java:480)</div> <div>at org.openqa.selenium.remote.ErrorCodec.decode(ErrorCodec.java:167)</div> <div>at org.openqa.selenium.remote.codec.w3c.W3CHttpResponseCodec.decode(W3CHttpResponseCodec.java:138)</div> <div>at org.openqa.selenium.remote.codec.w3c.W3CHttpResponseCodec.decode(W3CHttpResponseCodec.java:50)</div> <div>at org.openqa.selenium.remote.HttpCommandExecutor.execute(HttpCommandExecutor.java:190)</div> <div>at org.openqa.selenium.remote.service.DriverCommandExecutor.invokeExecute(DriverCommandExecutor.java:216)</div>	Channel-1	Transaction Set-1	UPI	Sales	Channel-2	Transaction Set-2	AEPS	Withdrawal	FAILED	16.075 s
Channel-1	Transaction Set-1										
UPI	Sales										
Channel-2	Transaction Set-2										
AEPS	Withdrawal										

#	Step / Hook Details	Status	Duration
	at org.openqa.selenium.remote.service.DriverCommandExecutor.execute(DriverCommandExecutor.java:174) at org.openqa.selenium.remote.RemoteWebDriver.execute(RemoteWebDriver.java:518) at org.openqa.selenium.remote.RemoteWebElement.execute(RemoteWebElement.java:223) at org.openqa.selenium.remote.RemoteWebElement.click(RemoteWebElement.java:76) at org.Locators.BankLocators.selectDropdownOption(BankLocators.java:920) at org.Testcases.SystemUserRegressionTestcases.processAllData(SystemUserRegressionTestcases.java:363) at ?.the Channel Bank Onboarding should prompt users to enter valid inputs using the sheet name "Channel"(file:///C:/Users/DELL%207480/eclipse-workspace/MMSCredopay/src/test/resources/SystemUser-Bank.feature:76) * Not displayable characters are replaced by '?'.		
3	Then the "ONUS Routing" field should prompt to select the Bin based on the given input using the sheet name "Channel"	SKIPPED	0.009 s
4	Then the "NextStep" button should be prompted to click on channel config	SKIPPED	0.000 s
5	Then the "POS ADD BIN" field should prompt to select the Bin based on the given input	SKIPPED	0.000 s
6	Then the "MATM ADD BIN" field should prompt to select the Bin based on the given input	SKIPPED	0.000 s
7	Then the "NextStep" button should be prompted to click on ONUS Routing	SKIPPED	0.000 s