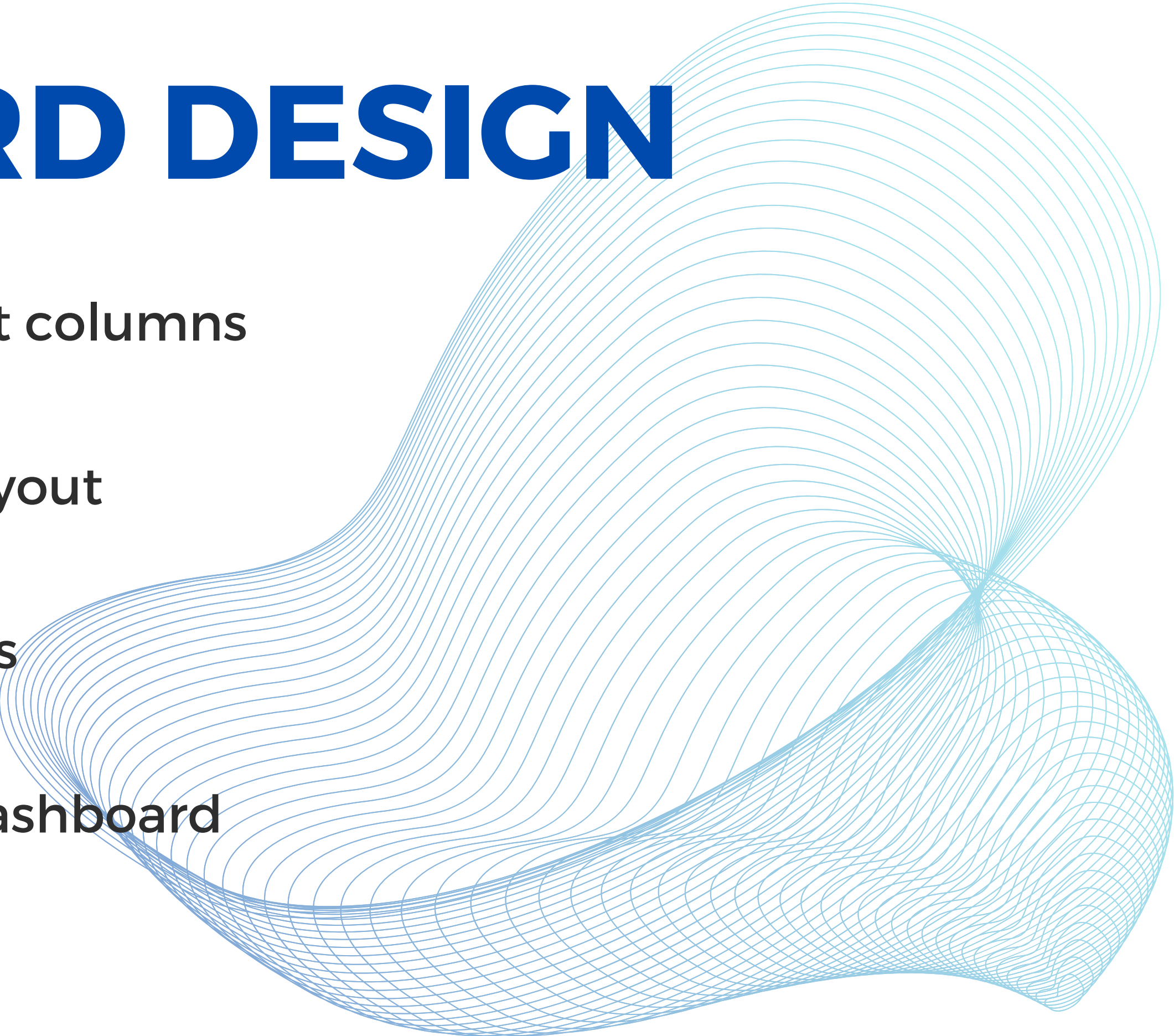




Shambhavi Jha and Nistha Sharma

DASHBOARD CREATION FOR TASK MANAGEMENT SYSTEM

DASHBOARD DESIGN

- Understanding the dataset columns
 - Creating the dashboard layout
 - Adding interactive features
 - Testing and refining the dashboard
- 
- A decorative graphic consisting of numerous thin, light blue lines that flow and curve across the right side of the slide, creating a sense of motion and depth.

Product Manager

Team	4	Tasks	100	Completed	32	In progress	30
------	---	-------	-----	-----------	----	-------------	----

Performance Analysis

Profile

ALL

Urgency

Low

Team Name

Charul

Team-Profile Ratio

Team name	Content	Data Analyst	Design	Webdev	Total
Adit	6	9	4	4	23
Charul	11	9	6	5	31
Pallav	7	9	4	6	26
Saumya	3	7	8	2	20

Team Status

Status	Percentage
Done	54.3%
In Progress	45.7%

Task / Employee

Employee	Count	Percentage
Yash	1	12.5%
Vedant	3	37.5%
Shraddha	3	37.5%
Sparsk	1	12.5%

Task / Urgency

Urgency	Count
Low	16

Task Status

Status	Percentage
Not Specified	38.0%
Done	32.0%
In Progress	30.0%

Sprint Status

Status	Count
Yes	5
No	11

Monthly Sprint (15 days)

Month	Count
Feb 2023	18,36
Apr 2023	7,24,61

Task Urgency

Urgency	No. of Tasks
High	38
Low	47
Medium	15

Story Points / Task

Tasks	Points
9	4
13	4
94	4
85	25
16	3
24	3
30	4
79	4

	Task	Employee	Status	Story Points
1	9	Shraddha	Done	4
2	13	Shraddha	Done	4
3	16	Vedant	In Progress	3
4	24	Vedant	Done	3
5	30	Vedant	Done	4
6	79	Yash	In Progress	4
7	85	Sparsk	Done	25
8	94	Shraddha	Done	4

Product Employee

Tasks

15

Completed

0

In progress

2

Overview

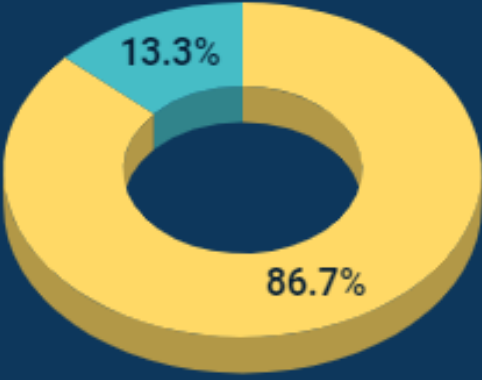
Urgency

Status

ALL

Yet to start

Task Status



Not Specified In progress

Task Urgency



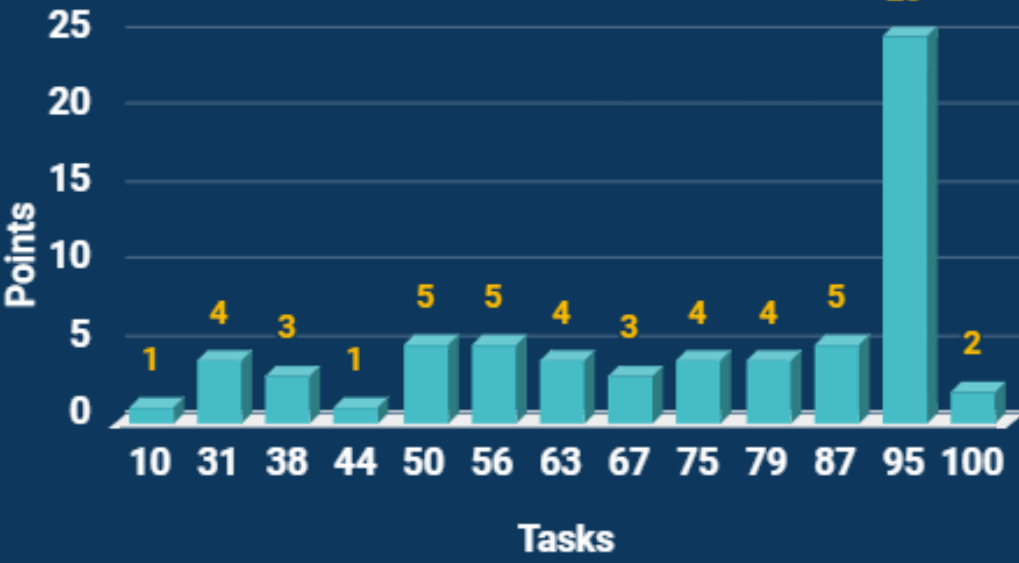
High Low Medium

Monthly Sprint (15 days)

Tasks:
#N/A
#N/A



Story Points / Task



**THANK
YOU :)**

ANY FEEDBACKS ARE WELCOMED!!

