



# COFFEE SHOP SALES

Date Range - 01/01/2023 to 30/06/2023

Month Year


Mar 2023

store\_location

All

Mar 2023

Week Num	Mon	Tue	Wed	Thu	Fri	Sat	Sun
10			1	2	3	4	5
11	6	7	8	9	10	11	12
12	13	14	15	16	17	18	19
13	20	21	22	23	24	25	26
14	27	28	29	30	31		



Total Sales

\$99K

▲ +29.8% | +22.7K vs LM



Total\_orders

21K

▲ +29.8% | +4.9K vs LM



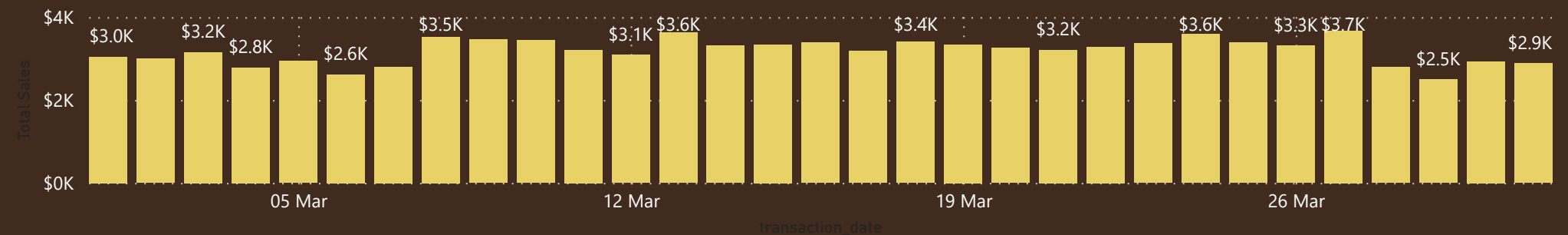
Total Quantity sold

30406

▲ +41.9% | +6.9K vs LM



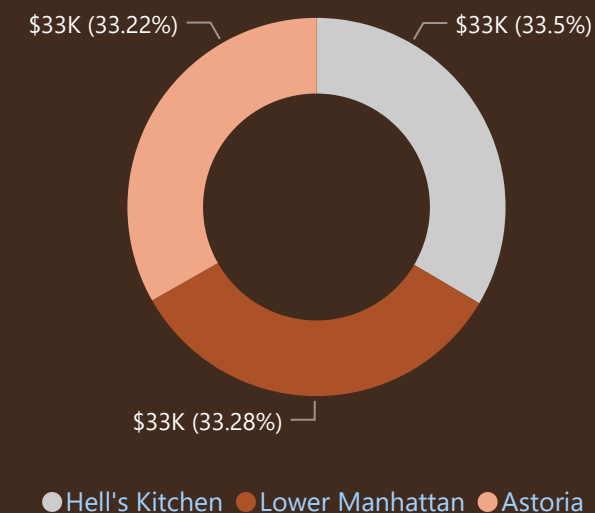
Sales trend over period



Sales by product\_category



Sales by store\_location



Total Quantity sold, Sales and orders by product\_category

