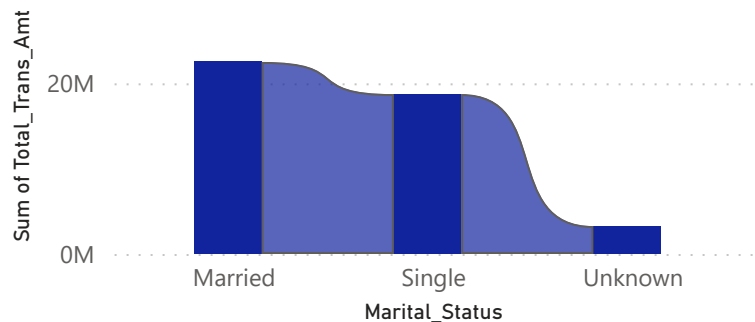


Credit Card Transaction report

Week_Start_Date

All

Trans_Amt as per Marital_Status



Revenue

55M

Interest
Earned

7.84M

Transaction
amount

45M

Transaction
count

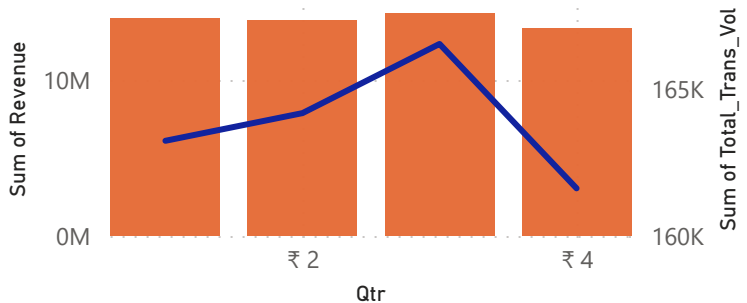
656K

F

M

Revenue by Qtr


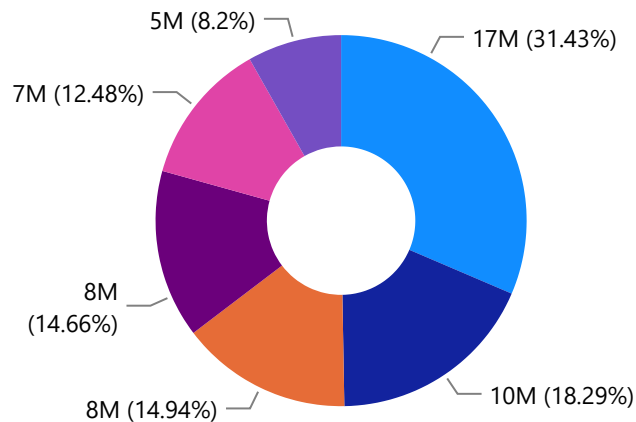
Sum of Revenue Sum of Total_Trans_Vol



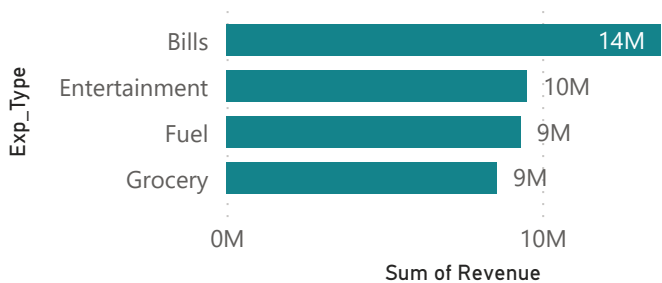
Revenue by Customer_Job

Customer job

Businessman
White-collar
Selfemployed
Govt
Blue-collar
Retirees

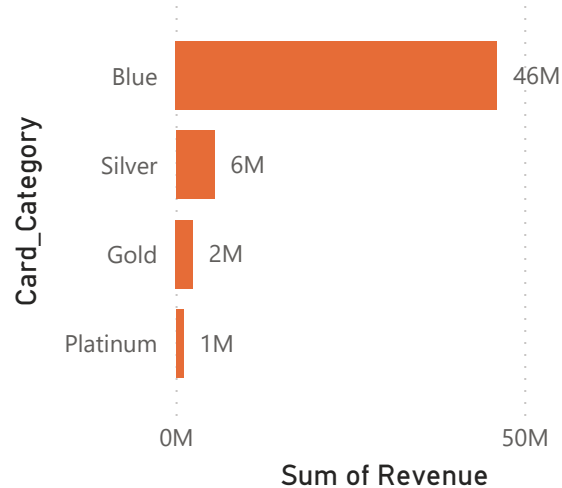


Revenue by Exp_Type



Card_Category	Sum of Revenue	Sum of Total_Trans_Amt	Sum of Interest_Earne
Silver	5586332	4586746	8,12,081.2
Platinum	1135608	953314	1,61,629.0
Gold	2454072	2024078	3,73,784.1
Blue	46139398	36957875	64,95,887.7
Total	55315410	44522013	78,43,382.2

Revenue by Card_Category



Build visuals with your data

Select or drag fields from the **Data** pane onto the report canvas.

