

Diversity & Inclusion

Gender
☐ Female
☐ Male

500

Count of Employee ID

295

Male Employee


205

Female Employee

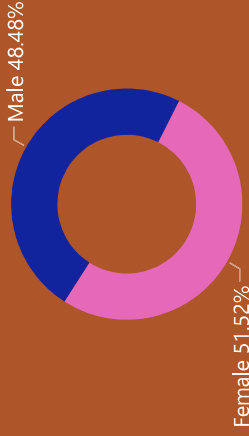
47

No of Leavers

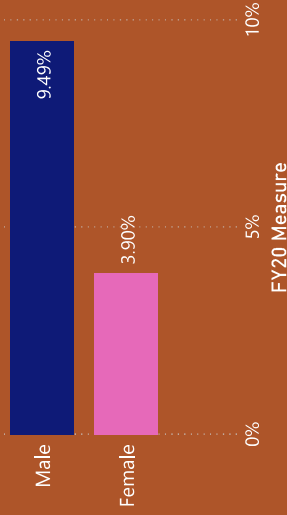
FY21 Measure by Gender



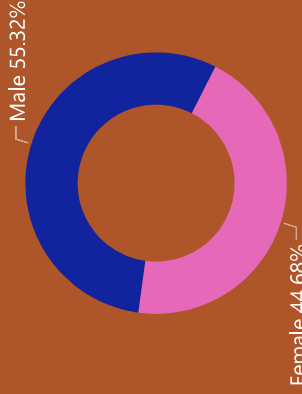
Hired in 2020



FY20 Measure by Gender



Leavered in 2020



10.20%

% Employee promoted [FY21]


1.88

Average Performance Rating Women

2.06

Average Performance Rating Men

FY20 Turnover



Ratings VS Gender

Gender
● Female
● Male

