

# HR ANALYTICS DASHBOARD

Human  
Resources

Research &  
Development

Sales

## Attrition by Gender

Male

Female

Total  
Employees

1413

Attrition

229

Attrition Rate

16.21%

Average Age

36.93

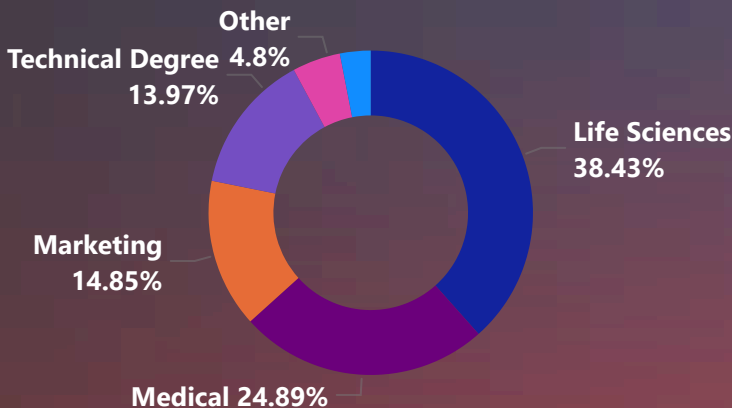
Monthly Income

6.52K

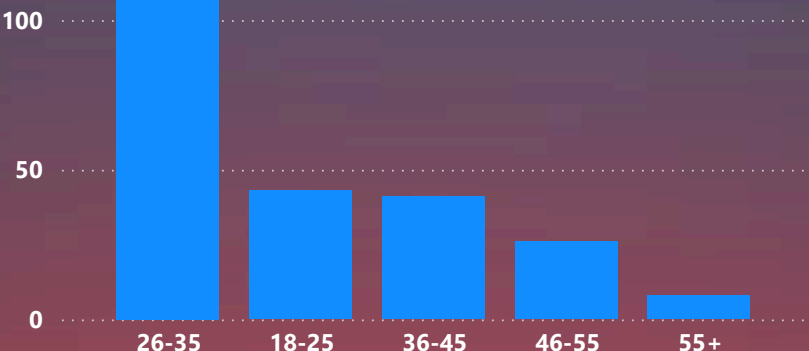
Avg Years

7.04

## Attrition by Education

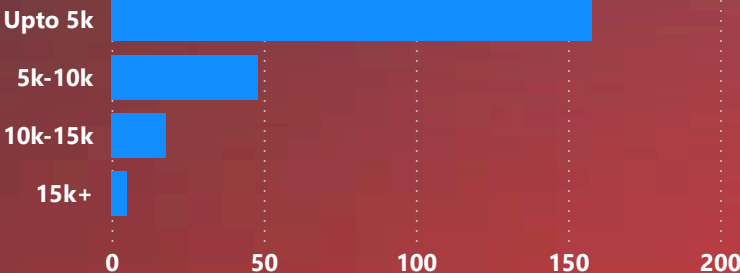


## Attrition by Age Group

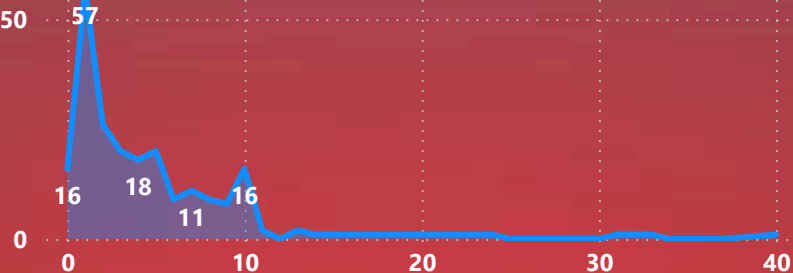


JobRole	1	2	3	4	Total
Healthcare Representative	2	2	1	4	9
Human Resources	5	2	3	2	12
Laboratory Technician	18	8	21	13	60
Manager	1	2	1	1	5
Manufacturing Director	2	2	3	2	9
Research Director	0	1	1	0	2
Research Scientist	11	10	14	9	44
Sales Executive	16	9	18	12	55
Sales Representative	7	10	9	7	33
Total	62	46	71	50	229

## Attrition by Salary Slab



## Attrition by Years at company



## Attrition by Job Role

